
Advantech Remote I/O Solutions

Complete Remote Measurement and Control Systems for Industrial Applications

- ✓ Wireless I/O Modules
- EtherNet/IP I/O Modules
- PROFINET I/O Modules
- Ethernet I/O Modules
- Robust I/O Modules
- RS-485 I/O Modules



Premier Partner

Advantech's ADAM Remote I/O Module: A Small Device for Big Applications

Advantech's ADAM Remote I/O Modules have been a consistent and reliable figure in the industrial automation field for almost 20 years. Although the core functions have remained relatively unchanged, Advantech's research & development teams have constantly been analyzing and improving the ADAM series, with applied technology more advanced than its competitors. From the early RS-485-based ADAM-4000 series to the more recent Ethernet-based ADAM-6000 I/O series, Advantech has been developing technology ahead of the curve with advanced networking technologies.

Whether dealing with large or small systems, Advantech's ADAM Remote I/O Modules can usually be found embedded somewhere as an integral keystone. These I/O modules support much larger interconnected systems with reliable functions and strong features. To celebrate the milestone of having sold one million ADAM modules, Advantech would like to take a moment to share some background on this long-standing series of industrial products.







AMC – Analytik & Messtechnik GmbH Chemnitz

 Heinrich-Lorenz-Str. 55
 Tel.: +49/371/38388-0

 09120 Chemnitz
 Fax: +49/371/38388-99

 E-Mail: info@amc-systeme.de
 Web: www.amc-systeme.de

Design

Advantech's ADAM module has had its signature sky blue color ever since it originated in 1992. Complimented with a bright green terminal, the ADAM module's appearance brings a fresh and approachable image into the traditionally gray-and-black industrial field. The initial ADAM design concept focused on its ability to be recycled, marking Advantech's efforts to be environmentally conscientious for over 20 years and in fact all of its housing and onboard terminals can be recycled and reused. Each ADAM shipping box contains more than 80% post-consumer recycled fiber to further reduce a drain on the Earth's resources.

Technology

Advantech's research & development team has always kept ahead of its customers' needs, providing distinct solutions for different needs. ADAM-4100 series for example, has been improving on its functionalities and usability over many years. The robust ADAM-4100 series is based on the design of the ADAM-4000 with reinforced isolation protection, wide operating temperature range and input power, strict environment applicability and watchdog communication.

When Advantech expected that networking would bring great change to the automation industry, we introduced the ADAM-6000 series, one of the first Ethernet-based data acquisition modules. And in the last half-decade the transfer speed of remote I/O became so demanding among users that Advantech launched the ADAM-6100 real-time Ethernet I/O solutions.

Installation

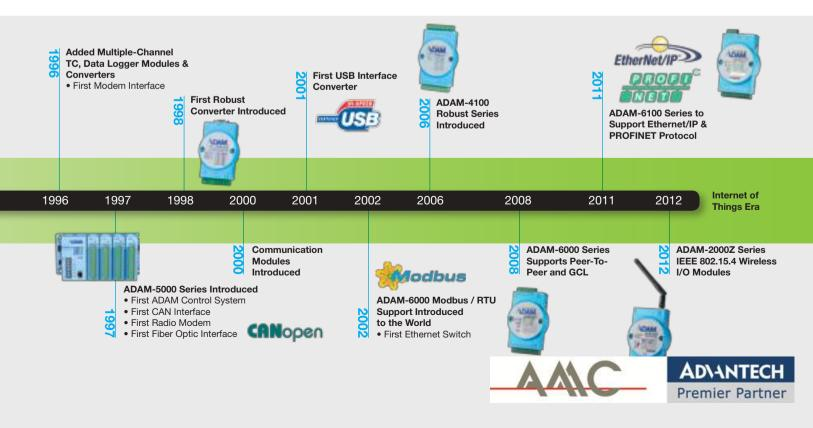
Advantech also emphasizes user friendliness, such as the convenience of installation and maintenance, as well as reliability and cost effectiveness. The modular industrial design enables ADAM modules to be easily mounted on a DIN-rail, panel or piggybacked on top of each other, depending on the customers' requirements.

Quality

Each ADAM module is strictly tested by Advantech's Production Engineers and Product Quality Controllers before it is shipped to the customer. To ensure quality unification and stability, Advantech not only dedicates on multi-dimensional approaches to test during production, but also avoids possible issues that may lead to the defects in the first place. All ADAM Remote I/O Modules must pass at least five stages of examinations and different modules have different examination jigs, which are calibrated annually. Furthermore, modules are packaged in antistatic bags, protecting against mechanical damage as well as electrostatic damage which can easily happen during shipping.

Conclusion

As you can see from the timeline below, the ADAM series has continually evolved ahead of the curve, and has always strived to meet customer demands before they are even aware they need them. This trend is not one that has stopped and Advantech customers can expect to see many new technologies and innovations applied to the ADAM series for many years to come.



A Small Device for Big Applications




Time dependent control is one of the important factors for process control systems. With realtime Ethernet I/O modules i.e. the ADAM-6100 series, customers can easily extend the control system for production automation and process control to eliminate human error and accelerate time to market.



Efficient and reliable highway management requires products like the ADAM series to ensure safer travel on the roads. Advantech's remote I/O solution is targeted at simplifying payment for customers: helping to reduce congestion when passing through toll booths, and also for automatically controlling street lighting in changing light conditions...



Water & wastewater treatment plants consist of treatment pools, mixers, pH control pools and precipitation pools: requiring different process functions and equipment. The compact ADAM series modules can receive data from the control room, send commands to process simple demands and control the quality. The ADAM series can also be used to monitor pipeline pressure, temperature, flow and leakage when



Advantech's ADAM family is one of the most compact remote I/O modules on the market. Despite being virtually hidden from view, it serves an important role as a key connection between the sensor and computer in various applications, such as: environmental monitoring & facility management building automation & energy management, factory automation, intelligent transportation systems and so on.



Machine to Machine Overview

Introduction

The Internet of Things (IoT) is a new design paradigm, rapidly gaining wide global attention from academia, industry, and government. The fundamental concept is to emphasize ubiquitous computing among global networked machines and physical objects, denoted as things, such as sensors, actuators, machine-to-machine (M2M) devices, wireless sensor network (WSN) devices etc..

Machine To Machine (M2M) Technology

Machine To Machine (M2M) technology is now sufficiently mature that large numbers of companies are confident enough in its potential to launch their own projects that include innovation in services and products. The use of M2M technology is particularly well-suited to interaction with a large number of remote, and possibly mobile, devices, usually acting as the interface with an end-user.



Wireless Sensor Networks

The IoT is composed of four layers, an application layer, service layer, network layer and device layer. The application layer is the real application system, the service layer is now defined as cloud computing and the network layer is the wired/ wireless network infrastructure. The device layer connects everything to the internet and is the key infrastructure of the IoT. One of the most important technologies is the Wireless Sensor Network, which is the wireless I/O and sensor solution/ interface to collect and transmit analog/digital signals to the internet. the wireless technology is based on IEEE 802.15.4 with many protocols, such as ZigBee, 6LoWPAN, WirelessHART. With different types of I/Os and sensors, signals can be measured in every situation. For example, bridges can be measured through strain gauges, and buildings can be measured for energy usage. WSN is the next generation of wireless data acquisition solution.

Application Layer



Vertrieb durch

Heinrich-Lorenz-Str. 55

<u>09120 Chemnitz</u> E-Mail: info@amc-syste

AMC – Analytik & Messtechnik GmbH Chemnitz

Tel.: +49/371/38388-0

Fax: +49/371/38388-99 Web: www.amc-systeme.de

Premier Partner

Service Layer Network Layer Device Layer

 Heinrich-Lorenz-Str. 55
 Tel.: +49/371/38388-0

 09120 Chemnitz
 Fax: +49/371/38388-99

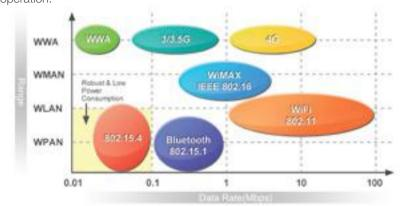
 E-Mail: info@amc-systeme.de
 Web: www.amc-systeme.de

IEEE 802.15.4

IEEE 802.15.4 is defined and maintained by the IEEE organization. The standard intends to offer fundamental lower network layers of low-rate wireless personal area networks (WPANs) which focuses on low-data rate, low-power consumption ubiquitous wireless communication between devices. IEEE 802.15.4 conforming devices may use one of three possible unlicensed frequency bands for operation:

- 868.0-868.6 MHz: Europe, allows one communication channel.
- 902-928 MHz: North America, up to ten channels, extended to thirty.
- 2400-2483.5 MHz: worldwide use, up to sixteen channels.

IEEE 802.15.4 defines the Wireless Medium Access Control (MAC) and Physical Layer (PHY) for WPANs only, upper layer stacks can be implemented by users for variety of applications. One example of the known protocols is ZigBee.



Network Topologies

Wireless Sensor Networks (WSN) can be built using a few or a lot of "nodes". Each node can be connected to one or several sensors; the network topology is composed of three typical components, PAN Coordinator/Gateway, Router and End Device (or called End Node), which can be built to Star, Tree and Mesh network topologies.

Three components of a wireless sensor network

PAN Coordinator/Gateway

A coordinator is the data collection center and also exists as a gateway to transfer and translate wireless data to other interfaces.

Router

A router enhances the wireless signal and a wireless router is used to select the optimal path for wireless communication between the coordinator and the end nodes.

End Node/Device

An end node is a wireless remote I/O for data acquisition. Data is acquired from sensors or devices which are then transmitted through it. The end node communicates with the coordinator directly or via a router to a coordinator.



Comparison of Topologies

Topology	Star	Tree	Mesh
Power Consumption	Low	Medium	High
Installation Fee	Low	Medium	High
Network Coverage	Small	Large	Large
Network Capability	Small	Large	Large
Reliability	Low	Low	High





 Heinrich-Lorenz-Str. 55
 Tel.: +49/371/38388-0

 09120 Chemnitz
 Fax: +49/371/38388-99

 E-Mail: info@amc-systeme.de
 Web: www.amc-systeme.de

ADAM-2000 Series



Advantech provides ADAM-2000 series industrial grade Wireless Sensor Network I/O solutions for low-power consumption, cost-efficient and reliable networking for remote monitoring applications. It utilizes IEEE 802.15.4 wireless technology and supports star, tree and mesh topologies. Once the modules are configured, the ADAM-2000 series will automatically construct the most suitable network topology for your control system without further configuration. The ADAM-2000 series contains several models, including coordinator (gateway), router, analog input, digital input, relay output and sensor modules. To perform as a Wireless Sensor Network, a gateway ADAM-2520Z is essential for collecting data from end nodes. With the Modbus RTU protocol, the ADAM-2000 series can be easily integrated into any SCADA or Modbus RTU compliant system.



AMC - Analytik & Messtechnik GmbH Chemnitz

 Heinrich-Lorenz-Str. 55
 Tel.: +49/371/38388-0

 09120 Chemnitz
 Fax: +49/371/38388-99

 E-Mail: info@amc-systeme.de
 Web: www.amc-systeme.de

Features

Advantech's ADAM-2000 Series are wireless I/O devices designed for industrial systems and applications.



Global Deployable ISM 2.4GHz IEEE 802.15.4 Standard

The standard has the following benefits.

- With the global deployable ISM 2.4 GHz RF band, the ADAM-2000 series can be installed worldwide.
- Compared to a wired solution, wireless technology makes the network easily extendible and can be installed in almost any location, especially in distributed construction applications.
- Enhances transmission power and high gain antennas can expand network coverage.
- Enlarges highly effective network structure to reduce development costs and maintainable complexity in harsh applications.
- Provides self-forming and self-healing ability to cope with communication failures or node failures conditions.
- Low data rates and low duty cycles make it possible to act as standalone devices with batteries for a long term operation without maintenance.



Industrial Communication and I/O Interfaces

An open messaging structure ensures that Modbus RTU is the most popular industrial automation protocol in the world. A complete industrial solution may require both wired and wireless systems to fully cover the control field. The support of Modbus RTU makes the ADAM-2000 series easy to be integrated into industrial systems and is also compliant with ADAM-4000 and ADAM-6000 wired solutions. Through Modbus, all the wired and wireless data can be controlled in the same program.



Low Power Consumption Design

The ADAM-2000 series is designed for applications that require long-time operation without maintenance. Therefore power consumption is taken into consideration during its design. The ADAM-2000 series not only follows the IEEE-802.15.4 standard for low-power consumption wireless communication, but also optimizes the peripheral hardware and firmware design to achieve uA-level power consumption. This allows ADAM-2000 input/output and sensor modules to be powered by 2x AA Alkaline batteries.





SCADA Software Support

Advantech and Industrial SCADA Software Support

The ADAM-2000 series can be configured through the Adam/Apax .NET Utility. Only a few steps are required, and wireless networks can be built up quickly. Due to the Modbus protocol design, the ADAM-2000 series can support any third-party SCADA software and HMI, including Advantech SCADA software, WebAccess.



Ensured Data Design

ADAM-2051Z

The ADAM-2000 family has an acking mechanism feature to ensure data communicating processes can be successfully transferred between the coordinator and end device before device entering sleep mode.







AMC – Analytik & Messtechnik GmbH Chemnitz

 Heinrich-Lorenz-Str. 55
 Tel.: +49/371/38388-0

 09120 Chemnitz
 Fax: +49/371/38388-99

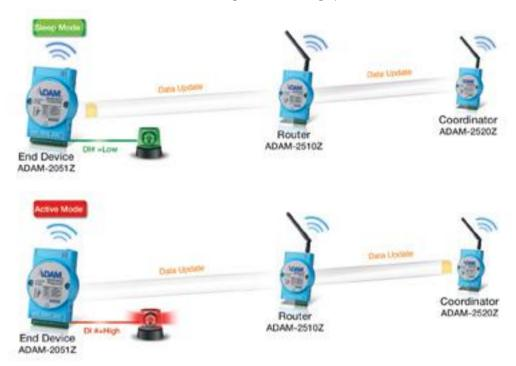
 E-Mail: info@amc-systeme.de
 Web: www.amc-systeme.de

Features



Event Triggering

ADAM-2000 digital input modules are empowered with an Event Triggering function. When receiving a DI status change, ADAM-2000 digital input modules will wake up immediately from sleep mode and send I/O data to a coordinator. This avoids the missing of events during operation.



Firmed



Over The Air (OTA) Firmware Update

The ADAM-2000 modules with strengthened firmware maintenance technique, which integrates a stable backup buffer and secure mechanism allowing wireless module firmware updates during operation.



Site Survey Monitoring

ADAM-2000 modules include useful site survey tools in the Adam/Apax .Net Utility to help users setup networks and perform remote maintenance tasks to and network error processes. The topology monitoring of an ADAM-2000 network adopts an easy place and drag action allowing users to choose the working field image for monitoring backgrounds, and lists the relations among ADAM-2000 modules then illustrated in a single page. Through site survey monitoring tools, users can comprehensively know each device's location, current status, and information in the customized background.



Backup Buffer



 Heinrich-Lorenz-Str. 55
 Tel.: +49/371/38388-0

 09120 Chemnitz
 Fax: +49/371/38388-99

 E-Mail: info@amc-systeme.de
 Web: www.amc-systeme.de

Wireless Solution for Cold Chain Logistics Monitoring System

System Description

Delivering fresh food and drink needs to be controlled in real time so the ideal solution is to use an in-vehicle system with sensors to closely monitor the status of the goods and trucks. Advantech's wireless solution combines the TREK and ADAM-2000 series to satisfy both fleet control and refrigerated container monitoring requirements. Through the built-in temperature sensor, the ADAM-2031Z can measure the refrigerators' temperature and send the data to the control center in real time. According to the data received from the ADAM modules, WebAccess can help logistics companies easily build a cloud service.





ADAM-2031Z WSN Temperature & Humidity Sensor Node

Project Implementation

Product	Description
TREK-753	7" Mobile Data Terminal with Touch screen for fleet management
WebAccess	HMI/SCADA Software
ADAM-2520Z	Wireless Sensor Network Modbus RTU Gateway
ADAM-2031Z	Wireless Sensor Network Temperature & Humidity Sensor Node

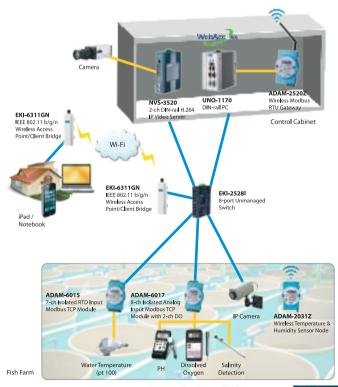
Enhancing Fish Aquaculture Farm Management with a Wireless Remote Control Solution

System Description

With an increase in world-wide interests, fish aquaculture has evolved into a huge business. In order to ensure high quality production, the aquaculture manager not only has to understand the situations of each fish tank, e.g. PH value, temperature, and CO2 of water, but also needs to control the various devices to keep the indoor temperature at a steady state. By using ADAM-4000 and ADAM-2000 remote I/O modules, the system can be monitored and controlled continuously. All of those parameters will be delivered to the UNO-1170 din-rail PC and the online status of the aquaculture system will be displayed on the screen.

Project Implementation

Product	Description
Advantech WebAccess	Browser-based HMI/SCADA Software
EKI-2528I	8-port Unmanaged Industrial Ethernet Switch w/ Wide Temp
UNO-1170	Embedded Automation Computer
ADAM-2520Z	Wireless Sensor Network Modbus RTU Gateway
ADAM-2031Z	Wireless Sensor Network Temperature & Humidity Sensor Node
ADAM-6017	8-ch Isolated Analog Input Modbus TCP Module with 2-ch DO
ADAM-6015	7-ch Isolated RTD Input Modbus TCP Module







 Heinrich-Lorenz-Str. 55
 Tel.: +49/371/38388-0

 09120 Chemnitz
 Fax: +49/371/38388-99

 E-Mail: info@amc-systeme.de
 Web: www.amc-systeme.de

ADAM-2000 Series Comparison Table

M2M I/O Modules







		_	•		
	Model	ADAM-2520Z	ADAM-2510Z	ADAM-2031Z	
De	escription	Wireless Modbus RTU Gateway	Wireless Router Node	Wireless Temperature & Humidity Sensor Node	
			IEEE 802.15.4		
	Channels		11 - 26		
Wireless			Star / Tree / Mesh		
Network		19 ± 1 dBm	19 ± 1 dBm	3 ± 1 dBm	
	Receiver Sensitivity		-97 dBm		
	Outdoor Range (With Line of Sight)	1000 m (with 2	2 dBi Antenna)	110 m	
	RF Data Rate		250 Kbps		
		Coordinator	Router	End Device	
		RS-422/485/USB	-	-	
Network	Communication Protocol	Modbus RTU	-	-	
		-	-	-	
	Channels	-	-	-	
Analog Input	Sampling Rate	-	-	-	
		-	-	-	
	Current Input	-	-	-	
Digital Input and Digital Output	Input Channels	-	-	-	
Canaanlaand		-	-	-20°C ~ 70°C (-4°F ~ 157.9°F)	
Sensor Input		-	-	0 ~ 100% RH	
LEI	O Indicator		External PWR/Error/Status/Level Index		
Power	Requirement		Power Input: Unregulated 10 ~ 30 V _{DC} Battery Input: 2 x AA Alkaline 3 V _{DC}		
Operating			-20°C ~ 70°C (-4°F ~ 157.9°F)		
Temperature	Battery Power		0°C ~ 50°C (32°F ~ 122°F)		
		0.8 W @	24 V _{DC}	0.3 W @ 24 V _{DC}	
	USB	0.5 W @ 5 V _{DC}	-	-	
Power Consumption	Battery AA * 2	0.3 W	420 uW @ 3 V _{DC} (1 minute Tx Interval) 240 uW @ 3 V _{DC} (2 minute Tx Interval) 150 uW @ 3 V _{DC} (5 minute Tx Interval)		
Storage	e Temperature		-40°C~ 85°C (-40°F ~ 184°F)		
Opera	tion Humidity		20~95% RH		
Storage Humidity		0~95% RH			





AMC – Analytik & Messtechnik GmbH Chemnitz

 Heinrich-Lorenz-Str. 55
 Tel.: +49/371/38388-0

 09120 Chemnitz
 Fax: +49/371/38388-99

 E-Mail: info@amc-systeme.de
 Web: www.amc-systeme.de







ADAM-2017PZ	ADAM-2051Z	ADAM-2051PZ				
Wireless Sensor 6-ch Analog Input Node with Power Amplifier	Wireless Sensor Network 8-ch Digital Input Node	Wireless Sensor Network 8-ch Digital Input Node with Power Amplifier				
	IEEE 802.15.4					
	DSSS (OQPSK)					
	ISM 2.4 GHz (2.4 GHz ~ 2.4835 GHz)					
	11 - 26					
	Star / Tree / Mesh					
19 ± 1 dBm	3 ± 1 dBm	19 ± 1 dBm				
	-97 dBm					
1000 m	110 m	1000 m				
	250 Kbps					
	End Device					
-	-	-				
-	-					
16-bit	-	-				
6 Non-Isolation (Differential)	-	-				
10 samples/second (total)	-	-				
±150mV,±500mV ±1V,±5V,±10V	-	-				
±20 mA, 0~20 mA, 4~20 mA	-	-				
	8	8				
-	-	-				
-	-					
	External PWR/Error/Status/Level Index					
	Power Input:Unregulated 10 ~ 30 V _{DC} Battery Input: 2 x AA Alkaline 3 V _{DC}					
	-20°C ~ 70°C (-4°F ~ 157.9°F)					
	0°C ~ 50°C (32°F ~ 122°F)					
	0.3 W @ 24 V _{DC}					
	-					
420 uW @ 3 V_{DC} (1 minute Tx Interval) 240 uW @ 3 V_{DC} (2 minute Tx Interval) 150 uW @ 3 V_{DC} (5 minute Tx Interval)	nterval) 220 uW @ 3 V _{DC} (2 minute Tx Interval)					
	-40°C~ 85°C (-40°F ~ 184°F)					
	20~95% RH					
	0~95% RH					





AMC – Analytik & Messtechnik GmbH Chemnitz

Heinrich-Lorenz-Str. 55 Tel.: +49/371/38388-0 09120 Chemnitz E-Mail: info@amc-systeme.de Fax: +49/371/38388-99 Web: www.amc-systeme.de

ADAM-6000 Ethernet I/O Modules

Introduction

Nowadays Advantech's ADAM-6000 accomplishes the integration of automation and enterprise systems easily through internet technology, so that users can avoid changing the entire architecture of the control system and even remotely monitor the device status more flexibly. Advantech's ADAM-6000 modules are empowered by peer-to-peer (P2P) and Graphic Condition Logic (GCL), and can perform as standalone products for measurement, control and automation. Instead of having additional controllers or programming, system configurations can be done in an extremely short time with the easy-to-use and intuitive graphic utility.



Features

Peer-to-Peer

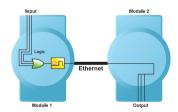
Unlike master/client mode, peer-to-peer enabled modules will actively update the input channel status to specific output channels. Without dealing with the trouble of long distance wiring, users can define the mapping between a pair of modules (one input and one output module) and then the input value will be transferred to the output channel actively, which greatly simplifies the process and means that no controller is required.



Graphic Condition Logic

GCL (Graphic Condition Logic) functionality empowers Ethernet I/O modules control ability. Users can define the control logic rules through graphical configuration environment in Adam/Apax .NET Utility, and download defined logic rules to specific ADAM-6000 Ethernet I/O module. Then, that Ethernet module will execute the logic rules automatically just like a standalone controller. With the easy-to-use and intuitive graphic utility, system configurations can be done in an extremely short time.





Local Output

Remote Output



Advanced Security and High Reliability

ADAM-6000 Ethernet I/O modules not only have a fast response time (< 1.2 ms), but also advanced security and reliability. When engineers use peer-topeer modules, the output module can only be controlled by its paired input module, rather than controlled by other non-authorized computers or devices. Even when communication between pairs of ADAM-6000 peer-to-peer modules is broken, the digital output module can generate pre-defined values to ensure safety.

Online Monitoring

After users complete all GCL configurations in Adam/Apax .NET Utility, they can simply click the "Run Monitoring" button. Then users can see a real-time execution workflow of the logic rules on ADAM-6000 modules and current input values will also be displayed. This greatly helps users to maintain the system.





 Heinrich-Lorenz-Str. 55
 Tel.: +49/371/38388-0

 09120 Chemnitz
 Fax: +49/371/38388-99

 E-Mail: info@amc-systeme.de
 Web: www.amc-systeme.de

ADAM-6000 Series Comparison Table











	Model	ADAM-6015	ADAM-6017	ADAM-6018	ADAM-6022	ADAM-6024
Description		7-ch Isolated RTD Input Modbus TCP Module	8-ch Isolated Analog Input Modbus TCP Module with 2-ch DO	8-ch Isolated Thermocouple Input Modbus TCP Module with 8-ch DO	Ethernet-based Dual-loop PID Controller	12-ch Isolated Universal Input/Output Modbus TCP Module
li li	nterface			10/100 Mbps Ethernet		
Pee	er-to-Peer*		Yes		No	Receiver Only**
	GCL*		Yes		No	Receiver Only**
Re	esolution		16 bit		16 bit for Al 12 bit for AO	16 bit for Al 12 bit for AO
	Channels	7	8	8	6	6
	Sampling Rate			10 Hz (total)		
		-	±150 mV, ±500 mV, ±1 V, ±5 V, ±10 V	-	±10 V	±10 V
Analog Input	Current Input	-	0 ~ 20 mA 4 ~ 20 mA	-	0 ~ 20 mA 4 ~ 20 mA	0 ~ 20 mA 4 ~ 20 mA
	Direct Sensor Input	Pt, Balco and Ni RTD	-	J, K, T, E, R, S, B Thermocouple	-	-
	Burn-out Detection	Yes	-	Yes	-	-
		Max. Min. Avg.	Max. Min. Avg.	Max. Min. Avg.	-	-
	Channels	-	-	-	2	2
Analog Output	Current Output	-	-	-	$0 \sim 20 \text{ mA},$ $4 \sim 20 \text{ mA with } 15 \text{ V}_{DC}$	0 ~ 20 mA, 4 ~ 20 mA with 15 V _{DC}
	Voltage Output	-	-	-	$0 \sim 10 \text{ V}_{DC}$ with 30 mA	$0 \sim 10 \text{ V}_{DC}$ with 30 mA
	Input Channels	-	-	-	2	2
	Output Channels	-	2 (Sink)	8 (Sink)	2 (Sink)	2 (Sink)
	Extra Counter Channels	-	-	-	-	-
Digital Input	Counter Input	-	-	-	-	-
and Output .	Frequency Input	-	-	-	-	-
	Pulse Output	-	-	-	-	-
	High/Low Alarm Settings	Yes	Yes	Yes	-	-
Isolatio	on Protection		2,000 V _{DC}		2,000 V _{DC} ***	2,000 V _{DC} ***
Remark		-	-	-	Built-in Dual Loop PID Control Algorithm	-











Model		ADAM-6050	ADAM-6051	ADAM-6052	ADAM-6060	ADAM-6066	
Description		18-ch Isolated Digital I/O Modbus TCP Module	14-ch Isolated Digital I/O Modbus TCP Module with 2-ch Counter	16-ch Source-type Isolated Digital I/O Modbus TCP Module	6-ch Digital Input and 6-ch Relay Modbus TCP Module	6-ch Digital Input and 6-ch Power Relay Modbus TCP Module	
	Interface			10/100 Mbps Ethernet			
Pe	er-to-Peer*			Yes			
	GCL*	Yes					
	Input Channels	12	12	8	6	6	
	Output Channels	6 (Sink)	2 (Sink)	8 (Source)	6 (Relay)	6 (Power Relay)	
B: 2.11	Extra Counter Channels	-	2	-	-	-	
Digital Input and Output	Counter Input	3 kHz	4.5 kHz	3 kHz	3 kHz	3 kHz	
and Output	Frequency Input	3 kHz	4.5 kHz	3 kHz	3 kHz	3 kHz	
	Pulse Output				Yes		
	High/Low Alarm Settings	-	-	-	-	-	
Isolat	ion Protection			2,000 V _{DC}			

^{*:} Peer-to-Peer and GCL cannot run simultaneously, only one feature is enabled at one time.





^{**:} ADAM-6024 can only act as a receiver and generate analog output when using Peer-to-Peer or GCL.

^{***:} Only for analog input and analog output channels.

AMC - Analytik & Messtechnik GmbH Chemnitz

Heinrich-Lorenz-Str. 55 Tel.: +49/371/38388-0 09120 Chemnitz E-Mail: info@amc-systeme.de Fax: +49/371/38388-99 Web: www.amc-systeme.de

ADAM-6100 Real-time Ethernet I/O Modules

Introduction

Advantech's ADAM-6100 EtherNet/IP and PROFINET Series can build a real-time distributed control system that is reliant on reliable and real-time communication among the controllers and devices. Improving safety, quality, and efficiency, a real-time system is expected to respond not just quickly, but also within a predictable period of time via industrial-grade EtherNet/IP and PROFINET protocols.

EtherNet/IP & PROFINET

Today, EtherNet/IP and PROFINET are two commonly used protocols in process control, manufacturing, and other industrial automation applications. ensuring multi-vendor system interoperability. EtherNet/IP is known as objectorientated organization, and allows ordinary office Ethernet to become a more versatile system; PROFINET is the open industrial Ethernet standard, including two modes - PROFINET IO and PROFINET CBA - and allowing combining distributed automation and distributed I/O flexibly.



Features



Daisy Chain Connections

ADAM-6100 real-time Ethernet modules are equipped with daisy chain capability making it the easiest way to add more I/O modules into an existing network. That is, data acquisition modules are connected in series to the next and then bounce the signal along in sequence until it reaches the destination, helping improve scalability and improving resistance against interference common in factory settings.



Ethernet-based Configuration Tool

Like other ADAM-4000 and ADAM-6000 models, the ADAM-6100 series comes bundled with Adam/Apax .NET Utility, With Adam/Apax .NET Utility, users can remotely configure, set and test ADAM-6100 modules through Ethernet.



2,500 VDC Isolation Protection

With three-way isolation protection between power supply, input/output, and Ethernet communication, ADAM-6100 series ensures I/O data to be controlled correctly, and prevents devices from breaking down.



AMC - Analytik & Messtechnik GmbH Chemnitz

Tel.: +49/371/38388-0 09120 Chemnitz Fax: +49/371/38388-99
E-Mail:info@amc-systeme.de Web: www.amc-systeme.de

ADAM-6100 Series Comparison Table





	Model	ADAM-6117	ADAM-6124			
Description		8-ch Isolated Analog Input Real-time Ethernet Module	7-ch Thermocouple Input Real-time Ethernet Module			
Interface		10/100 Mbps Ethernet				
Support Protocol		ADAM-6100EI: EtherNet/IP;	ADAM-6100PN: PROFINET			
	Resolution	16-bit	-			
	Channels	8	-			
	Sampling Rate (sample/second)	10	-			
Analog Input		±150 mV ±500 mV ±1 V ±5 V ±10 V	-			
	Current Input	0 ~ 20 mA 4 ~ 20 mA ±20 mA	-			
	Direct Sensor Input	-	-			
	Resolution	-	12-bit			
	Channels	-	4			
Analog Output	Current Output	-	0~20 mA, 4~20 mA			
	Voltage Output	-	0 ~ 5 V, 0 ~ 10 V, ±5 V, ±10 V			
Digital Input/	Input Channels	-	4 (Dry Contact Only)			
Output	Output Channels	-	-			
Isolatio	on Protection	2,500 Vdc	2,500 VDC			
Co	onnectors	2 x RJ-45 LAN (Daisy Chain) Plug-in screw terminal block (I/O and power)				









	Model	ADAM-6150	ADAM-6151	ADAM-6156	ADAM-6160	
Description		15-ch Isolated Digital I/O Real-time Ethernet Module	16-ch Isolated Digital Input Real-time Ethernet Module	16-ch Isolated Digital Output Real-time Ethernet Module	6-ch Relay Output Real-time Ethernet Module	
I	nterface		10/100 Mb	ps Ethernet		
Supp	oort Protocol		ADAM-6100EI: EtherNet/IP;	ADAM-6100PN: PROFINET		
		-	-	-	-	
	Channels	-	-	-	-	
Analog Input	Sampling Rate (sample/second)	-	-	-	-	
		-	-	-	-	
	Current Input	-	-	-	-	
	Direct Sensor Input	-	-	-	-	
Digital Input/	Input Channels	8	16	-	-	
Output	Output Channels	7	-	16	6-ch power relay	
Isolation Protection		2,500 V _{DC}	2,500 V _{DC}	2,500 V _{DC}	2,500 V _{DC}	
Connectors		2 x RJ-45 LAN (Daisy Chain) Plug-in screw terminal block (I/O and power)				





AMC – Analytik & Messtechnik GmbH Chemnitz

Heinrich-Lorenz-Str. 55 Tel.: +49/371/38388-0 09120 Chemnitz E-Mail: info@amc-systeme.de Fax: +49/371/38388-99 Web: www.amc-systeme.de

ADAM-6200 Ethernet I/O Modules

Introduction

- Daisy chain connection with auto-bypass protection
- Remote monitoring and control with smart phone/pad
- Group configuration capability for multiple module setup
- DI/O LED Indication
- Flexible user-defined Modbus address
- Intelligent control ability by Peer-to-Peer and GCL function
- Multiple protocol support: Modbus TCP, TCP/IP, UDP, HTTP. DHCP
- Web language support: XML, HTML 5, Java Script
- System configuration backup
- User Access Control



Features

Flexible Deployment with Daisy Chain **Networking and Auto-Bypass Protection**

Auto-bypass Protection

To prevent this critical issue from happening, Advantech especially refines the hardware design of ADAM-6200 so that it can rapidly recover the network connection in about 2.5 seconds. Therefore, the damage will be greatly minimized.





Remote Monitoring and Control with Smart Phone/Pad

HTML 5

HTML is a markup language popularly used to program the content for Web page over the Internet. The fifth revision (HTML 5) is the latest revision which enhances its syntax structure and additionally mixes up with rich Web technologies like CSS, Java Script to implement more Web service, API, interactive applications in mobile communications.

Group Configuration Capability for Multiple Module Setup

ADAM-6200 series module is equipped with group configuration capability to reduce the repetitive efforts and quickly finish the multiple module setups, including firmware upgrade, configuration and HTML 5 file at one time. Users can finish the module installation faster than before as the configuration time tremendously reduced.





Heinrich-Lorenz-Str. 55 Tel.: +49/371/38388-0
 09120 Chemnitz
 Fax: +49/371/38388-99

 E-Mail: info@amc-systeme.de
 Web: www.amc-systeme.de

ADAM-6200 Series Comparison Table















	Model	ADAM-6217	ADAM-6224	ADAM-6250	ADAM-6251	ADAM-6256	ADAM-6260	ADAM-6266
ı	Description	8-ch Isolated Analog Input Modbus TCP Module	4-ch Isolated Analog Output Modbus TCP Module	15-ch Isolated Digital I/O Modbus TCP Module	16-ch Isolated Digital Input Modbus TCP Module	16-ch Isolated Digital Output Modbus TCP Module	6-ch Relay Output Modbus TCP Module	4-ch Relay Output Modbus TCP Module with 4-ch DI
	Interface	10/100Mbps Ethernet						
	Channels	8	-	-	-	-	-	-
	Input Impedance	$>10M\Omega$ (voltage) 120 Ω (current)	-	-	-	-	-	-
put	Voltage Input	± 150mV, ± 500mV, ± 1V, ± 5V, ± 10V	-	-	-	-	-	-
Analog Input	Current Input	0 ~ 20 mA, 4 ~ 20mA, ± 20mA	-	-	-	-	-	-
,	Sampling Rate (sample/ second)	10	-	-	-	-	-	-
	Burn-out Detection	Yes (4~20 mA)	-	-	-	-	-	-
	Resolution	16-bit	-	-	-	-	-	-
ų.	Channels	-	4	-	-	-	-	-
Analog Output	Voltage Output	-	0 ~ 5V, 0 ~ 10V, ± 5V, ± 10V	-	-	-	-	-
Analo	Current Output	-	0 ~ 20mA, 4 ~ 20mA	-	-	-	-	-
	Resolution	-	12-bit	-	-	-	-	-
	Input Channels	-	4 (Dry contact only)	8	16	-	-	4
Ę	Output Channels	-	-	7 (Sink)	-	16 (Sink)	-	-
Digital Input/Output	Relay Output	-	-	-	-	-	6 (5 Form C + 1 Form A)	4 (Form C)
Input	Contact Rating	-	-	-	-	-		ac @ 5A c @ 5A
gita	Counter Input	-	-	3kHz	3kHz	-	-	3kHz
Ö	Frequency Input	-	-	3kHz	3kHz	-	-	3kHz
	Pulse Output	-	-	5kHz	-	5kHz	5kHz	5kHz
	LED Indicator	-	-	8 DI, 7 DO	16 DI	16 DO	6 RL	4 DI, 4 RL
	er Consumption	3.5W	6W	3W	2.7W	3.2W	4.5W	4.2W
	lation Voltage			0 1 40	2,500 V _{DC}	(5)		
	tchdog Timer			System (1.6 seco	nds), Communicatio	n (Programmable)		
_ Cc	mmunication Protocol			Modbus T	CP, TCP/IP, UDP, H1	ITP, DHCP		
Pow	er Requirement			10 ~	30 Vpc (24 Vpc stan	dard)		
	ration/Storage emperature			-10 ~ 70°C (14	~ 158°F) / -20 ~ 80	°C (-4 ~ 176°F)		
Оре	rating/Storage Humidity		20) ~ 95% RH (non-co	ndensing) / 0 ~ 95%	SRH (non-condensir	ng)	





AMC - Analytik & Messtechnik GmbH Chemnitz

Heinrich-Lorenz-Str. 55 Tel.: +49/371/38388-0
 09120 Chemnitz
 Fax: +49/371/38388-99

 E-Mail: info@amc-systeme.de
 Web: www.amc-systeme.de

ADAM-4000 RS-485 I/O Modules

Introduction

ADAM-4000 series modules provide ideal industrial automation, control and measurement solutions. Like ADAM-6000 series modules, ADAM-4000 modules provide rich I/O flexibility to satisfy a variety of applications. However, the main difference between ADAM-4000 and ADAM-6000 modules is the communication interface: ADAM-6000 modules leverage Ethernet while ADAM-4000 modules adapt RS-485.

Features

Supports Two Communication Protocols

Most ADAM-4000 modules support two communication protocols, ASCII and Modbus/RTU, for customers to choose from. With these two widely-used industrial communication protocols, ADAM-4000 RS-485-based I/O modules can be easily integrated with other devices and software.

Easy to Diagnose and Maintain

There is a switch on the side of some ADAM-4100/4000 modules, helping users switch between 'Normal' and 'Init' (abbr. of Initialization) modes easily. Furthermore, with the LED indicators on the front of ADAM modules, the status of each channel can be identified instantly and greatly help engineers to troubleshoot the module in the field.

Display Channel Status and Node Address by LED

When the switch is set to "Normal", the LED will display the channel status.

For the analog module, the LED will be lit when the related channel is active. For the digital module, the LED will be lit when the related channel value is high. In this example of an analog input module, only channel 1 is active since only the LED of channel 1 is lit.





When the switch is set to "Init". the LED will display the node address.

If the switch is set to "Init", the LEDs will display the node address. In this example, the node address is 19 since LED's 0, 1, and 4 are lit.

Module Locate Function

When multiple ADAM-4100 series I/O modules are within the same RS-485 network, it is hard to find one specific module. With the Module Locate function, users can choose a specific module in Adam/Apax .NET Utility, and the LED on that module will stop flashing. So users can easily identify the module location. This helps users easily maintain the system.



- Normal Situation (Flashing) Status Comm
- I FD will stop flashing when you locate this module Status Comm







AMC - Analytik & Messtechnik GmbH Chemnitz

Heinrich-Lorenz-Str. 55 Tel.: +49/371/38388-0
 09120 Chemnitz
 Fax: +49/371/38388-99

 E-Mail: info@amc-systeme.de
 Web: www.amc-systeme.de

ADAM-4100 Robust RS-485 I/O Modules

Introduction

The robust RS-485-based family includes the ADAM-4100 series I/O modules, ADAM-4510I and ADAM-4520I, which are designed to endure more severe and adverse environments. Not only does the ADAM-4100 series support a wider operating temperature range making it suitable for more widespread applications, but also features anti-noise functions which empower the ADAM-4000 robust family to confront harsh environments in many industrial automation applications.

Features



Wide Temperature & Power Input Range

The ADAM-4100 series can work under severe environments. The operating temperature range is -40~85°C (-40~185°F) and the power input is 10~48 Vpc, which allows it to be used in more demanding applications.



Dual Watchdog Timer

All ADAM-4100 modules provide two watchdog timers. The system watchdog will reboot the system when the module hangs, and the communication watchdog will re-initialize the RS-485 network if there is no communication for a specific time.



Over Current and Temperature Shutdown

This protection is for robust digital I/O modules. When the current is too big or the temperature is too high, that channel will automatically shutdown to prevent the whole system from damages.



Surge, EFT and ESD Protection

In order to prevent noise from affecting the system, ADAM-4100 robust family has been designed with advanced noise interference protection. Features included 1 kV surge protection on power inputs, 3 kV EFT, and 8 kV ESD protections.



Flexible Filter

For robust analog input modules such as ADAM-4117 and ADAM-4118, two filter options are available. Users can choose traditional 50/60 Hz hardware filter to remove the noise or choose the software filter, which will automatically decide the optimized working frequency to filter the noise.



Multiple Mounting Mechanisms

All Advantech's ADAM modules provide versatile mounting methods to fit various demands in the field. All ADAM modules support DIN-rail mounting, wall mounting and piggybacking. Customers can make signal connections through plug-in screwterminal blocks, ensuring simple installation, modification, and maintenance.







 Heinrich-Lorenz-Str. 55
 Tel.: +49/371/38388-0

 09120 Chemnitz
 Fax: +49/371/38388-99

 E-Mail: info@amc-systeme.de
 Web: www.amc-systeme.de

ADAM-4000 Series Comparison Table

Repeaters / Converters











Model	ADAM-4510 ADAM-4510S	ADAM-4520	ADAM-4521	ADAM-4541 ADAM-4542+	ADAM-4561 ADAM-4562
Description	RS-422/485 Repeater / Isolated RS-422/485 Repeater	Isolated RS-232 to RS- 422/485 Converter	Addressable RS-422/485 to RS-232 Converter	Multi-mode Fiber Optic to RS-232/422/485 Converter / Single-mode Fiber Optic to RS-232/422/485 Converter	1-port Isolated USB to RS-232/422/485 Converter / 1-port Isolated USB to RS-232 Converter
Network	RS-422 RS-485	RS-232 to F	RS-422/485	Fiber Optic to RS-232/422/485	USB to RS-232/485/422
Comm. Protocol			-		
Comm. Speed (bps)		5	Serial: from 1,200 to 115.2	k	
Comm. Distance	Serial: 1.2 km	Serial: 1.2 km	Serial: 1.2 km	ADAM-4541: 2.5 km ADAM-4542+: 15 km	Serial: 1.2 km
Interface Connectors	RS-422/485: plug-in screw terminal	RS-232: female DB9 RS-422/485: plug-in screw terminal	RS-232: female DB9 RS-422/485: plug-in screw terminal	RS-232/422/485: plug-in screw terminal Fiber: ADAM-4541: ST connector ADAM-4542+: SC connector	USB: type A client connector Serial: ADAM-4561: plug-in screw terminal (RS-232/422/485) ADAM-4562: DB9 (RS-232)
LED Indicators			Communication & Power		
Data Flow Control	-	Yes	Yes	-	Yes
Watchdog Timer	-	-	Yes	-	Yes
Isolation Voltage	ADAM-4510: - ADAM-4510S: 3,000 V _{DC}	3,000 Vpc	1,000 Vpc	-	ADAM-4561: 3,000 V _{DC} ADAM-4562: 2,500 V _{DC}
Power Requirement			10 ~ 30 V _{DC}		
Operating Temperature		-10 ~ 70°C	(14 ~ 158°F)		0 ~ 70°C (32 ~ 158°F)
Humidity	5 ~ 95% RH	95% RH 5 ~ 95% RH			
Power Consumption	1.4 W @ 24 Vbc	1.2 W @ 24 V _{DC}	1 W @ 24 Vbc	ADAM-4541: 1.5 W @ 24 V _{DC} ADAM-4542+: 3 W @ 24 V _{DC}	ADAM-4561: 1.5 W @ 5 V _{DC} ADAM-4562: 1.1 W @ 5 V _{DC}





 Heinrich-Lorenz-Str. 55
 Tel.: +49/371/38388-0

 09120 Chemnitz
 Fax: +49/371/38388-99

 E-Mail: info@amc-systeme.de
 Web: www.amc-systeme.de

ADAM-4000 Series Comparison Table

Analog Input Modules











	Model	ADAM-4011	ADAM-4012	ADAM-4013	ADAM-4015/T	ADAM-4016
Description		1-ch Thermocouple Input Module	1-ch Analog Input Module	1-ch RTD Input Module	6-ch RTD Module with Modbus / 6-ch Thermistor Module with Modbus	1-ch Analog Input/ Output Module
	Resolution			16 bit		
	Channels	1 differential	1 differential	1 differential	6 differential	1 differential
	Sampling Rate			10 Hz (total)		
Analog		±15 mV ±50 mV ±100 mV ±500 mV ±1 V ±2.5 V	±150 mV ±500 mV ±1 V ±5 V ±10 V	-	-	±15 mV ±50 mV ±100 mV ±500 mV
Input	Current Input	±20 mA	±20 mA	-	-	±20 mA
	Direct Sensor Input	J, K, T, E, R, S, B Thermocouple	-	RTD	ADAM-4015: RTD ADAM-4015T: Thermistor	-
	Burn-out Detection	Yes	-	-	Yes	-
	Channel Independent Configuration	-	-	-	Yes	-
	Channels	-	-	-	-	1
Analog Output	Voltage Output	-	-	-	-	0 - 10 V
	Current Output	-	-	-	-	30 mA
Digital	Input Channels	1	1	-	-	-
Input and Output	Output Channels	2	2	-	-	4
Output		Yes	Yes	-	-	-
Counter	Channels	-	-	-	-	-
(32-bit)		-	-	-	-	-
Isolation Voltage				3,000 V _{DC}		
Digit	al LED Indicator	-	-	-	-	-
Wa	atchdog Timer	System	System	System	System & Comm.	System
DO Fail	Safe Value (FSV) *	-	-	-	-	-
Mod	dbus Support **	-	-	-	Yes	-

^{*:} If there is no command received by DO channels after the preset period, the DO channels will be set to its FSV.





^{**:} All ADAM-4000 I/O Modules support ASCII Commands.

 Heinrich-Lorenz-Str. 55
 Tel.: +49/371/38388-0

 09120 Chemnitz
 Fax: +49/371/38388-99

 E-Mail: info@amc-systeme.de
 Web: www.amc-systeme.de

ADAM-4000 Series Comparison Table

Analog Input / Output Modules













		and the same of	THE REAL PROPERTY.	The state of the s		- Controlling	STREET, STREET,
Model		ADAM-4017+	ADAM-4018+	ADAM-4019+	ADAM-4022/T	ADAM-4021	ADAM-4024
Description		8-ch Analog Input Module with Modbus	8-ch Thermocouple Input Module with Modbus	8-ch Universal Analog Input Module with Modbus	2-ch Serial Based Dual Loop PID Controller with Modbus	1-ch Analog Output Module	4-ch Analog Output Module with Modbus
F	Resolution	16 bit				12 bit	
	Channels	8 differential			4 differential	-	-
		10 Hz (total)				-	-
		±150 mV ±500 mV ±1 V ±5 V ±10 V	-	± 100 mV ± 500 mV ± 1 V ± 2.5 V ± 5 V ± 10 V	0 ~ 10 V	-	-
Analog Input	Current Input	4 ~ 20 mA ±20 mA	4 ~ 20 mA ±20 mA	4 ~ 20 mA ±20 mA	0 ~ 20 mA 4 ~ 20 mA	-	-
	Direct Sensor Input	-	J, K, T, E, R, S, B Thermocouple	J, K, T, E, R, S, B Thermocouple	Thermistor, RTD	-	-
	Burn-out Detection	-	Yes	Yes (4 ~ 20 mA & All T/C)	-	-	-
	Channel Independent Configuration	Yes	Yes	Yes	Yes	-	-
	Channels	-	-	-	2	1	4
Analog Output	Voltage Output	-	-	-	0 ~ 10 V	0 ~ 10 V	±10 V
Output	Current Output	-	-	-	-	0 ~ 20 mA 4 ~ 20 mA	0 ~ 20 mA 4 ~ 20 mA
Digital	Input Channels	-	-	-	2	-	4
Input and Output	Output Channels	-	-	-	2	-	-
		-	-	-	-	-	Yes
Counter (32-bit)	Channels	-	-	-	-	-	-
	Input Frequency	-	-	-	-	-	-
Isolation Voltage		3,000 Vdc	3,000 VDC	3,000 VDC	3,000 VDC	3,000 VDC	3,000 VDC
Digital LED Indicator		-	-	-	-	-	-
Watchdog Timer		System & Comm.	System & Comm.	System & Comm.	System	System	System & Comm.
DO Fail Safe Value (FSV) *		-	-	-	-	-	-
Modbus Support **		Yes	Yes	Yes	Yes	-	Yes

^{*:} If there is no command received by DO channels after the preset period, the DO channels will be set to its FSV.





^{**:} All ADAM-4000 I/O Modules support ASCII Commands.

 Heinrich-Lorenz-Str. 55
 Tel.: +49/371/38388-0

 09120 Chemnitz
 Fax: +49/371/38388-99

 E-Mail: info@amc-systeme.de
 Web: www.amc-systeme.de

ADAM-4000 Series Comparison Table

Digital Input / Output Modules













Model		ADAM-4050	ADAM-4051	ADAM-4052	ADAM-4053	ADAM-4055	ADAM-4056S ADAM-4056SO
Description		15-ch Digital I/O Module	16-ch Isolated Digital Input Module with Modbus	8-ch Isolated Digital Input Module	16-ch Digital Input Module	16-ch Isolated Digital I/O Module with Modbus	12-ch Sink/ Source Type Isolated Digital Output Module with Modbus
	Channels	7	16	8	16	8	-
	Dry Contact	-	Yes	-	Yes	Yes	-
Digital Input	Wet Contact	Logic level 0: 1 V max. Logic level 1: 3.5 ~ 30 V	Logic level 0: 3 V max. Logic level 1: 10 ~ 50 V	Logic level 0: 1 V max. Logic level 1: 3 ~ 30 V	Logic level 0: 2 V max. Logic level 1: 4 ~ 30 V	Logic level 0: 3 V max. Logic level 1: 10 ~ 50 V	-
	Counter Input	-	-	-	-	-	-
	Frequency Input	-	-	-	-	-	-
	Invert DI Status	-	Yes	-	-	-	-
	Channels	8	-	-	-	8	12
	Туре	Sink	-	-	-	Sink	ADAM-4056S: Sink ADAM-4056SO: Source
Digital Output	Mode	Open collector to 30 V	-	-	-	Open collector to 40 V	ADAM-4056S: Open collector to 40 V ADAM-4056SO: 10 ~ 35V
	Max. Current Load	30 mA	-	-	-	200 mA	ADAM-4056S: 200 mA ADAM-4056SO: 1 A
	Pulse Output	-	-	-	-	-	-
	Over Current Protection	-	-	-	-	-	Yes
Isolation Voltage		-	2,500 VDC	5,000 VRMS	-	2,500 Vpc	5,000 VDC
Digital LED Indicator		-	Yes	-	-	Yes	Yes
Watchdog Timer		System	System & Comm.	System	System	System & Comm.	System & Comm.
DO Fail Safe Value (FSV) *		Yes	-	-	-	Yes	Yes
Modbus Support **		-	Yes	-	-	Yes	Yes

^{*:} If there is no command received by DO channels after the preset period, the DO channels will be set to its FSV.





24

^{**:} All ADAM-4000 I/O Modules support ASCII Commands.

 Heinrich-Lorenz-Str. 55
 Tel.: +49/371/38388-0

 09120 Chemnitz
 Fax: +49/371/38388-99

 E-Mail: info@amc-systeme.de
 Web: www.amc-systeme.de

ADAM-4000 Series Comparison Table

Relay Output / Counter Modules









		and the same of		The same of the sa	CHARLES OF THE PARTY OF
Model		ADAM-4060	ADAM-4068	ADAM-4069	ADAM-4080
Description		4-ch Relay Output Module	8-ch Relay Output Module with Modbus	8-ch Power Relay Output Module with Modbus	2-ch Counter/Frequency Module
	Channels	2 x Form A 2 x Form C	4 x Form A 4 x Form C	4 x Form A 4 x Form C	-
	Breakdown Voltage	500 VAC (50/60 Hz)	500 VAC (50/60 Hz)	1,000 VAC (50/60 Hz)	-
	Contact Rating (Resistive)	0.6 A @ 125 V _{AC} 0.3 A @ 250 V _{AC} 2 A @ 30 V _{DC} 0.6 A @ 110 V _{DC}	0.5 A @ 120 V _{AC} 0.25 A @ 240 V _{AC} 1 A @ 30 V _{DC} 0.3 A @ 110 V _{DC}	5 A @ 250 V _{AC} 5 A @ 30 V _{DC}	-
Relay Output	Initial Insulation Resistance	1 G Ω min. @ 500 V_{DC}	1 G Ω min. @ 500 V_{DC}	1 G Ω min. @ 500 V_{DC}	-
	Relay On Time (Typical)	2 ms	4 ms	5.6 ms	-
	Relay Off Time (Typical)	3 ms	3 ms	5 ms	-
	Max. Operating Speed	20 operations/min (at related load)	50 operations/min (at related load)	6 operations/min (at related load)	-
	Channels	-	-	-	2 (Sink)
Digital Output	Туре	4-ch relay	8-ch relay	8-ch power relay	Sink
		-	-	-	Open collector to 40 V (30 mA max. load)
	Channels	-	-	-	2 (indipendent)
	Resolution	-	-		32-bit + 1-bit overflow
		-	-	-	50 kHz max.
	Input Pulse Width	-	-	-	>10 µs
Counter	Isolated Input Level	-	-	-	Logic level 0: 1 V max. Logic level 1: 3.5~30 V
Input	Maximum Count	-	-	-	4,294,967,295 (32 bits)
	Preset Type	-	-	-	Absolute or relative
	Programmable Digital Noise Filter	-	-	-	2 µs ~ 65 ms
	Measurement Range	-	-	-	5 Hz ~ 50 kHz
Isolation Voltage		-	-	-	2,500 VRMS
Digital LED Indicator		-	Yes	-	-
Watch	dog Timer	System	System & Comm.	System & Comm.	System
DO Fail Safe Value (FSV) *		Yes	Yes	Yes	-
Modbus Support **		-	Yes	Yes	-

^{*:} If there is no command received by DO channels after the preset period, the DO channels will be set to its FSV.





^{**:} All ADAM-4000 I/O Modules support ASCII Commands.

AMC - Analytik & Messtechnik GmbH Chemnitz

 Heinrich-Lorenz-Str. 55
 Tel.: +49/371/38388-0

 09120 Chemnitz
 Fax: +49/371/38388-99

 E-Mail: info@amc-systeme.de
 Web: www.amc-systeme.de

ADAM-4100 Series Comparison Table

Robust RS-485 I/O Modules









Node ADAM-4117 ADAM-4118 ADAM-4150 ADAM-4168								
Nodule with Modbus	Model		ADAM-4117	ADAM-4118	ADAM-4150	ADAM-4168		
Channels Sampling Rate	Description							
Sampling Rate	R	esolution	16 bit		-	-		
Voltage Input		Channels	8 differential		-	-		
Analog Input Voltage Input		Sampling Rate	10/100 Hz (total)		-	-		
Current Input			0 ~ 1 V, 0 ~ 5 V, 0 ~ 10 V, 0 ~ 15 V, ±150 mV, ±500 mV, ±1 V, ±5 V,		-	-		
Burn-out Detection Yes (mA) Yes (mA and All T/C) - - -	Analog Input	Current Input		±20 mA, 4 ~ 20 mA	-	-		
Channel Independent Configuration Yes - - Digital Input and Output and Output Output Channels - - 7 - Counter Channels - - 8 8-ch relay Counter Input Frequency - 7 - Input Frequency - 3,000 V _b - Digital LED Indicator Communication and Power Watchdog Timer System & Communication DO Fail Safe Value (FSV) * - Yes Yes Communication Protocol ASCII Command/Modibus Power Requirement 10 ~ 48 V _{DC} Operating Temperature -40 ~ 85°C (-40 ~ 185°F) Storage Temperature -40 ~ 85°C (-40 ~ 185°F) Humidity 5 ~ 95% RH		Direct Sensor Input	-		-	-		
Configuration Yes		Burn-out Detection	Yes (mA)	Yes (mA and All T/C)	-	-		
and Output Output Channels - 8 8-ch relay Counter Channels - 7 - Input Frequency - 3,000 V _{DC} 3 kHz - Isolation Voltage 3,000 V _{DC} 3,000 V _{DC} - Digital LED Indicator Communication and Power System & Communication DO Fail Safe Value (FSV) * - Yes Yes Communication Protocol ASCII Command/Modbus - Yes Power Requirement 10 ~ 48 V _{DC} - Yes Yes Yes Yes -			Yes		-	-		
Counter Channels - 7 - Input Frequency - - 3,000 V _b Isolation Voltage 3,000 V _b - Digital LED Indicator Communication and Power Watchdog Timer System & Communication DO Fail Safe Value (FSV) * - - Yes Yes Communication Protocol ASCII Command/Modbus Power Requirement 10 ~ 48 V _{DC} - -	Digital Input	Input Channels	-	-	7	-		
Counter Input Frequency - 3 kHz - Isolation Voltage 3,000 V _{DC} - -	and Output	Output Channels	-	-	8	8-ch relay		
Input Frequency	Counter	Channels	-	-	7	-		
Digital LED Indicator Communication and Power Watchdog Timer System & Communication DO Fail Safe Value (FSV) * - - Yes Yes Communication Protocol ASCII Command/Modbus Power Requirement 10 ~ 48 V _{DC} - Operating Temperature -40 ~ 85°C (-40 ~ 185°F) - Storage Temperature -40 ~ 85°C (-40 ~ 185°F) - Humidity 5 ~ 95% RH	Counter		-	-	3 kHz	-		
Watchdog Timer System & Communication DO Fail Safe Value (FSV) * - - Yes Yes Communication Protocol ASCII Command/Modbus Power Requirement 10 ~ 48 V _{DC} Operating Temperature -40 ~ 85°C (-40 ~ 185°F) Storage Temperature -40 ~ 85°C (-40 ~ 185°F) Humidity 5 ~ 95% RH	Isola	tion Voltage	-,					
DO Fail Safe Value (FSV) * - - Yes Yes Communication Protocol ASCII Command/Modbus Power Requirement 10 ~ 48 V _{DC} Operating Temperature -40 ~ 85°C (-40 ~ 185°F) Storage Temperature -40 ~ 85°C (-40 ~ 185°F) Humidity 5 ~ 95% RH	Digital	LED Indicator	Communication and Power					
Communication Protocol ASCII Command/Modbus Power Requirement 10 ~ 48 V _{DC} Operating Temperature -40 ~ 85°C (-40 ~ 185°F) Storage Temperature -40 ~ 85°C (-40 ~ 185°F) Humidity 5 ~ 95% RH	Watchdog Timer		, and the second					
Power Requirement $10 \sim 48 V_{DC}$ Operating Temperature $-40 \sim 85^{\circ}\text{C} \ (-40 \sim 185^{\circ}\text{F})$ Storage Temperature $-40 \sim 85^{\circ}\text{C} \ (-40 \sim 185^{\circ}\text{F})$ Humidity $5 \sim 95\% \text{RH}$	DO Fail Safe Value (FSV) *		-	-	Yes	Yes		
Operating Temperature -40 ~ 85°C (-40 ~ 185°F) Storage Temperature -40 ~ 85°C (-40 ~ 185°F) Humidity 5 ~ 95% RH	Communication Protocol							
Storage Temperature -40 ~ 85°C (-40 ~ 185°F) Humidity 5 ~ 95% RH	·		14 14 150					
Humidity 5 ~ 95% RH	i j		, ,					
	<u> </u>		,					
Power Consumption 1.2 W @ 24 V _{DC} 0.5 W @ 24 V _{DC} 0.7 W @ 24 V _{DC} 1.8 W @ 24 V _{DC}	,							
	Power Consumption		1.2 W @ 24 V _{DC}	0.5 W @ 24 V _{DC}	0.7 W @ 24 V _{DC}	1.8 W @ 24 V _{DC}		

^{*:} If there is no command received by DO channels after the preset period, the DO channels will be set to its FSV.





Model	ADAM-4510I	ADAM-4520I		
Description	Robust RS-422/485 Repeater	Robust RS-232 to RS-422/485 Converter		
Network	RS-422/485	RS-232 to RS-422/485		
Communication Speed (bps)	From 1,20	0 to 115.2k		
Communication Distance	Serial:	1.2 km		
Interface Connectors	RS-422/485: plug-in screw terminal	RS-232: female DB9 RS-422/485: plug-in screw terminal		
Digital LED Indicators	Communication and Power			
Auto Data Flow Control	Yes			
Isolation Voltage	3,000 V _{DC}			
Power Requirement	10 ~ 48 V _{DC}			
Operating Temperature	-40 ~ 85°C (-40 ~ 185°F)			
Storage Temperature	-40 ~ 85°C (-40 ~ 185°F)			
Humidity	5 ~ 95%			
Power Consumption	1.4 W @ 24 V _{DC}	1.2 W @ 24 V _{DC}		





AMC – Analytik & Messtechnik GmbH Chemnitz

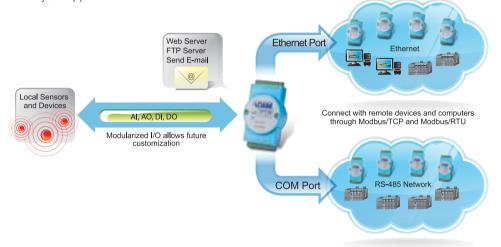
Heinrich-Lorenz-Str. 55 Tel.: +49/371/38388-0
 09120 Chemnitz
 Fax: +49/371/38388-99

 E-Mail: info@amc-systeme.de
 Web: www.amc-systeme.de

ADAM-4500 Communication Controllers

Introduction

A standalone control solution is made possible when the ADAM-4000 I/O modules are controlled by the ADAM-4500/ ADAM-4501/ADAM-4502 PC-based communication controller. The ADAM-4500 compact-sized communication controllers contain x86 CPU and up to four serial (RS-232, RS-485, RS-232/485) and Ethernet ports, allowing users to download an application (written in a high-level programming language, such as C) into its Flash ROM and then customize for your applications.



ADAM-4500 Series Comparison Table







Model	ADAM-4500	ADAM-4501	ADAM-4502		
Description	PC-based Communication Controller	Ethernet-enabled Communication Controller with 8-ch DI/O	Ethernet-enabled Communication Controller with 2-ch Al/O and 4-ch Dl/O		
Network	RS-232, RS-485	Ethernet, RS	s-232, RS-485		
Comm. Protocol	ASCI command	Modbus/RTU, Modbus/TCP TCP/IP, UDP, ICMP, ARP, DHCP			
Comm. Speed (bps)	up to 115.2 kbps	Ethernet: 10/100M Serial: From 1,200 to 115.2 kbps			
Comm. Distance	1.2 km	Ethernet: 100 m Serial: 1.2 km			
Interface Connectors	RS-485: plug-in screw terminal RS-232: RJ-48	Ethernet: RJ-45 RS-485: plug-in screw terminal RS-232: RJ-48			
LED Indicators	LED Indicators - Communication 8		ation & Power		
Data Flow Control		Yes			
Watchdog Timer		Yes			
Isolation Voltage	-		1,000 V _{DC}		
Special Features	Programmable download cable and utility included	Email function Built-in HTTP and FTP Server			
Built-in I/O	-	4DI/4DO	1AI/1AO/2DI/2DO		
Power Requirement	Power Requirement 10 ~ 30 V _{DC}				
Operating Temperature	Operating Temperature		-10 ~ 70°C (14 ~ 158°F)		
Humidity	5 ~ 95% RH	5 ~ 95% RH			
Power Consumption	Power Consumption 2 W @ 24 V _{DC} 4 W @ 24 V _{DC}		24 V _{DC}		





AMC - Analytik & Messtechnik GmbH Chemnitz

Heinrich-Lorenz-Str. 55 Tel.: +49/371/38388-0 09120 Chemnitz E-Mail: info@amc-systeme.de Fax: +49/371/38388-99 Web: www.amc-systeme.de

Software for ADAM Series

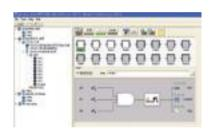
OPC Server

Advantech introduces a standardized interface for industrial device servers, the OPC (OLE for process control) Server. An OPC server provides devices, such as an I/O device, to communicate with a wide range of HMI/SCADA software packages residing on a host. Any software system with OPC client capabilities can access the Advantech OPC server drivers.



Adam/Apax .NET Utility

Adam/Apax .NET Utility is a user-friendly tool for system configuration. All ADAM I/O modules (ADAM-2000Z, ADAM-4000, ADAM-4100, ADAM-6000 and ADAM-6100 series) and remote controllers (ADAM-4500 series) can be configured and tested through this easy-to-use graphical utility. Furthermore, the ADAM-2000 modules provide an useful site survey tool in Adam/ Apax .NET Utility to help users to achieve network setup and major remote maintenance tasks to avoid try and error network processes. With its powerful functionality, users can configure all related settings such as channel range, calibration, IP address, security, peer-to-peer, GCL and wireless site survey.



Advantech WebAccess Express

Advantech WebAccess Express brings your ADAM I/O data online with a single click. In addition to the professional powerful SCADA functions, WebAccess Express automatically discovers all the ADAM modules on the network or serial ports, generates a database and brings real-time data online with the prebuilt monitor graphics with a single click. It is free and comes with one remote web browser client with access to 75 I/O points and can be used to control any Advantech I/O device.



Dimensions of ADAM Series

Unit: mm



Front View



Side View



DIN-Rail Mounting Adapter



Wall Mounting Bracket



