Advantech PAC Solutions

Integrating Control, Information Processing and Networking in a Single Controller









- Programmable Automation Controllers
- PC-based Controllers
- Remote I/O Systems
- ✓ Motion Control
- ✓ SoftLogic Software



ADVANTECH

AMC

Vertrieb durch

Heinrich-Lorenz-Str. 55

AD\ANTECH
Premier Partner

Advantech PACs -

Integrating Control, Information Processing and Networking in a Single Controller

Over the years automation controllers have evolved to provide ever increasing control options. Today's Programmable Automation Controllers (PACs) deliver control across multiple production layers, transmitting data to software applications and helping improve decision-making on all levels. Recent advancements in controller technology allow better flexibility, information processing, network capabilities, and improved scalability. Advantech PACs provide state-of-the-art solutions for variety of industrial automation applications, from Machine Automation to SCADA.



Real-time I/O Control Suitable for Multiple Domain Applications

Currently most PC-based controllers face one major challenge, especially DIN-rail PAC systems, which is real-time I/O control. Performance is severely hampered when I/O points increase because the access time also increases, which impacts control precision as well.

Food and beverage companies face shorter production runs on a wide range of products for different vendors, while automotive companies are dealing with changes in customer preference, aggressive competition and rising fuel costs. These industries require a mix of discrete, batch, process and motion control solution. In the past, these applications had forced engineers to use multiple controllers: a PLC for discrete control, a motion controller for multi-axis control, and a distributed control system or loop controller for process applications, which has proven time consuming and costly. Advantech PACs feature the ability to handle all these tasks with a single control system.

The result is shortened development time through reusable programming tools, lower maintenance costs through reduced parts, better information sharing among applications, and fewer personnel support throughout the plant.





Information Processing and Networking Capabilities

Advantech's PAC series not only provide excellent real-time I/O control, but also another key benefit for automation applications: information processing. With the ability to perform field operations, data exchanges and valuable information collection, this series is able to execute efficient decision-making. Information processing includes data logging and analysis with storage devices like SD or CF cards, recipe management for batch control, and database exchanges through SQL and OPC. Furthermore, implementing Human Machine Interface (HMI) software enables local operation.

This improves control system networking tremendously, allowing the network to share a common protocol at the device level, control level, and information level. It provides the ability to move information from the device level to executives at the enterprise resource planning (ERP) level without new protocols or drivers.

Advantech PACs feature a PC-based architecture, delivering significant networking benefits for manufacturers by USB, RS-232, RS-422/485 and Ethernet interfaces. Users can connect to field devices through serial or USB interface to satisfy any kind of application. The Ethernet interface allows users to effectively manage I/O control and information flow throughout the manufacturing and IT enterprise. Leveraging the high computing power of Advantech PACs also allows networks to communicate seamlessly on the factory floor with other common sets of IT capabilities like video, data and telephones. Easy access to such information is critical to making decisions about the capacity of an enterprise.

Scalability

In the past, many PLCs required users to learn different programming software and specify networks depending on the size and complexity of the application. Advantech PACs, ranging from ADAM-5000 series, APAX-5000 series to APAX-6000 series, allow users to more closely match the controller to application needs without compromising functionality or learning a new control system. Such scalability reduces the headaches and high cost associated with system redesign, lack of program re-use, and re-training.

Software

Advantech PACs support software to satisfy both PC-based and PLC-based programmers. The C/C++ and .NET class library can satisfy programmers familiar with high level programming languages like C or Microsoft Visual Studio .NET, while PLC-based users can leverage KW Software Multiprog, which supports IEC-61131-3 compliant PLC programming languages. These flexible programming capabilities take PLC operations to the next level in many areas, such as communication, information processing, enterprise level database integration, and user interface development.

Contents

PAC - APAX Series		
APAX Series Overview	P.	3
System Architectures	P.	5
System Selections	P.	7
Controller & Coupler Selection Guide	P.	11
I/O Module & Power Supply Selection Guide	P.	12
PAC - ADAM Series		
ADAM-5000 Series Overview	P.	14
Controller Selection Guide	P.	15
Controller Support Table	P.	16
Remote I/O System Selection Guide	P.	17
Remote I/O System Support Table	P.	18
I/O Module Selection Guide	P.	19
Motion Control		
AMAX-2000 Series Overview	P.	21
Motion Control I/O Selection Guide	P.	22

Software

SoftLogic Programming Software	P.	23
PC-based Programming Software	P.	24
HMI/SCADA Software	P.	24

Target Applications

IC Packaging & Testing Machine	P. 25	5
Weighing & Packaging Machine	P. 27	7
Solar Cell Loader/Unloader Application	P. 29	9
Expressway Tunnel Monitoring System	P. 3	1
Energy & Equipment Management	P. 33	3
Wind Energy Control System	P. 3	5

Ordering Information

Ordering Information		Ρ.	3	37
----------------------	--	----	---	----





Overview

Advantech's New Generation PAC -**APAX Series**

APAX series, the new PAC solution from Advantech, integrates control, information processing and networking in a single platform. By leveraging the latest automation technology, APAX series offers a unique system architecture, providing dual controllers for different tasks, same I/O with changeable controllers, and flexible I/O expansion with deterministic performance. All these features make Advantech's PAC system more reliable, scalable and flexible, satisfying various complicated control and automation applications.




Dual Controllers for Different Tasks

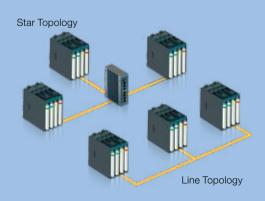


One controller focuses on I/O processing, while another controller can execute other tasks such as HMI/SCADA, database, recipe, image processing, etc. This architecture ensures system reliability since I/O processing won't be affected by other tasks.

Changeable Controllers and Couplers



APAX I/O modules can combine different controllers or couplers to satisfy different applications. Using different couplers, I/O modules can link to various real-time Ethernet and fieldbus systems. It saves investment in I/O and offers scalability for future needs.



All APAX I/O modules are inserted on the backplane. Through the expansion port and Ethernet cable, different backplanes can be connected. This decentralized architecture retains high-speed data transfers, so the distributed I/O modules provide real-time performance. Almost any topology, such as line, tree or star, can be easily established. The hot swap capability is also available for remote expansion I/O modules.





Features


Flexible System Architectures - Optimized Solutions



To simplify the system configuration, Advantech's APAX series provides an easy and flexible way to setup different functions and configurations. There are multiple APAX series system combinations that can be selected to develop reliable control systems as detailed below.

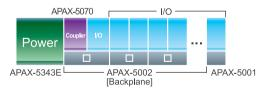
High Performance Controller

Delivers fast computation, high throughput, powerful functionality and rich connectivity like an industrial PC.



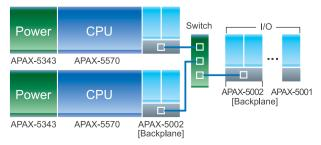
Remote I/O System

■ Links APAX-5000 I/O modules to different real-time Ethernet or fieldbus systems through couplers, making it a remote I/O system.



Backup System

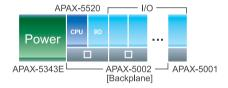
If the master controller fails, the backup controller will automatically take over control tasks.



Note: The APAX-5570 can be upgraded to APAX-5571, APAX-6572, etc.

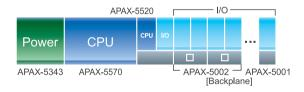
Compact Controller

 Combines PLC features (compact size, cost-effectiveness and reliability) with PC technology (local display, storage and network connectivity).

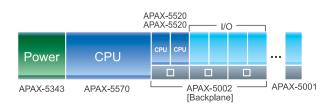


Dual Controller

 One controller concentrates on I/O processing, while another controller works on other tasks.



The dual controller architecture with I/O backup system provides double reliability for the I/O process to build a non-stop SoftLogic I/O control system.



Versatile APAX Modules - Unlimited Possibilities









1-slot Backplane

2-slot Backplane

with RJ-45 Port

2-slot Backplane

CPU

System Selections

Application Ready High Performance PACs



Advantech's APAX-5570/5571/6572 series offers several high performance controllers with Intel Atom and Celeron M processors. These controllers benefit from the high throughput, openness, flexibility and connectivity brought by PC-based architectures. Contributed by excellent heat dissipation technology with no hard disks, they deliver great system reliability. Various peripheral interfaces such as LAN, USB, DVI, audio, RS-232, RS-422/485, etc., are provided. These high performance PAC controllers are suitable for many complex control applications.

2 Robust, Compact PACs



APAX-5520/5620 series controllers offer a compact size without fans. These controllers have no rotating parts, helping further increase system reliability. APAX-5520/5620 features a VGA interface, enabling local displays, and its RS-485 and LAN ports offer communication ability with Modbus protocol. Internal CF slot and battery backup RAM can be used for data storage. These features make APAX-5520/5620 as compact and robust as a PLC, but with enhanced displays, connectivity, and storage.

Scalable Systems with Remote I/O



For different fieldbus or real-time Ethernet networks, such as Modbus, Ethernet/IP, Profinet etc, APAX series offers different kinds of couplers for communication. Any controller or computer in the same network can access APAX I/O modules through the coupler. Not having to change I/O modules for different fieldbus or real-time Ethernet networks helps ensuring current I/O modules' investment for future demands. These couplers feature daisy-chain design, making installation easier.





Real-time Local Bus



APAX I/O local bus adopts real-time I/O access methodology to ensure deterministic control with real-time performance. Contributed by the dedicated Digital Signal Processor (DSP) which handles I/O data process without controller's CPU resource, the I/O scan rate can be maintained within 1 ms, offering time deterministic I/O. The I/O processing is running on the back-end, and controller's CPU and DSP can share data through built-in dual port RAM. All these deliver real-time performance regardless of the number of I/O points. Programmers can concentrate on their application program development, and APAX system can perform real-time I/O access automatically.

User-friendly Designs



▶ Hot Swappable, High Density I/O Modules

APAX I/O modules can communicate and obtain power through backplanes. APAX I/O modules are hot swappable, allowing them removed from or inserted on the backplane, even when the system is powered-on. Operator can replace specific I/O modules without shutting down the whole system. This significantly saves system maintenance costs.



Clamp Type Terminal Blocks

All APAX I/O modules offer detachable clamp type terminal blocks for I/O wiring. Compared to traditional screw type terminal blocks, clamp type terminal blocks can save installation time (up to 75%), and doesn't require the connection to be checked or retightened. They also have higher resistance to shock and vibration.



Easily Identifiable Modules

The front-side ID switch enables operator to change the module ID number. The power LED not only displays module power status, but also performs self diagnostic functionality. All digital modules offer channel status LED. Inserting the terminal block on the wrong module may cause module damaged. Matching the terminal block and front label with the same color can prevent from this.



Writable Labels with Wiring Information

For all I/O modules, a pluggable label gives operators the ability to write important notes on it, like channel information. The opposite side shows the wiring diagram, so operators can refer to it for wiring. This label provides convenience for maintenance and operation.





System Selections

Unique and Dedicated System with Dual Controllers

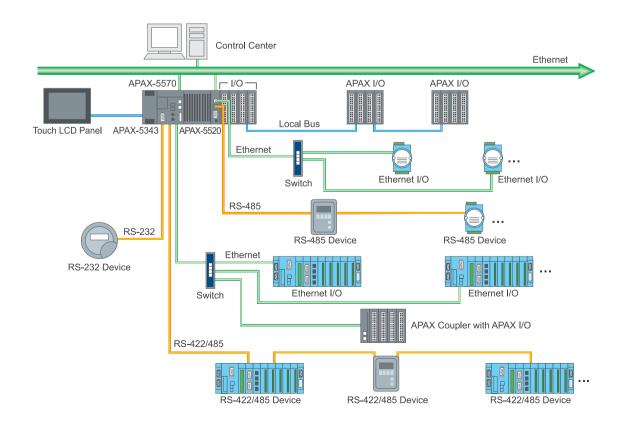


APAX series features unique system architecture, two individual controllers executing different tasks, integrated into one platform. One controller focuses on I/O control processing, while the other controller possesses high computing performance to be responsible for tasks like database, HMI/SCADA software, recipes, communication, storage, vision processing, and more.

For example, the APAX-5570 can be one controller delivering powerful computing ability and sufficient resources to execute all other tasks except I/O processing. Another controller could be the APAX-5520, concentrating on I/O control. For many control applications, I/O control is critical, and this dual controller architecture offers excellent reliability and efficiency. Regardless of what happens on the APAX-5570 (even if the operating system crashes), I/O control process is still secure.

Any application running on APAX-5570, such as HMI/SCADA software, can access data from APAX-5520 through Modbus protocol. HMI/SCADA software which supports Modbus client can link to Modbus server on APAX-5520 to get data. Advantech offers related libraries for programmers. This can save a lot of development time for communication.

System Diagram



Seliable Control System with Backup Technology

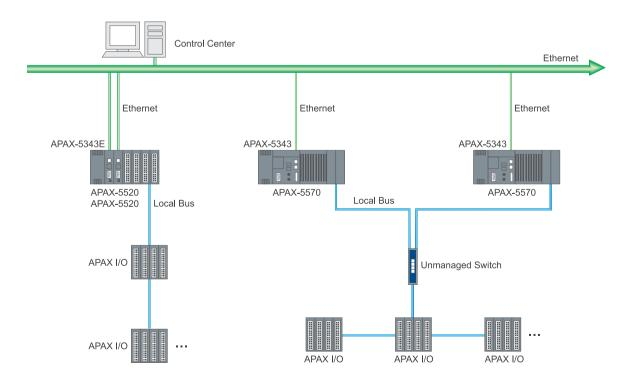


The APAX series delivers system backup functionality to significantly decrease the risk that the system will fail when the controller crashes. To leverage this, two controllers with the same control program are installed in one system. After both controllers' backup function is enabled, APAX system will automatically delegate one controller as the master controller.

The master controller will run the control program to execute the control process, while another controller (the backup controller) is put on standby. The master controller periodically sends live messages to the backup controller. If the backup controller does not receive a message from the master controller, it will automatically become the master controller and restart the control process.

If the master controller is switched, it means there was an error happening on the previous master controller. Therefore, engineers can repair or change the previous master controller and re-enable it as the backup controller. Then if the new master controller fails, the new backup controller will automatically take over the control once again. This mechanism ensures the control system will continuously run the control process.

System Diagram







Selection Guide

APAX-5000 Controllers

Vertrieb durch

AMC – Analytik & Messtechnik GmbH Chemnitz

 Heinrich-Lorenz-Str. 55
 Tel.: +49/371/38388-0

 09120 Chemnitz
 Fax: +49/371/38388-99

 E-Mail: info@amc-systeme.de
 Web: www.amc-systeme.de









NEW

System		APAX-5520	APAX-5620	APAX-5570/5571	APAX-6572			
CPU		Marvel XScale P	Marvel XScale PXA270 520 MHz		Intel Atom D510 1.66 GHz			
Memory		Flash 32 MB, S	SDRAM 64MB	512 MB DDR2 DRAM	2 GB DDR2 DRAM			
Storage		1 x CF	slot	1 x SD card slot	1 x CF slot (internal)			
ocal Display		VG	iA	DVI-I	VGA			
JSB Ports		1 x US	SB 1.1	4 x USB 2.0	4 x USB 2.0			
udio		-		Mic in, Line out	Mic in, Line in, Line out			
Cooling System		Fanl	ess	APAX-5570: Fanless APAX-5571: With Fan	Fanless			
Power Input		18 ~ 3	0 V _{DC}	18 ~ 30 V _{DC}	9 ~ 36 V _{DC}			
Diagnostics LED			Power, Battery, Run, Error		Power, IDE, LAN, Serial			
Real-time Clock				Yes				
Vatchdog Timer				Yes				
Control Software		C/C+-		or C and .NET programming environ Logic programming tool	ment			
ocal Real-time I/	O Modules		32 (max.)*					
igital I/O Points		2048 (max.)						
nalog I/O points			512	(max.)				
	LAN Ports	1	2	2	3			
communication Ethernet)	Speed	10/100 Mbps		10/100/1000 Mbps	10/100/1000 Mbps			
za lorriot,	Protocol		Modbu					
	COM 1	RS-485	RS-485	RS-232	RS-232/422/485			
	COM 2	-	RS-485	RS-422/485	RS-232/422/485			
Communication Serial)	COM 3	-	-	-	-			
,	CAN Bus	-	2	-	-			
	Protocol		Modbus/RTU, CAN	open (APAX-5620 only)				
solation	Communication	2500 V _{DC} (RS-485)	$2500 V_{DC}$ (CAN & RS-485)	2500 V_{DC} (RS-422/485 only)	-			
	Operating Temperature (when mounted vertically)		-10 ~ 55°C		-10 ~ 50°C			
	Storage Temperature		-40	~ 70°C				
Environment	Relative Humidity							
	Vibration Protection	IEC 60068-2-6 1 Grms @ 5 ~ 500 Hz 2 G @ 5 ~ 500 Hz (S	(Random, operating)	IEC 60068-2-64/2-6: 2 Grms @ 5 ~ 500 Hz (Random, operating) 2 G @ 5 ~ 500 Hz (Sine, non-operating)	IEC 60068-2-64: 2 Grms @ 5 ~ 500 Hz (Random, operating)			
	Shock Protection	IEC 60068-2-27: 2	0 G @ wall mount	IEC 60068-2-27: 30 G @ wall mount	IEC 60068-2-27: 50 G @ wall mount			
Power Supply Mo	dule (Optional)	APAX-	5343E	APAX-5343	PWR-244			

^{*}APAX DI/O modules can use ID numbers 0 ~ 31, while AI/O modules and counter modules can only use ID numbers 0 ~ 15





APAX-5000 I/O Modules











Module Name		APAX-5013	APAX-5017	APAX-5017H	APAX-5018	APAX-5028
Description		8-ch RTD Module	12-ch Al Module	12-ch High Speed Al Module	12-ch Thermocouple Module	8-ch AO Module
	Al Channels	8	12	12	12	-
	Input Type*	RTD (2-wire or 3-wire)	V, mV, mA	V, mV, mA	V, mV, mA, Thermocouple	-
	Sampling Rate (Samples/second)	50 Hz filter: 8 (Total**) 60 Hz filter: 10 (Total**)	12 (Total**)	1000 (per channel)	12 (Total**)	-
	Input Resolution	16-bit	16-bit (voltage) 14 ~ 15-bit (current)	12-bit	16-bit (voltage) 14 ~ 15-bit (current, thermocouple)	-
Analog Input	Input Accuracy	±0.1 % of FSR	(0 /	± 0.1 % of FSR (Voltage) ± 0.2 % of FSR (Current)	(0 /	-
n pac	Voltage Input	-	±150 mV, ±500 mV, ±1 V, ±5 V, ±10 V	0 ~ 500 mV, ±10 V, 0 ~ 10 V	±50 mV, ±100 mV, ±500 mV, ±1 V, ±2.5 V	-
	Current Input	-	±20 mA, 0 ~ 20 mA, 4 ~ 20 mA	0 ~ 20 mA, 4 ~ 20 mA	±20 mA, 0 ~ 20 mA, 4 ~ 20 mA	-
	Direct Sensor Input	RTD (Pt-100, Pt-200, Pt-500, Pt-1000, Balco, Ni 518)	-	-	Thermocouple (Type J, K, T, E, R, S, B)	-
	Wire Burnout Detection	All RTD range	4 ~ 20 mA	4 ~ 20 mA	4 ~ 20 mA and all Thermocouple range	-
	AO Channels	-	-	-	-	8
	Output Type*	-	-		-	V, mA
	Output Resolution	-	-	-	-	14-bit
	Output Accuracy	-	-	-	-	±0.1 % of FSR
Analog	Output Slew Rate	-	-	-	-	$0.7 V_{DC}/\mu s$ (per channel)
Output	Voltage Output	-	-	-	-	±2.5 V, ±5 V, ±10 V, 0 ~ 2.5 V, 0 ~ 5 V, 0 ~ 10 V
	Current Output	-	-	-	-	0 ~ 20 mA, 4 ~ 20 mA
	Short Circuit Protection	-	-	-	-	Yes
	Fail Safe Value	-	-	-	-	Yes
	Weight	170 g	170 g	175 g	170 g	175 g
	Operating Temperatrure		-10 ~	tically)		
	Storage Temperature			-40 ~ 85°C		
	Relative Humidity (non-condensing)			5 ~ 95%		
General	Power Consumption (typical)	2.5 W @ 24 V _{DC}	4 W @ 24 V _{DC}	3.5 W @ 24 V _{DC}	3.5 W @ 24 V _{DC}	3.5 W @ 24 V _{DC}
	Isolation between channels and backplane			2500 V _{DC}		
	Power Supply Module (optional)			APAX-5343E		
user manual		online	online	online	online	online

^{*}Each cahnnel can be configured with different type and range **Sampling rate value depends on used channel number.

Example: Using 6 channels on APAX-5017, sampling rate for each used channel will be 12/6 = 2 samples/second.

Selection Guide

APAX-5000 I/O Modules

AMC – Analytik & Messtechnik GmbH Chemnitz

Heinrich-Lorenz-Str. 55 Tel.: +49/371/38388-0 09120 Chemnitz Fax: +49/371/38388-99 E-Mail: info@amc-systeme.de Web: www.amc-systeme.de













E-Mail: info@amc-sys	eme.de Web: www.amc-systeme.de			U.S.			
Module Name		APAX-5040	APAX-5045	APAX-5046	APAX-5060	APAX-5080	APAX-5082
Description		24-ch DI Module	24-ch DI/O Module	24-ch DO Module	12-ch Relay Module	4/8-ch Counter Module	8-ch Pulse Width Modulation Module
	DI Channels	24	12	-	-	4	6
	Input Type	Sink or Source Load	Sink or Source Load	-	-	Source Load	Sink or Source Load (Wet Contact)
	Rated Input Voltage	$24 V_{DC}$	$24 V_{DC}$	-	-	24 V _{DC}	-
Digital Input	Input Voltage Range (signal "0")	-5 ~ 5 V _{DC}	-5 ~ 5 V _{DC}	-	-	0 ~ 3 V _{DC}	-5 ~ 5 V _{DC}
	Input Voltage Range (signal "1")	$15 \sim 30 \text{ V}_{DC}$ $-15 \sim -30 \text{ V}_{DC}$	$15 \sim 30 V_{DC}$ $-15 \sim -30 V_{DC}$	-	-	10 ~ 30 V _{DC}	$15 \sim 30 V_{DC}$ $-15 \sim -30 V_{DC}$
	Rated Input Current	4.4 mA (typical)	4.4 mA (typical)	-	-	10 mA (typical)	7.3 mA
	Input Filter	3 ms	3 ms	-	-	3 ms	3 ms
	Over Voltage Protection	Yes	Yes	-	-	Yes	-
	Channels	-	-	-	-	4 or 8 (depends on mode)	8
	Rated Input Voltage	-	-	-	-	$24 V_{DC}$	Output Voltage Range: 8 ~ 35 V _{DC}
	Input Voltage Range (signal "0")	-	-	-	-	0 ~ 3 V _{DC}	-
	Input Voltage Range (signal "1")	-	-	-	-	10 ~ 30 V _{DC}	-
Counter Input/ Pulse Width Output	Current	-	-	-	-	Rated Input Current (signal *1): 5 ~ 15 mA (typical)	Normal Output Current: 0.5A (per channel)
	Counting Range	-	-	-	-	32-bit + 1-bit overflow/underflow	-
	Counter Frequency	-	-	-	-	Counter Frequency: 1 MHz (max.)	Pulse Frequency: 0 ~ 30kHz
	Counter Gate and Alarm Function	-	-	-	-	Yes	-
	Over Voltage Protection	-	-	-	-	Yes	-
	DO Channels	-	12	24	12	4	6
	Output Type	-	Sink	Sink	Relay (Form A, SPST)	Sink	Sink
	Rated Output Voltage	·	24 V _{DC}	$24 V_{DC}$	$250~V_{AC},~30~V_{DC}$	24 V _{DC}	8 ~ 35 V _{DC}
Digital Output	Rated Output Current (signal "1")	-	0.5 A	0.5 A	5 A	0.5 A	0.5 A (per channel)
	Short Circuit Protection	-	Yes	Yes	-	Yes	-
	Thermal Shutdown Protection	-	Yes	Yes	-	Yes	-
	Weight	160 g	165 g	165 g	195 g	170 g	165 g
	Operating Temperatrure			-10 ~ 60°C (when	mounted vertically)		
	Storage Temperature			-40 ~ 85°C			-40 ~ 70° C
	Relative Humidity (non- condensing)			5 ~	95%		
General	Power Consumption (typical)	2 W @ 24 V _{DC}	2.5 W @ 24 V _{DC}	2.5 W @ 24 V _{DC}	2 W @ 24 V _{DC}	2.5 W @ 24 V _{DC}	2.5 W @ 24 V _{DC}
	Isolation between channels and backplane			2500	O V _{DC}		
	Channel Status LED			Yes (per	channel)		
	Fail Safe Value	-	Yes (DO channel)	Yes	Yes	Yes (DO channel)	Yes
	Power Supply Module (optional)			APAX-	5343E		

Overview

ADAM-5000 Series





The ADAM-5000 series are suitable for basic and midlevel applications, and are designed to acquire data, and to monitor & control processes through multichannel I/O modules. Each system consists of two modular components, the system kernel (main unit) and the I/O modules. Each system is capable of handling up to four I/O module-s. The ADAM-5550, ADAM-5510E/TCP, ADAM-5510E, ADAM-5000/TCP and ADAM-5000E are capable of handling up to eight I/O modules. Depending on the layout and the number of I/O points

Depending on the layout and the number of I/O points required, you can configure an optimum system to suit your applications.

8-slot PAC


ADAM-5550KW is designed for control tasks which need industrial PC computing performance with a PLC form factor and I/O module design.



PC-based Controllers


■ ADAM-5510 series offers 2 kinds of options, one is Ethernet-based and the other is RS-485 based.

Ethernet based



Note: Advantech also provides optional SoftLogic controller modules

RS-485 based



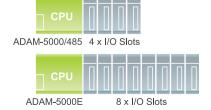
Remote I/O Systems

■ Based on popular fieldbus data communication structure such as RS-485 & Modbus, ADAM-5000 series offers two different DA&C systems that allow field I/O devices to easily connect to PC network applications.

Ethernet based



RS-485 based





Selection Guide

ADAM-5000 Controllers



AMC – Analytik & Messtechnik GmbH Chemnitz

Heinrich-Lorenz-Str. 55 Tel.: +49/371/38388-0 09120 Chemnitz Fax: +49/371/38388-9 E-Mail: info@amc-systeme.de Web: www.amc-systeme.de











System	ADAM-5510	ADAM-5510E	ADAM-5510/TCP	ADAM-5510E/TCP	ADAM-5560CE/KW			
Description	4-slot PC-based Controller with RS-485 (ADAM-5510M)	8-slot PC-based Controller with RS-485	4-slot PC-based Controller with Ethernet (ADAM-5510/TCP)	8-slot PC-based Controller with Ethernet (ADAM-5510E/TCP)	7-slot PC-based Controller with Intel Atom CPU (ADAM-5560CE)			
Doonplion	4-slot SoftLogic Controller with RS-485 (ADAM-5510KW)	(ADAM-5510E)	4-slot SoftLogic Controller with Ethernet (ADAM-5510KW/TCP)	8-slot SoftLogic Controller with Ethernet (ADAM-5510EKW/TP)	7-slot Micro PAC with Intel Atom CPU (ADAM-5560KW)			
CPU		80	0188		Intel Atom Z510P			
RAM		64	0 KB		1 GB DDR2 SDRAM			
Flash ROM		25	6 KB		-			
Flash Memory		25	6 KB		-			
Flash Disk		1	MB		-			
OS		RON	M-DOS		WinCE 5.0			
Control Software	.NET Class Libraries (ADAM-5510M) KW MultiProg (ADAM-5510KW)	.NET Class Libraries (ADAM-5510E)	.NET Class Libraries (ADAM-5510/TCP) KW MultiProg (ADAM-5510KW/TCP)	.NET Class Libraries (ADAM-5510E/TCP) KW MulitProg (ADAM-5510EKW/TP)	eVC and .NET Class Libraries (ADAM-5560CE) KW MulitProg and ProConOS (ADAM-5560KW)			
Real-time Clock			Yes					
Watchdog Timer			Yes					
COM1	RS-232	RS-232/485	RS-232	RS-232/RS-485	RS-232/485			
COM2			RS-485					
COM3 (Programming)		RS-232 (T	X, RX, GND)	RS-232/485				
COM4			RS-232/485					
/O Slots	4	8	4	8	7			
Power Consumption Isolation		4	4W		17W			
Communication		2,500 V∞ (C	COM2 RS-485)		(COM2 RS-485) 1,500 Vpc (COM1, COM3, COM4 RS-485)			
Communication Power			3,000 VDC					
I/O Module			3,000 Vdc					
Diagnosis								
Status Display		Power, CPU, Com	nmunication, Battery		Power, User Defined			
Self Test			Yes, while on					
Software Diagnosis			Yes					
Communication								
Network	RS-23			t (RJ-45)	Ethernet (2 x RJ-45)			
Speeds	1,200 bps ~	· ·) Mbps	10/100 Mbps			
Max. Distance	4,000 fee	,	150) m	150 m			
Data Format	N, 8,		- 256 for Ethernet,	256 for Ethernet,	256 for Ethernet,			
Max. Nodes	32	32	32 for RS-485 User Defined,	32 for RS-485 User Defined,	32 for RS-485			
Protocols	User Defined, Modbus/RTU	User Defined, Modbus/RTU	Modbus/RTU, Modbus/TCP	Modbus/RTU, Modbus/TCP	Modbus/RTU, Modbus			
Remote I/O								
Power Requirements	+10 ~ +30 Vcc							
Environment								
Operating Temperature		-10 ~ 70°C	(14 ~ 158°F)		0 ~ 55°C (32 ~ 131°F)			
Storage Temperature			-25 ~ 85°C (-13 ~ 185°F)				
Humidity			5 ~ 95%					





Controller Support Table

Vertrieb durch

AMC – Analytik & Messtechnik GmbH Chemnitz

Туре			PAC			PC-based Controlle	
		ADAM-5560KW	ADAM-5510KW ADAM-5510EKW	ADAM-5510KW/TCP ADAM-5510EKW/TP	ADAM-5560CE	ADAM-5510/TCP ADAM-5510E/TCP	ADAM-5510M ADAM-5510E
Function	I/O Module	7-slot Micro PAC with Intel Atom CPU	4/8-slot Softlogic Controller w/ RS-485	4/8-slot Softlogic Controller w/ Ethernet	7-slot PC-based Controller with Intel Atom CPU	4/8-slot PC-based Controller with Ethernet	4/8-slot PC-based Controller with RS-485
	ADAM-5013	•	•	•	•	•	•
Analog Input	ADAM-5017P	•	-	-	•	•	•
(AI)	ADAM-5017UH	•	-	-	•	•	•
	ADAM-5018P	•	-	-	•	•	•
Analog Output (AO)	ADAM-5024	•	•	•	•	•	•
Digital Input	ADAM-5051S	•	•	•	•	•	•
(DI)	ADAM-5053S	•	-	-	•	-	-
	ADAM-5056S	•	•	•	•	•	•
Digital Output (DO)	ADAM-5056SO	•	•	•	•	•	•
	ADAM-5057S	•	-	-	•	-	-
Digital I/O	ADAM-5055S	•	•	•	•	•	•
Relay	ADAM-5068	•	•	•	•	•	•
Output	ADAM-5069	•	•	•	•	•	•
Counter/	ADAM-5080	-	•	•	-	•	•
Frequency	ADAM-5081	•	-	-	•	•	•
	ADAM-5090	-	•	•	-	•	•
Comm.	ADAM-5091	•	-	-	•	-	-
	ADAM-5095	•	-	-	•	-	-
Motion	ADAM-5202	•	-	-	•	-	-
WOUGH	ADAM-5240	•	-	-	•	-	-
SD	ADAM-5030	•	-	-	•	-	-





Selection Guide

ADAM-5000 Remote I/O Systems

AMC – Analytik & Messtechnik GmbH Chemnitz

Heinrich-Lorenz-Str. 55 Tel.: +49/371/38388-0 09120 Chemnitz Fax: +49/371/38389-9 E-Mail: info@amcsysteme.de Web: www.amc-systeme.de









	ADAM-5000/485	ADAM-5000E	ADAM-5000L/TCP	ADAM-5000/TCP
Description	4-slot Distributed DA&C System for RS-485	8-slot Distributed DA&C System for RS-485	4-slot Distributed DA&C System for Ethernet	8-slot Distributed DA&C System for Ethernet
CPU	80188	80188	RISC	RISC
RAM	-	-	4 N	MB
Flash ROM (User AP)	-	-	512	KB
OS	-	-	Real-ti	me OS
Control Software		.NET Clas	ss Libraries	
Watchdog Timer		Ye	es	
COM1/COM2)	RS-485	RS-485	RS-485 ((Modbus)
COM3 (Programming)	TX, R)	K, GND	-	-
I/O Slots	4	8	4	4
Power Consumption	3	W	4.0 W	5.0 W
Isolation				
Communication	2,500 Vpc	3,000 Vpc	RS-485: Ethernet:	
Communication Power		3,000	0 Vdc	
I/O Module		3,000	0 Vdc	
Diagnosis				
Status Display	Power, CPU, C	Communication	Power, CPU, Error Diag	nostic, Communication
Self Test		Yes, w	hile on	
Software Diagnosis		Ye	es	
Communication				
Interface	RS-232/485 (2-wire)	RS-232/485 (2-wire)	Ethe	ernet
Speeds (bps)	1,200, 2,400, 4,800, 9,600, 192 K, 38.4 K, 57.6 K, 115.2 K	1,200, 2,400, 4,800, 9,600, 19.2 K, 38.4 K, 57.6 K, 115.2K	10 M,	100 M
Max. Distance	4,000 feet (1.2 km)	4,000 feet (1.2 km)	100 m witho	out repeater
Data Format	Advantech protocol: N, 8, 1 Modbus protocol: N, 8, 1 N, 8, 2 E, 8, 1 O, 8, 1	Advantech protocol: N, 8, 1 Modbus protocol: N, 8, 1 N, 8, 2 E, 8, 1	TCF	P/IP
Max. Nodes	128	128	Depend on	IP address
Protocols	ADAM ASCII/Modbus Protocol	ADAM ASCII/Modbus Protocol	Modbu	us/TCP
Remote I/O	-	-	20 nodes Mo	dbus devices
Power Requirements		+10 ~ +	+30 VDC	
Environment				
Operating Temperature		-10 ~ 70°C ((14 ~ 158°F)	
Storage Temperature			(-13 ~ 185°F)	
Humidity		5~9	95%	





Remote I/O System Support Table

Vertrieb durch

AMC – Analytik & Messtechnik GmbH Chemnitz

 Heinrich-Lorenz-Str. 55
 Tel.: +49/371/38388-0

 09120 Chemnitz
 Fax: +49/371/38388-99

 E-Mail: info@amc-systeme.de
 Web: www.amc-systeme.de

Remote I/O	System		ADAM-5000/485	ADAM-5000E	ADAM-5000L/TCP	ADAM-5000/TCP
Function	I/O Module	Description	4-slot Distributed DA&C for RS-485	8-slot Distributed DA&C for RS-485	4-slot Distributed DA&C for Ethernet	8-slot Distributed DA&C for Ethernet
	ADAM-5013	3-ch RTD Input	•	•	•	•
	ADAM-5017	8-ch Al	•	•	•	•
	ADAM-5017P	8-ch Al w/ Independent Input Range	•	•	•	•
Analog Input (AI)	ADAM-5017H	8-ch high Speed (1K) Al	•	•	•	•
F - ()	ADAM-5017UH	8-ch Ultra high Speed (200K) AI	•	•	•	•
	ADAM-5018	7-ch Thermocouple Input	•	•	•	•
	ADAM-5018P	7-ch Thermocouple Input w/ Independent Input Range	•	•	•	•
Analog Output (AO)	ADAM-5024	4-ch AO	•	•	•	•
	ADAM-5051	16-ch DI	•	•	•	•
Digital	ADAM-5051D	16-ch DI w/ LED	•	•	•	•
Input (DI)	ADAM-5051S	16-ch Isolated DI w/ LED	•	•	•	•
	ADAM-5052	8-ch Isolated DI w/ LED	•	•	•	•
	ADAM-5056	16-ch DO	•	•	•	•
Digital	ADAM-5056D	16-ch DO w/ LED	•	•	•	•
Output (DO)	ADAM-5056S	16-ch Isolated DO w/ LED	•	•	•	•
	ADAM-5056SO	16-ch Source Type Isolated DO w/ LED	•	•	•	•
	ADAM-5050	16-ch Universal Digital I/O	•	•	•	•
Digital I/O	ADAM-5055S	16-ch Isolated Digital I/O w/ LED	•	•	•	•
	ADAM-5060	6-ch Relay Output	•	•	•	•
Relay Output	ADAM-5068	8-ch Relay Output	•	•	•	•
	ADAM-5069	8-ch Power Relay Output w/ LED	•	•	•	•
Counter/	ADAM-5080	4-ch Counter/Frequency	•	•	•	•
Frequency	ADAM-5081	4-ch High Speed Counter/ Frequency	•	•	•	•





Selection Guide

ADAM-5000 I/O Modules





Module		ADAM- 5013	ADAM- 5017	ADAM- 5017P	ADAM- 5017UH	ADAM- 5018	ADAM- 5018P	ADAM- 5024	ADAM- 5050	ADAM-5051/ ADAM-5051D/ ADAM-5051S	ADAM- 5052	ADAM- 5053S
	Resolution	16 bit	16 bit	16 bit	12 bit	16 bit	16 bit	-	-	-	-	-
	Input Channel	3	8	8	8	7	7	-	-	-	-	-
	Sampling Rate	10	10	10	200K	10	10	-	-	-	-	-
Analog Input (AI)	Voltage Input	-	±150 mV ±500 mV ±1 V ±5 V ±10 V	±150 mV ±500 mV ±15 V ±10 V ±5 V ±1 V 0 ~ 150 mV 0 ~ 500 mV 0 ~ 1 V 0 ~ 5 V 0 ~ 15 V	±10 V 0 ~ 10 V	±15 mV ±50 mV ±100 mV ±500 mV ±1 V ±2.5 V	±15 mV ±50 mV ±100 mV ±500 mV ±1 V ±2.5 V	-	-	-	-	-
	Current Input	-	±20 mA	±20 mA, 4 ~20 mA	0 ~ 20 mA 4 ~ 20 mA	±20 mA	4 ~ 20 mA	-	-	-	-	-
	Direct Sensor Input	Pt or Ni RTD	-	-	-	J, K, T, E, R, S, B	J, K, T, E,R, S, B	-	-	-	-	-
	Resolution	-	-	-	-	-	-	12 bit	-	-	-	-
Analog Output	Voltage Output	-	-	-	-	-	-	0 ~ 10 V	-	-	-	-
(AO)	Current Output	-	-	-	-	-	-	0 ~ 20 mA 4 ~ 20 mA	-	-	-	
Digital I/	Digital Input Channels	-	-	-	-	-	-	-	16 DI/O (bit-wise	16/ 16 with LED/ 16 with LED	-	32
0	Digital Output Channels	-	-	-	-	-	-	-	selectable)	-	8	-
Isolation		3,000 VDC	3,000 Vpc	3,000 VDC	3,000 Vpc	3,000 Vpc	3,000 VDC	3,000 VDC	-	2,500 V _{DC} (5051S)	5,000 VRMS	2,500 VDC







Module		ADAM- 5055S	ADAM- 5056/ ADAM- 5056D	ADAM- 5056S/ ADAM- 5056SO	ADAM- 5057S	ADAM- 5060	ADAM- 5068	ADAM- 5069	ADAM- 5080	ADAM- 5081	ADAM- 5090/ ADAM- 5091	ADAM- 5095
Digital I/	Digital Input Channels	8 w/LED	-	-	-	-	-	-	-	-	-	-
	Digital Output Channels	8 w/LED	16 w/ LED (5056D)	16 w/ LED	32	6 relay (2 form A/ 4 form C)	8 relay (8 form A)	8 power relay (form A)	-	-	-	-
	Channels	-	-	-	-	-	-	-	4	8	-	2
Counter (32-bit)	Input Frequency	-	-	-	-	-	-	-	5000 Hz (max)	5 Hz ~ 1 MHz max. (frequency mode) 1 MHz max. (counter mode)	-	-
	Mode	-	-	-	-	-	-	-	Frequency, Up/Down Counter, Bi-direction Counter	Frequency, Up/Down, Bi-direction, up, A/B Phase, Counter	-	-
CONANA	Channels	-	-	-	-	-	-	-	-	-	4	-
COMM.	Type	-	-	-	-	-	-	-	-	-	RS-232	CAN
Isolation		2,500 Vdc	-	2,500 VDC	2,500 VDC	-	-	4,000 V _{RMS}	1,000 V _{RMS}	2,500 Vpc	-	1,000 VDC

ADAM-5000 Motion

Module		ADAM-5202	ADAM-5240	ADAM-5030
	Number of Axes	-	4	-
Axes	Linear Interpolation	-	V	-
	2-Axis Circle Interpolation	-	V	-
	Encoder Channels	-	4	-
	Limit Switch Input Channel	-	8	-
	Home Input Channel	-	4	-
	Emergency Stop Input Channel	-	1	-
	Slow Down Limit Switch	-	8	-
Advanced Functions	General Purpose DI Channel	-	-	-
-unctions	Servo On Output Channel	-	4	-
	General Purpose DO Channel	-	4	-
	Position Compare Event	-	V	-
	Remote Motion	V	-	-
	Remote I/O	V	-	-
	Board ID	-	-	-
Connectors	6	4 x RJ-45,	100-PinSCSI-II	-
Viring Boa	rd	-	ADAM-3952	-
Remote Sla	ave Module	AMAX-2752SY/2754SY/2756SY AMAX-2241/2242/2243	-	-
	Type	-	-	SD (Secure Digital Card)
Storage	Channel	-	-	2
	Size		-	2 GB (Max)
JSB	Туре	-	-	V2.0 (compliant)
000	Channel	-	-	2
Supported	Controller		ADAM-5550KW	





Overview

Motion Control I/O Modules





Advantech's AMAX series is decentralized motion control master and slave modules. While the master module is kept in the host controller, the slave modules can be distributed so that they are next to motor drivers on the factory floor. The distance between a master card and its slave module can be up to 100 meters, and this distance is covered with a low-cost Cat 5 network cable. In addition to saving wiring costs, debugging and maintenance is also simplified.

Motion Solutions

Advantech offers three form factors with different processors and two kinds of programming tools, one is SoftLogic (KW solution) and the other is API (.Net class library solution) to meet the different requirements of motion control applications.

Advantech also has a series of slave modules, AMAX-2000 series, which includes digital input/output slave modules (AMAX-2750SY series) and AMONet motion slave modules (AMAX-2240 series).

Solution 1:

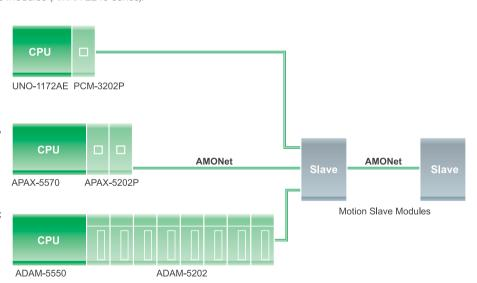
UNO-1172AE(Fanless design, Intel Atom CPU), plus motion control I/O modules

Solution 2:

APAX-5570 + APAX-5202P (PLC form factor, Intel Celeron M CPU, and 2-port AMONet Master Module), plus motion control I/O modules

Solution 3:

ADAM-5550 + ADAM-5202 (PLC form factor, GX2 CPU, 2-port AMONet Master Module), plus motion control I/O modules



Controller & Motion Control Devices

Controller	UNO-1172AE	APAX-5570	APAX-6572	ADAM-5550
SoftLogic (KW)	-	-	-	ADAM-5550KW
API (.Net class library solution)	Windows Embedded Standard	APAX-5570XPE	APAX-6572WES	ADAM-5550CE
Motion Module	PCM-3202P	APAX-5202P	APAX-5202P	ADAM-5202





Selection Guide

Motion Slave Modules









Module Description		AMAX-2241/PMA	AMAX-2242/J2S	AMAX-2243/YS2	
		4-axis AMONet Motion Slave Module for Panasonic Minas A	4-axis AMONet Motion Slave Module for Mitsubishi MR-J2S	4-axis AMONet Motion Slave Module for Yaskawa Sigma-II	
	Number of Axes	4	4	4	
Axes	Linear Interpolation	V	V	V	
, 1,100	2-axis Circle Intepolation	V	V	V	
	Encoder Channels	4	4	4	
	Limit Switch Input Channels	8	8	8	
	Home Input Channels	4	4	4	
Advanced Functions	Emergency Stop Input Channels	1	1	1	
	Servo On Output Channels	4	4	4	
	BoardID Switch	V	V	V	
	Position Compare Event	V	V	V	
Servo Driver	Panasonic Minas A	4	~	~	
	Mitsubishi MR-J2S	~	4	~	
	Yaskawa Sigma-II	~	~	4	
Connectors		4 x 50-pin SCSI	8 x 20-pin SCSI	4 x 50-pin SCSI	
Connectors		1 x 40-pin Terminal	1 x 40-pin Terminal	1 x 40-pin Terminal	

Digital I/O Slave Modules







Module			AMAX-2752SY	AMAX-2754SY	AMAX-2756SY
Description		32-ch Isolated Digital Input AMONet Module	32-ch Isolated Digital Output AMONet Module	16/16-ch Isolated Digital I/O AMONet Module	
		Channels	32	~	16
	Input	Isolation Voltage	2500 V pc	W.	2500 Vpc
		Input Range	Dry Contact	~	Dry Contact
Isolated DI/O		Channels	~	32	16
		Isolation Voltage	~	2500 Vpc	2500 Vpc
	Output	Output Range	~	5~30 Vpc	5~30 Vpc
		Max. Sink Current	~	150 mA	150 mA
	Change of State		V	~	V
Advanced Function	BoardID Switch		V	V	V
Advanced Function	Output Status Read Back		~	~	V
	Dry Contact		V	V	V
Connectors		2 x RJ45 2 x 40-pin Terminal	2 x RJ45 2 x 40-pin Terminal	2 x RJ45 2 x 40-pin Terminal	





SoftLogic Programming Software





KW MULTIPROG IEC-61131-3 SoftLogic Control Software

Key Features:

- Online program download
- Intuitive programming with a clear project structure
- Cross-compiling: FBD, LD and IL can be cross-compiled to each other


Introduction:

Advantech's PAC solution leverages KW Multiprog and ProConOS as the development tool and SoftLogic control kernel. Users can easily leverage the control know-how into different control platforms to meet versatile automation projects needs.

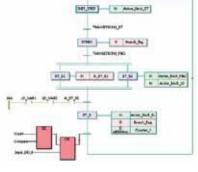
Multiprog supports all IEC 61131-3 programming languages. Depending on the task handled, your experience and company standards, you may choose one of the five standardized programming languages. You can easily achieve real-time performance without additional programing. Advantech's long-term experience in the automation industry guarantees you a sophisticated software product.

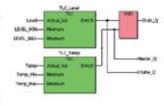
IEC-61131-3 Programming Languages

- Instruction List (IL) Structured Text (ST)
 - ext (ST) Sequential Function Chart (SFC)
- Function Block Diagram (FBD)

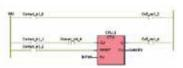









Ladder Diagram (LD)




Supports PLCopen Motion Control Function Blocks

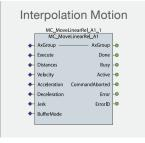
KW Multiprog also supports Motion Control Function Blocks for AMONet motion control modules which shall be applicable in the IEC 61131-3 languages with following factors in consideration:

- 1. Simplicity
- 2. Efficiency
- 3. Consistency
- 4. Universality
- 5. Flexibility
- 6. Completeness













PC-based Programming Software

Vertrieb durch

AMC – Analytik & Messtechnik GmbH Chemnitz

Heinrich-Lorenz-Str. 55 Tel.: +49/371/38388-0

Heinrich-Lorenz-Str. 55

09120 Chemnitz F
E-Mail: info@amc-systeme.de \

Fax: +49/3/1/38388-0 Fax: +49/371/38388-99 Web: www.amc-systeme.d



► C/C++ and .NET Class Libraries API for VC/C++ and .NET development environment

Key Features:

- Complete PC-based open platform
- Multiple built-in libraries for industrial tasks to shorten development time
- Various C/C++ and .NET examples for reference

Introduction:

APAX-5000 series offers a complete PC-based open platform with Application Programming Interface (API). With C/C++ libraries and .NET class libraries provided by Advantech, programmers can develop their own programs for industrial control and automation tasks, involving I/O control, communication, SQL and scheduling. Plenty of C/C++ and .NET examples save programmer learning time, helping save programmers' development and effort to shorten time to market.

HMI/SCADA Software



Advantech WebAccess Browser-based HMI/SCADA Software

Key Features:

- View, control, configure system remotely over Intranet or Internet using ordinary Web browser
- Supports vector-based graphics
- Use the open standard programming TCL, JScript or VB script

Introduction:

Advantech WebAccess is browser-based software package for human-machine interfaces (HMI) and supervisory control and data acquisition (SCADA). All the features found in conventional HMI and SCADA software packages are available in an ordinary browser including Animated Graphics Displays, Real-time Data Control, Trends, Alarms and Logs. WebAccess is based on standard Internet architecture, its basic components include SCADA Node, Project Node, Client and Thin Client.

Web-browser Client to View and Control



Using a standard Web browser, users can view and control automation equipment used in industrial, manufacturing, process and building automation systems. Data is displayed to users in real-time with dynamically updated graphics using full-motion animation.

Historical and Real-time Trending, Data Logging and Centralized Logs



Each tag is logged to a separate file on the SCADA node, and user can view the real-time and historical data from the historical trend. Besides, new tags can be added to a historical trend display without losing history of other tags. Real-time data, alarms and events from all nodes are logged to central ODBC database.

Scheduler and Report



The Scheduler provides control and changes setpoint status based on time and date. Lights, fans, and HVAC equipment are turned on and off based on the time, day of week and date. The Scheduler is also used in process control and manufacturing applications. All these schedule configurations can be modified remotely through Internet.





IC Packaging and Test Machine

Machine Automation

Integrated circuit (IC) packaging is the final stage of semiconductor device fabrication, followed by IC testing. In IC packaging and test machines, providing a total solution from wafer probes, manufacturing, packaging, and testing to module assembly is the key to success. One machine maker wanted to develop advanced process technology for IC manufacturing, including thermally enhanced packages, flip chip packages and wafer bumping. They teamed up with Advantech to create a total solution, enabling them to vertically link up activities across the manufacturing value

Vertrieb durch AMC - Analytik & Messterhnik GmhH Chemnitz Heinrich-Lorenz-Str. 55 Tel + +49/371/38388-0 Fax: +49/371/38388-99 Web: www.amc-systeme.de

09120 Chemnitz E-Mail: info@amc-systeme.de



System Requirements

The goal of this solution was to create a stable, high performance, information-enabled, and open control system with a robust computing controller and local operation interface. Advantech knew the key to this project was to integrate control, information processing, open networking interface and Microsoft Window Application together, and then fulfill user's optimization control requirements.

The requirements are:

- Multi close-loop temperature control Recipe & batch control
- Optimizing control parameter within each equipment
- Motion control
- Local operation

Project Implementation



UNO-1172AE PC-based Controller with Intel Atom CPU



APAX-5570XPE PC-based Controller with Intel Celeron M CPU



APAX-5520CE PC-based Controller with Marvel XScale CPU



APAX-5520KW Micro PAC with Marvel XScale CPU



APAX-5013 8-ch RTD Module



APAX-5028 8-ch Analog Output Module



APAX-5045 24-ch Digital Input/Output Module



APAX-5202P 2-port AMONet Master Module



AMAX-2241/PMA 4-axis AMONet

Slave Module for Panasonic Minas A





Tal · ±40/371/39399.0 Heinrich-Lorenz-Str. 55 09120 Chemnitz Fax: +49/371/38388-99
E-Mail: info@amc-systeme.de Web: www.amc-systeme.de

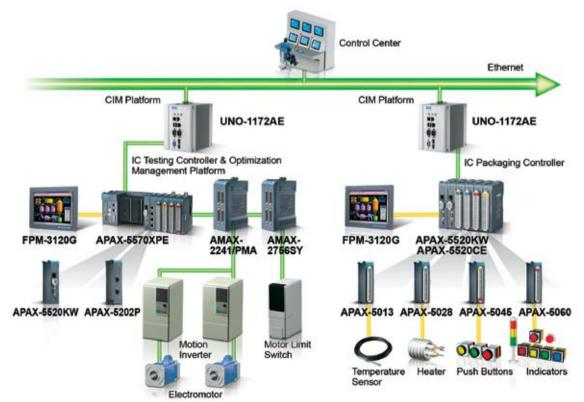
System Description

There are two systems for this application. For the IC packaging controller, Advantech PAC delivers a dual CPU architecture to execute different tasks. APAX-5520KW executes PID, sequence, batch and motion control. Another CPU module, APAX-5520CE with HMI software, provides animated displays and self diagnostic functions, which reduces labor intensity and helps increase production efficiency and quality. For the IC testing controller and optimization management platform, APAX-5570XPE connects to an HMI display (FPM-3120G touchscreen monitor here), which enables users to easily edit, modify, store and analyze the production data for fine tuning production parameters. These parameters are sent to the APAX-5520KW to perform production line optimization. This system supports a total integration solution to link to the ERP and machine makers' service center. Collecting all equipment system diagnostic information in the UNO-1172AE controller allows the machine maker to develop their own CIM software, with maintenance and production information that can respond to any situation.

Conclusion

This solution provided a complete, reliable, high performance and seamlessly integrated solution for the machine maker. The APAX system not only provided real-time control and operation, but also raw production data for analysis, statistics and management. Moreover, the versatile communication interface can easily integrate 3rd party devices and upload processed data to the supervisory level.

System Diagram







Weighing and Packaging Machine

Machine Automation

Automatic and highly accurate weighing & packaging machines are critical for many sectors, like pharmaceutical, medicine, food & beverage, jewelry, gold, silver, and more. After the weighing process, a conveyor system transports the material to the packaging system. In recent years, these automatic weighing & packing devices have started to include intelligent features such as flexible orders and more detailed production systems. One of Advantech's clients was looking to upgrade their weighing and packaging machinery with a powerful PAC to achieve high-precision driving with high-end capabilities.





System Requirements

In the past this customer had been using a PLC with a touchscreen, which was causing them a lot of problems, such as difficulty in integrating 3rd party weighing scales via communication interface, difficulty in PLC motion control and interlock control functions, and running out of memory for control and production parameters. They were looking for a powerful new PAC to realize easy expansion capabilities with simple secondary development to achieve high-precision driving with advanced features. Advantech's APAX-6571XPE and AMAX-2000 series were the ideal solution to integrate motion, networking & information processing functionality.

Project Implementation



FPM-3120G Industrial 12.1" SVGA Flat Panel Monitor



APAX-6572WES + APAX-5202P PC-based Controller with Atom CPU



AMAX-2242/J2S 4-axis AMONet Motion Slave Module for Mitsubishi MR-J2S



AMAX-2756SY 16/16-ch Isolated Digital Input/Output Slave Module



ADAM-4117 Robust 8-ch Analog Input Module with Modbus





AMC – Analytik & Messtechnik GmbH Chemnitz

Heinrich-Lorenz-Str. 55

Tal · ±40/371/39399.0 09120 Chemnitz Fax: +49/371/38388-99
E-Mail: info@amc-systeme.de Web: www.amc-systeme.de

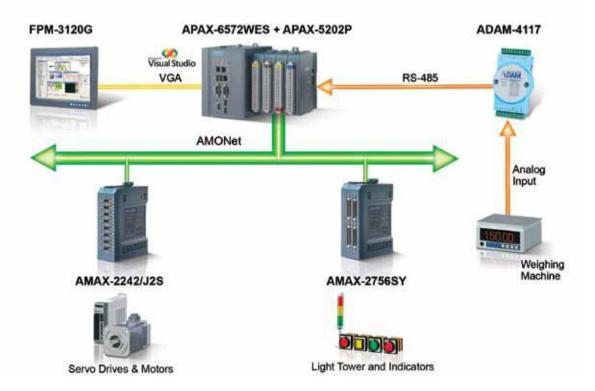
System Description

This system uses Advantech's APAX-6572WES controller and realizes complicated processing by integrating high-precision motors and high-power variable frequency drives. Combining digital input and output achieves integration and optimization of incorporated control. Through the built-in AMONet port, AMAX-2242/J2S and AMAX-2756SY can be managed by APAX-6572WES through APAX-5202P. AMAX-2242/J2S controls four Mitsubishi motors revolving the conveyer belt. AMAX-2756SY receives digital sensor signals and generates output signals to control LED indicator, buzzer, switches and buttons. To get the weight information of the object, ADAM-4117 is connected through RS-485 to measure the analog signal from the weighing-scale. FPM-3120G and its resistive touchscreen functionality complete the system with flexible HMI. AMONet has been implemented to ensure time-deterministic control with 1 ms time interval. APAX system provides C and .NET API for high-performance motion and DI/O control. Furthermore, Microsoft embedded systems allows conversion and storage between the HMI and database to be easily realized, while production data can be transmitted to the back database via Ethernet.

Conclusion

This application focuses on high accuracy measurement and motion control. By connecting APAX-6572WES with ADAM-4000 and AMONet motion modules, the system integration effort has been greatly shortened, improving both reliability and accuracy. By integrating a high-precision motor and high-speed data acquisition modules, the overall system cost has been greatly reduced as well, reducing the overall wiring & cabling cost. With the help of high speed computing, mass storage and versatile communication interfaces, the system now meets the requirements of rapid communication with high-precision weighing and quick data acquisition.

System Diagram







Solar Cell Loader/Unloader Application

Machine Automation

In the solar cell manufacturing process, cells need to be loaded into each in-line system and then unloaded after the process is complete. In order to properly handle these cells, the position control of the conveyor belt and robotic machines must be highly accurate, or there can be significant risk of damaging the cells or ruining an entire batch. Advantech PAC products helped create a solution for this complex solar cell loader/unloader project, which was aimed at reducing wiring costs and improving the reliability of communication.





System Requirements

The traditional control system for this application was highly complicated, making maintenance and troubleshooting very difficult. This customer needed a distributed motion control architecture to help increase the reliability of the communications between subsystems. In addition, the installation space was very limited, so a DIN-rail mounted controller was necessary. Other requirements are as follows:

- Real-time distributed motion control
- Flexible I/O expansion
- · A simplified distributed real-time cabling infrastructure to reduce wiring
- The ability to integrate all production information into MES and CIM systems

Project Implementation



APAX-5570XPE
PC-based Controller with
Intel Celeron M 1 GHz CPU



APAX-5202P 2-port AMONet Master Module



AMAX-2243/YS2 4-axis AMONet Motion Module for Yasakwa Sigma-II



AMAX-2752SY/ AMAX-2754SY 32-ch AMONet Isolated Digital Input/Output Slave Module





AMC – Analytik & Messtechnik GmbH Chemnitz

 Heinrich-Lorenz-Str. 55
 Tel.: +49/371/38388-0

 09120 Chemnitz
 Fax: +49/371/38388-9

 E-Mail: info@amc-systeme.de
 Web: www.amc-systeme.de

System Description

Advantech provided the AMAX-2243/YS2 to control the conveyer belt and the solar cell lifting mechanisms. A junction cable and wiring terminal board was also provided to allow the AMAX-2243/YS2 to connect with a Yaskawa servo motor. The AMAX-2752SY/2754SY are used to integrate all light indicators, switches and buttons. The APAX-5570XPE is the main controller for this project. It communicates with the solar cell process controller and issues the motion control commands to the AMAX-2000 slave I/O modules. All the production information is also stored here for further integration into MES and CIM systems.

Conclusion

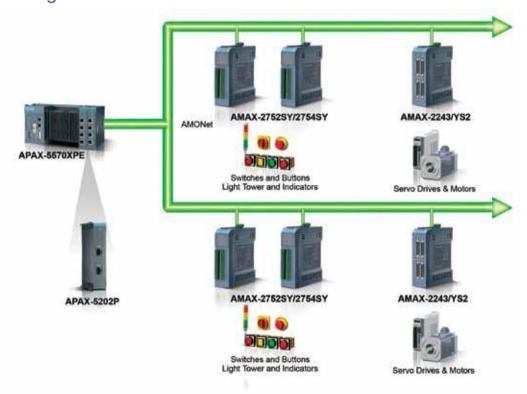
High speed capabilities with accurate position control are the key to efficient performance on a semi-conductor production line.

Leveraging the flexibility of a decentralized motion control system is the best way to meet the strict demands of this kind of application.

Advantech's PAC solution with AMONet is the best solution able to increase performance by simplifying the system architecture and replacing the centralized motion control architecture with a decentralized motion control solution.

This new system is easier to maintain and troubleshoot. In the past, this customer needed to stop production and open the chassis of their machine to maintain the plug-in motion control and DAQ cards, which is not necessary any longer with this APAX-5000 solution.

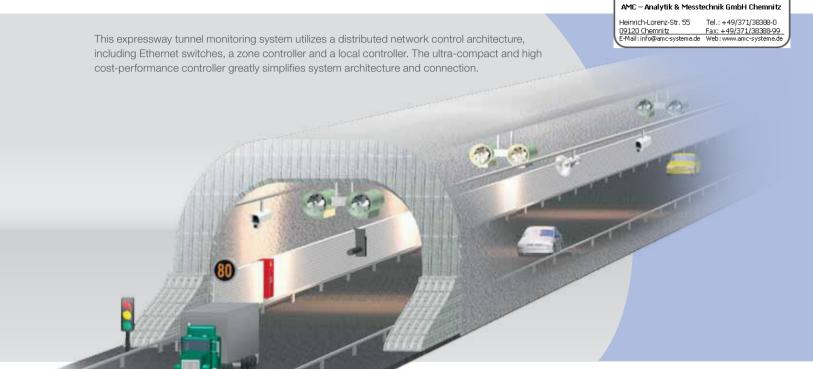
System Diagram





Expressway Tunnel Monitoring System





System Requirements

Tunnels can be classified into four categories by length: short tunnels (L<250m), middle long tunnels (250m<L<1000m), long tunnels (1000m<L<3000m) and super long tunnels (L>3000m). The longer the tunnel, the more monitoring devices are needed. According to the sub-systems, the tunnel monitoring system can be divided into: the lighting system, a ventilating system, traffic guidance system, CCTV system, fire alarm system, fire control system, emergency telephone system, broadcasting system, and additional tertiary tasks. The tunnel monitoring system can be classified into four groups by device: testing devices, controlling devices, display devices and communication devices. Testing devices include fire-alarm probes, vehicle detectors, COVI, visibility sensors, and wind sensors. Controlling devices include a traffic area controller, illuminated area controller, and ventilated area. Display devices include a computer workstation, large-scale monitor, and solar alarm. Finally the communication devices include switches, hubs, serial signal transmission equipment, optical transmitter and receiver.

Project Implementation



EKI-7659C 8+2G Combo Port Gigabit Managed Redundant Industrial Ethernet Switch



APAX-5343E Power Supply for APAX Expansion Modules



APAX-5520KW Micro PAC with Marvel XScale CPU



APAX-5017 12-ch Analog Input Module



APAX-5018 12-ch Thermocouple Input Module



Vertrieb durch

APAX-5040 24-ch Digital Input Module



APAX-5060 12-ch Relay Output Module





AMC – Analytik & Messtechnik GmbH Chemnitz

Heinrich-Lorenz-Str. 55 09120 Chemnitz Fax: +49/371/38388-99
E-Mail: info@amc-systeme.de Web: www.amc-systeme.de

Tel.: +49/371/38388-0

System Description

The zone controllers are used to collect information from field testing devices, process the information and send the information to the local control center. Control commands from the local control center are then sent to the zone controllers in order to directly control the corresponding devices. If the connection between the local control center and zone controllers is broken, the zone controllers can independently control field devices. Therefore, the zone controllers must be highly reliable. Advantech PAC is used as tunnel monitoring zone controller (APAX-5520KW). It supports backup functionality. Each controller offers serial port to communicate with other industrial devices. APAX high-performance I/O modules could meet signal processing commands of monitoring system. Every module is stacked and provides multiple functionality and program capacity, and is easy to detach and maintain.

Conclusion

APAX-5520KW can be simply used as the backup zone controller, concentrating on I/O process. In this way, it will not be disturbed by any other task and will achieve the most efficient and real-time control capability. APAX-5570XPE/5571XPE installed at central control room can process other tasks, such as HMI/SCADA, process, database, data log and communication with other systems. This architecture ensures system reliability, because APAX-5520KW could continuously implement I/O tasks without disturbing by other tasks running on APAX-5570XPE/5571XPE.

System Diagram Local Control Center APAX-5570XPE/5571XPE EKI-7659C Redundant Ring Zone Controller Tunnel 3 APAX-5520 APAX-5520 APAX-5017 APAX-5018 APAX-5040 **APAX-6343E** (Master) (Slave) Ventilation Traffic Broadcasting Lighting Smoke Sensor Visibility COVI Temperature Fire Alarm Instrument

Sensor





Energy & Equipment Management

Facility Management and Control

Energy issues are becoming more important as our natural energy resources gradually deplete. Many enterprises, manufacturers, stores, and even governments are trying their best to optimize energy management to reduce costs. Advantech's PAC solution combines powerful integration capabilities with robust hardware to provide solutions for any energy management system. This solution is suitable to save operation costs for chain stores and enterprises of all kinds.





System Requirements

Chain stores with efficient energy management systems have proven there can be a significant amount of annual savings in operating costs. The key to implementing these systems is implementing powerful controllers, robust communications and open architectures. HVAC, gas meters, water meters, lighting control, and video security are integrated. The openness of PC technology has driven system integrators to adopt management systems with open platforms. This means that they can flexibly choose or build their own energy saving software under popular Microsoft platforms, as long as the hardware provided is capable of delivering data between hundreds of chain stores and the central monitoring station.

Project Implementation



Advantech WebAccess Browser-based HMI/SCADA Software



APAX-5520KW Micro PAC with Marvel XScale CPU



FPM-3120G 12.1" SVGA Industrial Monitor with Resistive Touchscreen



APAX-5017 12-ch Analog Input Module



APAX-6572WES
PC-based
Controller with
Intel Atom CPU



APAX-5045 24-ch Digital Input/Output Module





EKI-2525 5-port Unmanaged Ethernet Switch





AMC – Analytik & Messtechnik GmbH Chemnitz

Heinrich-Lorenz-Str. 55 09120 Chemnitz Fax: +49/371/38388-99
E-Mail: info@amc-systeme.de Web: www.amc-systeme.de

Tel.: +49/371/38388-0

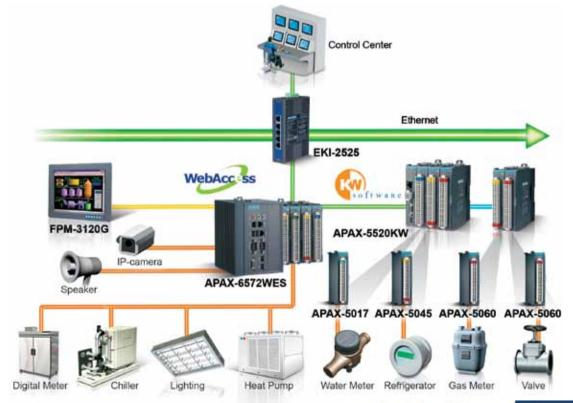
System Description

This energy management system can be easily achieved through Advantech's APAX-5000 series. APAX-5000 delivers a new architecture, providing two individual controllers for different tasks. APAX-5520KW, running KW IEC-61131-3 I/O SoftLogic, performs many data acquisition and control functions, acting as a centralized measuring and control system. Contributed by the APAX-5000's flexible topology, many different kinds of I/O modules can be installed in different locations to read data from sensors and equipment, and controlled by the APAX-5520KW remotely (including utility temperatures, humidity, sunlight and more). Data from power consumption devices can also be read. All necessary data can be transferred to APAX-6572WES, which performs energy optimization based on the Advantech's WebAccess HMI/SCADA software, as well as communicates with the control center and IP camera for video surveillance. APAX-5000 series' architecture separates I/O process control from HMI/SCADA, making the system more reliable, and ensuring I/O processes won't be affected by HMI/SCADA software tasks.

Conclusion

Advantech's APAX-5000 series offers a unified and open platform to satisfy demands for applications of this type. It decreases system integration difficulty, allowing engineers to easily integrate communication, HMI/SCADA, database and control in a short amount of time through a standard development environment. Another important feature is the hot swap functionality, allowing I/O modules to be replaced while the system is running. It helps saving system maintenance costs and increasing system reliability.

System Diagram





Wind Energy Control System

Power & Energy

Distributed Energy Resource (DER) systems are small-scale power generation technologies (typically in the range of 3 kW to 10,000 kW) used to provide an alternative to or an enhancement of traditional electric power systems. Wind energy is one of the major power sources for DER, especially for standalone power generators within a smart grid system. One of Taiwan's leading smart grid projects is working to integrate wind energy systems to develop a complete system with an excellent cost/performance ratio. They turned to Advantech for a solution which could deliver pitch control, hydraulic system monitoring and wind turbine control.



AMC – Analytik & Messtechnik GmbH Chemnitz

Heinrich-Lorenz-Str. 55 Tel.: +49/371/38388-0 09120 Chemnitz Fax: +49/371/38388-99 E-Mail: info@amc-systeme.de Web: www.amc-systeme.de



System Requirements

To provide easy maintenance and accessibility through the web, our client needed a dedicated HMI device able to manipulate the wind control system from the tower base and provide real-time monitoring capabilities. Furthermore, the integrator required a reliable and compact PAC controller that could receive wind speed/direction analog signals from an anemometer to direct the nacelle and rotor blade in order to catch the optimal wind direction. They also wanted to program a pitch control algorithm using SoftLogic to slow the blades from moving too fast in the event of high winds or abnormal vibrations from the wind tower. Furthermore the relative devices used in such kind application utilize CANopen as the standard communication protocol, so compatibility with the software was important.

Project Implementation



WebView-1270 12.1" Web-enabled HMI with Intel® Celeron® M



APAX-5620KW
Micro PAC with
Marvel XScale
CPU and CAN



APAX-5017H 12-ch High Speed Analog Input Module



APAX-5013 8-ch RTD Module



APAX-5060 12-ch Relay Output Module



APAX-5045 24-ch Digital Input/Output Module



APAX-5080 4-ch AB Encoder Input Module





AMC – Analytik & Messtechnik GmbH Chemnitz

Heinrich-Lorenz-Str. 55

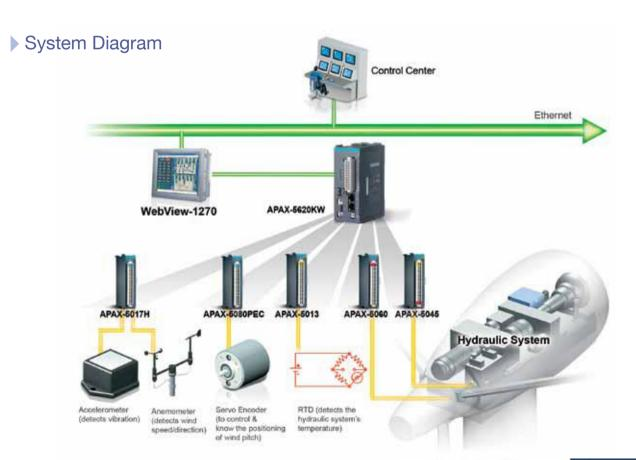
Tel.: +49/371/38388-0 09120 Chemnitz Fax: +49/371/38388-99
E-Mail: info@amc-systeme.de Web: www.amc-systeme.de

System Description

APAX-5521KW combined with APAX I/O modules were integrated into the wind control system to provide optimum control. As a powerful PAC controller with embedded KW SoftLogic, APAX-5620KW is the best platform to provide real-time deterministic execution of complicated pitch control application. Furthermore, it takes advantage of one CANopen interface and one LAN ports to offer communication ability with other devices. The APAX-5080PEC high-speed counter module provides accurately encoded A/B/Z signals from wind yaw and rotor blades. Through APAX-5060, 12 channel relay output can be connected to the hydraulic system to control the yaw and rotor blades.

Conclusion

Electrical rotor blade adjustment has come to be a standard feature for modern wind energy plants. Not only does it offer significant advantages for the pitching systems, but also ensures the wind turbine operates at optimum yield under all weather conditions. Advantech APAX offers an integrated, scalable and modular control system for this wind turbine control system.







Ordering Information



1.0×1	MS	$\alpha r_{\rm I}$	20

Programm	able	Automa	ation C	ontroller	(PAC)

ADAM-5550KW Micro PAC w/ GX2, KW, 8-slot MPROG-BAS33 KW Multiprog Basic v3.3 (128 bytes I/O) KW Multiprog Advanced v4.6 (64 kbyte I/O) MPROG-ADV33 ADAM-5510KW 4-slot PC-based SoftLogic Controller MPROG-BAS33 KW Multiprog Basic v3.3 (128 bytes I/O) ADAM-5510KW/TCP 4-slot Ethernet-enabled SoftLogic Controller MPROG-BAS33 KW Multiprog v3.3 for WinNT/2K/XP (128-byte I/O) ADAM-5510FKW/TP 8-slot Ethernet-enabled SoftLogic Controller MPROG-BAS33 KW Multiprog v3.3 for WinNT/2K/XP (128-byte I/O)

PC-based Controller

ADAM-5550CE 8-slot PC-based Controller w/ GX2 CPU ADAM-5510/TCP 4-slot PC-based Controller w/ Ethernet ADAM-5510E/TCP 8-slot PC-based Controller w/ Ethernet ADAM-5510M 4-slot PC-based Controller w/ RS-485 ADAM-5510E 8-slot PC-based Controller w/ RS-485 ADAM-5000L/TCP 4-slot Ethernet-based Distributed DA&C System ADAM-5000/TCP 8-slot Ethernet-based Distributed DA&C System ADAM-5000/485 4-slot Distributed DA&C System for RS-485 ADAM-5000E 8-slot Distributed DA&C System for RS-485

Communication

ADAM-5090 4-port RS-232 Module

ADAM-5091 4-port RS-232 Module w/ Share Interrupt

ADAM-5095 2-port CAN Module w/ Isolation Protection

Analog Input ADAM-5013

ADAM-5017 8-ch Analog Input Module
ADAM-5017P 8-ch Analog Input Module w/ Ind. Input Range
ADAM-5017UH 8-ch Ultra High Speed Analog Input Module
ADAM-5018 7-ch Thermocouple Input Module
ADAM-5018P 7-ch Thermo. Input Module w/ Ind. Input Range

3-ch RTD Input Module

Analog O	utput
----------	-------

ADAM-5024 4-ch Analog Output Module

Digital Input

ADAM-5050 16-ch Universal Digital Input/Output Module ADAM-5051 16-ch Digital Input Module ADAM-5051D 16-ch Digital Input Module w/ LED ADAM-5051S 16-ch Isolated Digital Input Module w/ LED ADAM-5052 8-ch Isolated Digital Input Module ADAM-5053S 32-ch Digital Input Module ADAM-3920 20-pin Flat Cable Wiring Board PCL-10220 40-pin IDC to two 20-pin IDC cable, 1 m

Digital Output

ADAM-5056 16-ch Digital Output Module ADAM-5056D 16-ch Digital Output Module w/ LED ADAM-5056S 16-ch Sink Type Iso. DO Module w/ LED ADAM-5056SO 16-ch Source Type Iso. DO Module w/ LED 32-ch Digital Output Module ADAM-5057S ADAM-3920R 20-pin Flat Cable Wiring Relay Board PCL-10220 40-pin IDC to two 20-pin IDC cable, 1 m ADAM-5060 6-ch Relay Output Module ADAM-5068 8-ch Relay Output Module 8-ch Power Relay Output Module w/ LED ADAM-5069

Digital Input/Output

ADAM-5055S 16-ch Isolated Digital I/O Module w/ LED

Counter/Frequency

ADAM-5080 4-ch Counter/Frequency Module
ADAM-5081 4-ch High Speed Counter/Frequency Module

Specific Modules

ADAM-5202 2-port AMONet Master Module
ADAM-5240 4-axis Stepping/Pulse Servo Motor Control Module

ADAM-5030 2-slot SD Storage Module

Power Supply

PWR-242 DIN-rail Power Supply
PWR-243 Panel Mount Power Supply
PWR-244 Panel Mount Power Supply





AMC – Analytik & Messtechnik GmbH Chemnitz

APAX Series	
Controller	
APAX-6572 APAX-5570 APAX-5571 APAX-5520CE APAX-5520KW APAX-5620CE APAX-5620KW	PAC with Intel Atom D510 CPU PAC with Intel Celeron M 1 GHz CPU PAC with Intel Celeron M 1.5 GHz CPU PAC with Marvel XScale CPU, WinCE PAC with Marvel XScale CPU, KW PAC with Marvel XScale CPU, CAN, WinCE PAC with Marvel XScale CPU, CAN, KW
Communication a	and Coupler
APAX-5090P APAX-5095P APAX-5070 APAX-5071 APAX-5072 Analog Input	4-port RS-232/422/485 Comm. Module 2-port CANopen Module Modbus/TCP Communication Coupler Profinet Communication Coupler Ethernet/IP Communication Coupler
0 ,	O L DTD M LL
APAX-5013 APAX-5017 APAX-5018 APAX-5017H	8-ch RTD Module 12-ch Analog Input Module 12-ch Thermocouple Input Module 12-ch High Speed Analog Input Module
Analog Output	
APAX-5028	8-ch Analog Output Module
Digital Input	
APAX-5040	24-ch Digital Input Module
Digital Output	
APAX-5046 APAX-5060	24-ch Digital Output Module 12-ch Relay Output Module
Digital Input/Outp	out
APAX-5045	24-ch Digital Input/Output Module
Counter/Frequen	су
APAX-5080 APAX-5082	4/8-ch High Speed Counter Module 8-ch Pulse Width Modulation Module
Power Supply	
APAX-5343 APAX-5343E	Power Supply for APAX-5570 Series Power Supply for APAX Expansion Module
Backplane	
APAX-5001 APAX-5002 APAX-5002L	1-slot Backplane Module 2-slot Backplane Module with RJ-45 port 2-slot Backplane Module

Motion Control - A	AMAX Series
Motion Slave	
APAX-5202P	2-port AMONet Master Module
Motion Slave	
AMAX-2241/PMA AMAX-2242/J2S AMAX-2243/YS2	4-axis AMONet Motion Module for Panasonic Minas A 4-axis AMONet Motion Module for Mitsubishi MR-J2S 4-axis AMONet Motion Module for Yaskawa Sigma-II
Digital Input/Outp	ut Slave
AMAX-2752SY AMAX-2754SY AMAX-2756SY	32-ch Isolated Digital Input AMONet Module 32-ch Isolated Digital Output AMONet Module 16/16-ch Isolated Digital I/O AMONet Module
Accessories	
PCL-10220M-2 PCL-10150M-2 ADAM-3940	20-pin SCSI Cable, 2 m 50-pin SCSI Cable, 2 m Wiring Board for AMAX-2240 Series

KW Multiprog	
MPROG-PRO535E	KW Multiprog Pro v5.35
Advantech WebAc	ccess
WebAccess-70-AE 968W0070P0 968W0070P1 968W0070P2 968W0070P3 968W0070P4 968W0070P5	WebAccess V7.0 Software Suit Package WebAccess 150 tags control file (Professional) WebAccess 300 tags control file (Professional) WebAccess 600 tags control file (Professional) WebAccess 1200 tags control file (Professional) WebAccess 5000 tags control file (Professional) WebAccess 20K tags control file (Professional)
968W0070P6	WebAccess 99K tags control file (Professional)



