Advantech EtherCAT Controller and I/O Solutions



ADVANTECH (Automation **Premier Partner**

- / EtherCAT Control Platforms
- / EtherCAT Programmable Edge Controllers
- / Motion Controllers and Software
- / EtherCAT I/O
- / Selection Guide
- / Case Studies



ADVANTECH

Enabling an Intelligent Planet

Vertrieb durch



AMC - Analytik & Messtechnik GmbH Chemnitz

Heinrich-Lorenz-Str. 55 09120 Chemnitz

Tel.: +49/371/38388-0 Fax: +49/371/38388-99 E-Mail: info@amc-systeme.de Web: www.amc-systeme.de





Advantech IIoT Automation Control Solutions - p. 3

Advantech - A Pioneer in Smart Automation - p. 4

EtherCAT Controllers and I/O - p. 6

Automation Control - p. 6

Motion Control - p. 8

I/O Systems - p. 14

Selection Guide - p. 16

EtherCAT Control Platforms - p. 16

EtherCAT Programmable Edge Controllers - p. 17

PCI/PCIe EtherCAT Motion Control Cards - p. 18

EtherCAT Motion Controllers - p. 19

EtherCAT I/O Modules - p. 20

Case Studies - p. 28

EtherCAT Control I/O Solutions Enhance the Performance and Efficiency of Wire Winding Machines - p. 28

High-Performance Solution with EtherCAT System Improves Precision and Efficiency in EDM Machines - p. 29

EtherCAT Solution Boosts Precise Control and Efficiency in High-Speed LED Sorting Processes - p. 30

Integration of EtherCAT Solution for High-Performance and High-Precision IC Packaging Machines - p. 31

Comprehensive EtherCAT Control Solution Enhances Precision Printing Quality and Efficiency - p. 32

Smart Factory Control Solution Facilitates Smart Manufacturing Transformation for Zinc Alloy Faucet Manufacturer - p. 33

Intelligent Logistics Control Solution: Optimizing AGV Forklift System Efficiency and Stability - p. 34

3C Inspection Solution Integrating Motion Control, Machine Vision, and MES - p. 35





Advantech IIoT Automation Control Solutions

Traditional manufacturing companies face significant challenges as they transition between their conventional operations and the digital transformation of their factories. With increasing demand for customized production, customers now prioritize product yield. The condition of production equipment directly impacts efficiency and quality, making data from production and equipment the driving force behind digital upgrades. However, traditional digital solutions, such as integrating products like PLCs, PCs, gateways, data collection, and SCADA software into the same system, are complex, costly, and pose security risks. Software engineers encounter difficulties in programming and development, including higher costs and maintenance expenses.

Smart equipment, on the other hand, is rapidly advancing. Advantech's Industrial IoT Motion Control Solution combines PLC automation and PC IT technology, integrating various functions into a single control platform. This includes PLC controllers, PCs, gateways, motion control, data collection, communication protocols, machine vision, and equipment networking. This solution is suitable for motion control, machine vision, preventive maintenance, and data analysis. It enables intelligent production line control through data uploading to industrial cloud platforms, both at the edge and remotely.


























Automation Control Platforms & Edge Controllers

MotionNavi Designer

Motion Controllers & Motion Control Cards











Drive Modules




















Advantech - A Pioneer in Smart Automation

The key steps for realizing smart manufacturing require networking all devices, computing systems, machines, and equipment to enable data collection; next, import services and perform data integration in one step; lastly, initiate all manufacturing process integration. Advantech can help you realize your dream of network-connected smart machinery, advanced integration of machines and equipment, and the digital transformation at the core of a smart manufacturing operation.



Product Solutions

Data Acquisition



- Provides a wide range of I/O devices with various interfaces and functions
- Reliable and accurate data acquisition hardware and graphical software tools

Industrial Ethernet Switch & Wireless Network



• Wired & wireless network

Motion Control

MotionNavi



- Pulse train control via EtherCAT

Compact Edge Controller



- (PROFINET and







Al Automated Optical Inspection (A0I)

- · Al defect inspection for multi-product line and multi-defect applications
- Manual inspection replacement
- · Increased reliability and efficiency on the factory floor



Data Convergence and Transmission

- · Supports various widely used industrial protocols such as PROFINET, EtherNET/IP, and EtherCAT
- Seamless conversion between each industrial protocol
- Efficiently connects to different protocol equipment with redundancy and management features



Predictive Maintenance

- Wide range of industrial data acquisition and control devices with various interfaces and functions
- Reliable, accurate, affordable, and suitable for diverse industrial automation applications
- Enables customers to seamlessly integrate data acquisition cards with the latest platforms for improved performance and reduced development times



Edge Computing, Analysis, and Visualization

- · Modular design for PC-based controllers, industrial PCs, and panel computers
- · High system configuration flexibility to meet the needs of various applications
- · Minimize lead times with global CTOS capability



Automation and Control

- Unique SoftMotion kernel and innovative GigE Vision offload engine using FPGA, DSP and ARM as the core-computing platform
- Provides versatile solutions and optimum motion/vision performance for fulfilling the demands of OEM machine makers and system integrators



Industrial Connectivity

- · Robust, reliable, and sophisticated connectivity from the network edge to the network core
- · Transmit data over copper cables, fiber optics, and wireless connections
- · Flexible access to network status via multiple industrial protocols

Machine Vision & Al AOI



- Easy multi-task configuration without programming
- Intuitive menu-driven GUI shortens the learning curve

Modular IPC



- Comprises compact modularized systems
- Diverse selection of CPUs flexible I/O expansion, and slot expansion for various applications

Intelligent System



- High-performance fan-based system for motion and vision applications
- Diverse form factor
 ontions

Server, GPU, and Storage



- Xeon[®] Scalable processor for high performance computing
- CPU/GPU hybrid technology for image analytic applications
- Supreme server DTOS for optima customization





EtherCAT Control Platforms

AMAX-5000 Series







AMAX-5580 + Slice I/O

6th Gen Intel[®]. Core[™] i7/i5/Celeron Modular Controller with Multiple EtherCAT Slice I/O Expansion

AMAX-5570 + Slice I/O

Intel® ATOM™ X Series Ultra Compact Controller with Multiple EtherCAT Slice I/O Expansion

Real-Time Control Optimization



- BIOS optimization for stable processor clock
- Real-time core integration for Windows/Linux operating systems
- Robust and compact design meeting industrial-grade environmental requirements

Embedded Operating System for Industrial Control



- Flexible hot-swap power for automation equipment system design
- Faster boot times compared to standard operating systems
- Long-term support to meet industrial-grade application requirements

Wireless Communication Expansion Capability



- Host compatible with LTE/Wi-Fi modules, offering installation flexibility
- Support for up to 4 antennas to meet 5G communication needs

AMAX-5000 EtherCAT I/O Expandability



- Digital input/output modules
- Analog input/output modules
- Encoder/counter modules
- Communication modules

PCIe Module Expandability



- PCle expansion modules compatible with industrial aluminum rail mounting
- AMAX-5400 series expansion I/O modules
- DAQ-964 series high-speed I/O data acquisition modules

Designed Specifically for Real-Time Control Software Developers



 The AMAX-5580/5570 is designed specifically for industrial real-time control software developers, with hardware and software integration expertise from globally renowned brands like CODESYS, Acontis, and Movensys.





AMAX-5580 Modular Controller with Multiple EtherCAT Slice I/O Expansion



iDAQ Card Expansion

10 KHz

24-Bit Resolution

Internal Buffer

PCIe System I/O Expansion

4 x USB

2 x COM

1 x Profibus

2 x LAN (PoE)

2 x CAN Bus

1 x mPCle

EtherCAT I/O Expansion

Width of 12 mm

16-Bit Resolution


DI/DO Timestamp

Relay Output

Analog Temperature / Thermocouple

Encoder/Counter

AMAX-5570 Ultra-Compact Controller with Multiple EtherCAT Slice I/O Expansion



Communication I/O **Expansion**

1 x mPCle Slot

1 x M.2 B-Key Slot

2 x COM Port

2 x CAN Bus

EtherCAT I/O

Industrial Fieldbus I/O **Expansion**





EtherCAT Programmable Edge Controllers

AMAX-600 Series









AMAX-658

6th Gen Intel® Core™ i7/i5/Celeron™ Modular Programmable Edge Controller with Multiple EtherCAT Slice I/O Expansion


AMAX-657

Intel® ATOM™ X Series Cabinet
Programmable Edge Controller with
Multiple EtherCAT Slice I/O Expansion

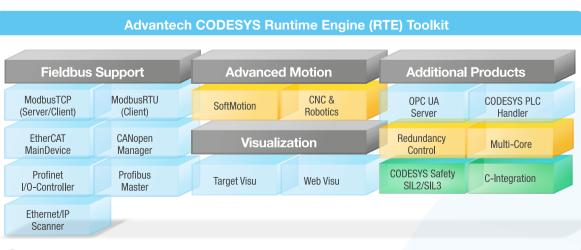
AMAX-637

Intel® ATOM™ E Series Cabinet Programmable Edge Controller with 1 x iDoor Expansion

Advantech CODESYS Software Structure







Add-On Selected Package

Advantech Developed
Functions

CODESYS Base Package

CODESYS Expert Function
(Not supported by Advantech)







COSESYS Real-Time Software Solution CODESYS

Compatible with IEC 61131-3 Standard Programming Language Development

CODESYS Real-Time Control Software incorporates both native function blocks (FB) from CODESYS and additional function blocks developed by Advantech's application team, offering capabilities like high-speed I/O communication, logic control, and motion control. With Advantech's CODESYS Agent software service, you can seamlessly integrate parameter data from CODESYS programming into higher-level languages or third-party software for cloud-based control and monitoring. The CODESYS development environment provides a range of programming languages, from ladder logic (LADDER) to high-level graphical programming (UML), ensuring stability and integrity in industrial control logic, as recognized by global industrial control experts and engineers.

Advanced CODESYS Optional Features

SoftMotion

- Function Blocks Defined According to PLCopen Association's MotionControl -Part 1 Chapter
- Related Function Blocks for MC_Move
- Electronic Gear/CAM Switches
- Position Capture/Skip Abort (MC_TouchProbe, MC_AbortTrigger)

CNC and Robotics

- G-Code Conversion/Processing (Read Files and Execute CNC Trajectories)
- Interpolation Functions Including Override Handling
- Coordinate Axis/Polar Transformations
- 2D/3D Motion Control (H-portals or T-portals)
- Six-Axis Articulated Arm Robots
- Gantry Robots, Bipedal Robots, SCARA Robots

Control Redundancy

- SwitchOver Time: 50 ms
- Support for Industrial Bus Communication Protocols: ModbusTCP/EtherCAT

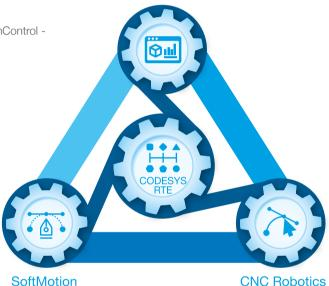
Multi-Core

 Allocate Multi-Core Processors for Programming Task Scheduling and Management

Advantech CODESYS Agent

Advantech's CODESYS Agent facilitates data exchange between the CODESYS runtime engine and external environments, including third-party software and cloud backends. It oversees read and write permissions for CODESYS programming's declared variable points (symbols). Developers can use development API examples in C++ and C# to efficiently work with control program parameters, enabling IT and OT integration applications.

- ✓ Utilizing memory sharing (shared memory) for faster data exchange.
- Sharing the same declaration names and syntax for CODESYS internal variables.
- Managing data access permissions within the controller and enabling access by third-party software or cloud backend.



Visualization









PC-Based EtherCAT Motion Controller

AMAX-300 Series

USB x 2

AMAX-5000 Series EtherCAT Slice I/O Expansion

Ether CAT.



Ethernet x 2

HDMI x 1



EtherCAT Port for Connecting Third-Party Servo/Stepper Systems and I/O Modules

- Cycle Time: 500 μs
- 32-Axis Control
- 512-Byte I/O

AMAX-357

MotionNavi API

Alignment Integration

Motion Control and Vision

3C Assembly Inspection and Transfer Equipment

Intel® ATOM™ Ultra-Compact PC-Based EtherCAT Motion Controller

Compact Size, High-Efficiency Computing



AMAX-357, with its compact 100 x 70 x 48 mm size, offers space-saving advantages when paired with the AMAX-5000 slice I/O expansion module. It features dual processors: one for EtherCAT protocol and motion control algorithms, and the other, an Intel Atom quad-core CPU, capable of running Windows applications. This integration enhances overall reliability.

Outstanding Real-Time Performance

AMAX-357 utilizes an SoC (System-on-a-Chip) processor for executing EtherCAT protocol, packet processing, and motion control algorithms. It operates independently, providing superior real-time performance compared to Windows. This unique design enables users to achieve 500 microseconds of real-time capability and control up to 32 axes of motion when connecting I/O and motion devices to the EtherCAT network.

Flexible EtherCAT Topology Structure



AMAX-357 offers various EtherCAT SubDevice connection options. Users can expand I/O using the AMAX-5000 slice I/O system or choose any I/O modules as needed. Additionally, AMAX-357 provides an external EtherCAT port for expanding third-party servo/stepper drives and I/O systems.



Convenient EtherCAT Tools

AMAX-357 is a PC-based, all-in-one EtherCAT motion controller. In addition to the new MotionNavi API library, users also have access to two helpful tools: one for EtherCAT ESI/ENI, which enables easy setup and management of EtherCAT network information, and the other for EtherCAT analysis, providing a graphical topology display and detailed network information for a quick understanding of network status.

Powerful SoftMotion Kernel



With over 15 years of experience in equipment automation, Advantech offers a proven SoftMotion kernel. This kernel, validated and optimized through real-world applications, provides more than just basic motion control. It includes application-specific libraries for tasks like vision inspection, dispensing control, single-axis, and multi-axis continuous motion, electronic gear/cam functions, and more.



Diverse PC-based Development Support

AMAX-357, based on the Wintel architecture, provides the MotionNavi API library for program developers to facilitate system integration, testing, and debugging. The MotionNavi library is compatible with C/C++ and Visual Studio .NET and offers VI controls for LabVIEW users. Upon driver installation, all development resources, including user manuals and sample programs, are readily available.





ARM-Based EtherCAT Motion Controller

AMAX-300 Series





AMAX-5000 Series EtherCAT Slice I/O Expansion





EtherCAT Port for Connecting Third-Party Servo/Stepper Systems and I/O Modules

- Cycle Time: 500 µs
- 32-Axis Control

AMAX-354

MotionNavi Designer

Dual-Core Cortex A9 Ultra-Compact ARM-Based EtherCAT Motion Controller

Visual Processing PC and MotionControl I/O Dual System Architecture

> Modular Production Line System

Compact and Powerful Design



The compact AMAX-354, measuring 100 x 70 x 34 mm, is compatible with the AMAX-5000 slice I/O expansion module, reducing cabinet installation space. It utilizes a cost-effective SoC design with Cortex A9 performance for efficient EtherCAT communication and motion control. AMAX-354 also offers support for Modbus TCP and TCP/IP for device interfacing.



Combining Efficiency and Utility

AMAX-354, powered by an SoC core processor, handles EtherCAT protocol, packet processing, and motion control. It ensures real-time I/O and motion device connectivity within the EtherCAT network with a 500 µs performance guarantee, supporting up to 32 motion control axes. With an I/O capacity of up to 1024 channels of DI/DO and 128 channels of AI/AO, AMAX-354 can connect directly to the AMAX-5000 slice I/O system, expandable up to 8 slots, with a 1-ampere power supply.

Low-code Development Environment



MotionNavi Designer, which supports AMAX-354, is a low-code integrated development environment (IDE). It offers a visual user interface for programming similar to BASIC with low-code commands. It also provides auxiliary tools to assist developers, including tree view displays of EtherCAT network nodes, simplifying motion control debugging, system and VR variable management. 3D path displays and oscilloscopes help inspect motion curves.



Flexible EtherCAT Topology Structure

AMAX-354 offers various EtherCAT SubDevice connection options. Users can expand I/O using the AMAX-5000 slice I/O system or choose any I/O modules as needed. Additionally, AMAX-354 provides an external EtherCAT port for expanding third-party servo/stepper drives and I/O systems.

Convenient EtherCAT Tools



MotionNavi Designer facilitates EtherCAT network configuration with:

- EtherCAT ESI Configuration Tool: Import ESI files for ENI generation.
- EtherCAT Diagnostic Tool: Monitor network status and node communication quality.
- Dynamic PDO Configuration: Flexibly allocate PDO packet sizes, e.g., inserting SDO for synchronized communication with the EtherCAT MDevice.



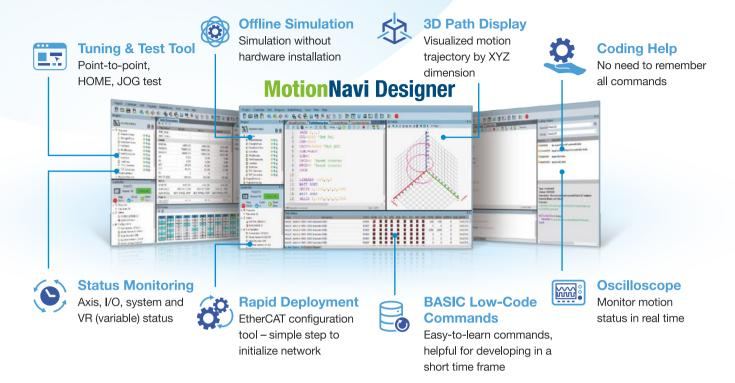
Powerful SoftMotion Kernel

The SoftMotion algorithm on AMAX-354 operates on the system SoC, ensuring overall processing efficiency and real-time performance. In addition to basic motion control, SoftMotion provides application-oriented libraries, such as position comparison and trigger output for vision inspection and dispensing control, path table functions for single and multi-axis continuous motion, electronic gear/cam, and more.





MotionNavi Designer Motion Control Software

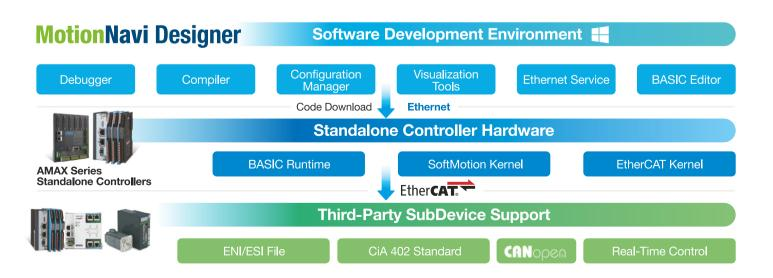


Easy Development, Effortless Control Configuration

MotionNavi Designer is a low-code integrated development environment (IDE) with a visual interface for Advantech's standalone motion controllers. It's compatible with Windows OS and enables tasks like EtherCAT SubDevice configuration, network communication diagnostics, motion control testing and debugging, and trajectory analysis. It streamlines application-specific code development. After coding and debugging, the compiled code can be downloaded and executed on standalone motion controllers.

Quick Start, Flexible, and Feature-Rich Applications

MotionNavi Designer simplifies low-code development with a BASIC-like syntax, ideal for developers with basic PC experience. It supports multi-tasking with up to 10 processes on AMAX-354. Users can share data via the main program, subprograms, and variables for flexible control. The software includes tools for analyzing EtherCAT network quality, motion control, parameter tuning, and VR variables.







EtherCAT Assistant Tool



ESI (EtherCAT SubDevice Information) Configuration

Import ESI pages and generate ENI (EtherCAT Network Information) to support third-party SubDevices using standard EtherCAT protocol.

EtherCAT Network Topology

Visualize and display the topology of SubDevices connected to the EtherCAT master in a tree-like structure, allowing easy identification of connection issues.

EtherCAT Network Connection Quality Analysis

Monitor error connection counts for each SubDevice, identifying unstable connections or those affected by signal interference, thus reducing debugging time.

PDO Data Configuration

Map SDO data that requires real-time updates, such as motor current, torque, or temperature, to PDO packets through this tool for periodic data updates.

Controller Assistant Tool



Support for Offline Motion Control Simulation

Users can perform offline motion control development and simulation using MotionNavi Designer, offering flexibility during development.

Automatic Domain Controller Discovery

Domain Example

Automatically scans and lists controllers within the same network domain along with their information.

Backup Example

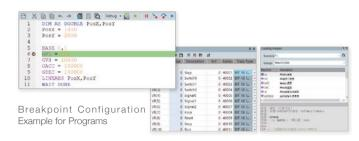
Automatic Program Backup

MotionNavi Designer periodically and automatically backs up information to prevent program loss due to system crashes or forgetting to save files.

System Real-Time Clock (RTC) Configuration

Users can manually set the date and time or synchronize it with the date and time of the development computer, facilitating timestamping in log records for reference.

Programming Assistant Tool



Example of VR Variable Table Example of Program Display Format

Assistant

Configurable Program Breakpoints

Users can set breakpoints in the program to execute the code step by step, facilitating error troubleshooting.

Custom Variable Display

Users have the flexibility to define variable names and add them to the Watch Window. This allows them to observe the correctness of variable values during program debugging.


VR Variable List Presentation

MotionNavi Designer treats VR (Virtual Registers) as global variables, enabling Modbus address mapping for data exchange, ensuring an organized variable list.

Program Assistant

MotionNavi Designer provides in-program explanations for easy information retrieval using keywords, parameter explanations, and direct execution of application examples during debugging.

Status & Monitor Tool



Example of Tabular Presentation of Motion Status Information for Each Axis

Controller Status Overview

Presented in a tabular format, it displays the number and status of controller tasks, error codes, firmware information, system time, etc.

Motion Control Axis Status

Presented in a table, it provides data on mechanical I/O status for each motion axis, including limit signals, home signals, EZ markers, motor warning signals, position, speed, and operational status.

Controller I/O Status and Control

Presented in tabular form, but separated into digital and analog signals.

Motion Control Trajectory Display

Visualizes motion trajectories, allowing users to choose between 2D or 3D representations for easy verification of path accuracy.







EtherCAT I/O Expansion Module

AMAX-4800 & 5000 Series



Advantech's AMAX-4800 Distributed I/O and AMAX-5000 Slice I/O both utilize the latest industrial automation technology, EtherCAT, to provide high stability and versatility in solutions, catering to a wide range of user needs. Advantech offers the economically efficient and reliable AMAX-4800 Distributed EtherCAT Remote I/O series for various use cases, as well as the compact, highly flexible, and expandable AMAX-5000 EtherCAT Slice I/O series.

AMAX-5000 Series Coupler Modules

Stable and Flexible Communication Protocol Conversion



Offers EtherCAT cable redundancy to enhance overall system reliability.



The underlying I/O all utilize the standard EtherCAT communication protocol, enhancing stability and system setup efficiency.



Paired with high-density and versatile function I/O modules, it offers extremely flexible topology configuration and expansion capabilities.



It interfaces with widely used communication protocols, making it compatible with controllers from various manufacturers.

AMAX-5070

Modbus TCP Coupler





AMAX-5072

EtherNet/IP Coupler



EtherNet/IP*

Ether CAT.

AMAX-5074

EtherCAT Coupler



Ether CAT.

Ether CAT.





AMAX-5000 Series Slice I/O Modules

\bigcirc

Modular design allows flexible configuration of various I/O based on different needs.



Unique screw-in terminal design prevents blocking of I/O indicator lights.



High Flexibility # High Scalability

Compared to conventional modules, slice-type modules can provide higher density and a variety of I/O functions within the same unit area.



All modules are equipped with minimum 1500 V_{DC} isolation protection.



All use EtherCAT standard communication, reducing setup time.

Dual-Channel Power Input Module EtherCAT EtherCAT

AMAX-5000 Slice I/O Module

- 8-channel/16-channel digital input/output
- 4-channel relay output
- · 6-channel thermistor/thermocouple
- 6-channel analog input
- · 4-channel high-speed analog input
- · 4-channel analog output
- Absolute/incremental encoder/decoder
- · Timestamped digital input/output



AMAX-4800 Remote I/O Module

- 16-channel/32-channel digital input/output
- 4-channel/8-channel analog input/output
- 6-port star topology hub

MANA 420 Manager

AMAX-4870

EtherCAT Star Topology Hub Module

AMAX-4800 Remote I/O Modules



All modules have dual power inputs and I/O isolation protection.



A variety of basic I/O function modules: digital/analog input and output, topology hub modules.



Distributed high-density I/O provides costeffectiveness and stability.

High Stability # Cost-Effective



Prominent I/O status indicator lights for clear and easily distinguishable operational status.



Compatible with controllers using various EtherCAT standard communication protocols from different manufacturers.





EtherCAT Control Platforms

AMAX-5000 Series





		10 to 10			
Model		AMAX-5570	AMAX-5580		
Desc	ription	Intel [®] ATOM™ X Series Cabinet Control Platform with EtherCAT Slice I/O Expansion	Intel [®] Core [™] i7 / i5 / Celeron Modular Control Platform with EtherCAT Slice I/O Expansion		
	BIOS	AMI EFI 128Mbit Flash BIOS	AMI EFI 128Mbit Flash BIOS		
	Watchdog Timer	Programmable 255-level timer interval, from 1 to 255 sec	Programmable 255-level timer interval, from 1 to 255 sec		
	Processor	Intel [®] Atom™ x6413E 1.5GHz	Intel [®] Core™ i7-6600U 2.6GHz, Dual Core Intel [®] Core™ i5-6300U 2.4GHz, Dual Core Intel [®] Celeron 3955U 2.0GHz, Dual Core		
	Memory	DDR4 2666MHz, 4GB	"DDR4 2666MHz, 4GB for Celeron™ / 8GB for i5/i7 (two socket support up to 16G)"		
System Hardware	Graphics Engine	10th Gen Intel [®] UHD Graphics	9th Gen Intel® LP GT2		
	Ethernet	Realtek 8119l GbE, IEEE 802.3/802.3u/802.3ab	Intel® i210-IT GbE, 802.1Qav, IEEE1588/802.1AS, 802.3az		
	LED Indicators	LEDs for Power, Run(Programmable), LAN (LINK, ACT)	LEDs for Power, Storage, Run(Program) and Abnormal status, LAN (LINK, ACT)		
	Storage	1 x 64GB eMMC on board	1 x M.2 2280 M-Key slot for SATA storage		
	Expansion	1 x Full-size mPCle (PCle / USB 2.0 / SATA signal) 1 x M.2 2242 B-Key (USB 3.0 / SATA signal)	1 x Full-size mPCle (PCle / USB 2.0 signal) AMAX-5400 PCle expansion modules, optional for left side (max.4) AMAX-5000 EtherCAT slice I/O modules, optional for right side		
	Serial Ports	1 x RS-232/422/485 (terminal), 50 ~ 115.2kbps 1 x 485 (terminal), 50 ~ 115.2kbps Isolated voltage 2500V _{DC}	2 x RS-232/422/485 (DB9), 50 ~ 115.2kbps		
	CAN ports	2 x CAN Bus (terminal), adjustment up to 1Mbps (terminal block) Hardware support CAN 2.0 A/B, Linux support Socket CAN, advCAN Isolated voltage 2500V _{DC}	NA		
	LAN Ports	2 x RJ-45, 10/100/1000 Mbps 1000BASE-T Fast Ethernet	2 x RJ-45, 10/100/1000 Mbps 1000BASE-T Fast Ethernet		
I/O Interfaces	USB Ports	2 x USB ports (USB 3.2 compliant)	4 x USB ports (USB 3.0 compliant), 1 x internal USB		
	Display	1 x HDMI, support up to 1920 x 1080 @60Hz	1 x VGA, support up to 1920 x 1200 @60Hz 1 x HDMI, support up to 4096 x 2160 @24Hz		
	Isolation	CAN & serial port isolation (2500Vdc)	-		
	Grounding Protection	Chassis grounding	Chassis grounding		
	Power Connector	1 x 2 Pins	1 x 7 Pins, dual power input with alarm output		
	Power Requirement	24 V _{DC} ± 20%	24 Vpc ± 20%		
	Power Consumption	15.8W (typical), 35W (max.), 60W (Slice I/O local supply)	15 W (Typical), 42 W (Max)		
	OS Support	Support Microsoft [®] Windows 10 64-bit Adv Ubuntu 20.04	Support Microsoft® Windows 10 64bit, WES 7 32-/64-bit Adv Ubuntu Linux 18.04/20.04		
General	Enclosure	Aluminum housing	Aluminum alloy and ziny alloy housing		
	Mounting	DIN-rail	DIN-rail		
	Weight (Net)	Approx. 0.7 kg	Approx. 1.3 kg		
	Dimensions (W x H x D)	48.8 x 100 x 70 mm	139 x 100 x 80 mm		
	Certification	CE, FCC, UL61010-1, BSMI(pending)	CE, FCC, UL, CCC, BSMI		
	Operating Temperature	-20 \sim 60°C (-4 \sim 140°F) @ 5 \sim 85% RH with 0.7 m/s airflow	-10 $\sim 60^{\circ}\text{C}$ (14 \sim 140°F) @ 5 $\sim 85\%$ RH with 0.7m/s airflow		
	Storage Temperature	-40 ~ 85°C (-40 ~ 185°F)	-40 ~ 85°C (-40 ~ 185°F)		
Environment	Relative Humidity	Operating, 95% RH@40°C, Non-Condensing Non-Operating, 95% RH@60°C, Non-Condensing	95% RH @ 40°C, non-condensing		
	Shock Protection	Operating, IEC 60068-2-27, 50G, half sine, 11 ms	Operating, IEC 60068-2-27, 10G, half sine, 11 ms		
	Vibration Protection	Operating, IEC 60068-2-64, 2 Grms, random, $5 \sim 500$ Hz, 1hr/axis (eMMC)	Operating, IEC 60068-2-64, 1 Grms, random, $5 \sim 500 \text{ Hz}$, 1hr/axis (M.2)		





EtherCAT Programmable Edge Controllers

AMAX-600 Series







				7.				
Model		AMAX-637	AMAX-657		AMAX-658			
Description		Intel [®] ATOM™ X Series Cabinet Controller with 1 x iDoor Expansion	r Intel® ATOM™ X Series Cabinet Controller with EtherCAT Slice I/O Expansion		Intel [®] Core™ i7 / i5 / Celeron Modular Controller v EtherCAT Slice I/O Expansion			
Part Number		AMAX-637-E1CW00A	AMAX-657- E2CW00A	AMAX-657- E2CW0RA	AMAX-658- 6CCW00A	AMAX-658- 65CW00A	AMAX-658- 67CW00A	
	Runtime		CODES	YS Control RTE V3.5 S	SP18			
	Visualization	Та	rget Visualization (Loc	cal HMI), Web Visualiza	ation (Web Browser)			
0.51	Advances Motion Control	SoftMotion & CNC Robotics (Optional-Upgrade from Advantech Marketplace)						
SoftLogic	Industry Ethernet	EtherCAT MODBUS/TCP Server		ET I/O-Controller, Ethe S/RTU Client (Master)F				
	Uplink	OPC UA Server, N	1QTT (Sparkplug), OD	BC for Database (by A	Advantech develope	d SW functions)		
	Motion Control Capability	32-axis 1ms cycle time	64-axis [,] 1ms cycle time		64-axis,1ms cycle time	128-axis 1ms cycle time	256-axis,1ms cycle time	
	Processor	Intel [®] Atom™ 1.2GHz	Intel [®] Atom™ 1.5GHz		Intel [®] Celeron™ 2.0GHz	Intel [®] Core [™] i5 2.4GHz	Intel [®] Core™ i7 2.6GHz	
	Memory	8GB	4GB		4G	8G	8G	
Sysem	Storage	128GB SSD	64GB eMMC					
Hardware	Retained Memory	4MB	- 4MB		4MB			
	Expansion	1 x 2.5" SSD/HDD slot	1 x mPCle 1 x M.2 B-Key AMAX-5000 Slice I/O module	1 x M.2 B-Key AMAX-5000 Slice I/O module	AMAX-5400 PCIe module (max.4) AMAX-5000 Slice I/O module			
	Local Digital Input/Output	8 x Digital Input (Wet/Dry), 8 x Digital Output (Sink)		-	-			
	Serial Ports	2 x RS-232/422/485 (terminal)	1 x RS-48	2/422/485, 5 (terminal) us (terminal)	2 x RS-232/422/485 (DB9)			
	LAN Ports	2 x RJ-45, 10/100/1000 Mbps IEEE 802.3u 1000BASE-T		100/1000 Mbps 1000BASE-T	2 x RJ-45, 10/100/1000 Mbps IEEE 802.3u 1000BASE-T			
I/O Interfaces	USB	3 x USB ports, 1 x USB port	2 x US	B ports	4 x U	SB ports, 1 x interna	IUSB	
	Display	2 x DP 1.2	1 x F	1 x HDMI		1 x VGA, 1 x HDMI		
	Isolation	DI & DO & Serial Ports (2500Vcc)	CAN & Serial Port	t isolation (500Vpc)	-			
	Grounding Protection	Chassis grounding	Chassis grounding (common electrical ground with the board end)		Chassis grounding			

 $^{^{\}ast}$ 4MB only supported for CODESYS versions newer than SP18





PCI/PCIe EtherCAT Motion Control Cards











Model		PCI-1203	PCIE-1203I0	PCIE-1203L	PCIE-1203	PCM-26R1EC
Interfac	ce (Bus)	PCI	PCle	PCle	PCle	Mini PCIe (iDoor)
Ax	res	6/10/16/32	-	64	64	-
	PTP	V	-	V	V	-
Motion Function	LINE	V	-	V	V	-
MODIOTT UNCTION	Trajectory	V	-	-	V	-
	Synchronization	V	-	-	V	-
	General Purpose DI Channels	8	-	-	4	-
	General Purpose DO Channels	4	-	-	2	-
Local Motion I/O	Encoder In	-	-	-	2	-
LOCAL MOTION 1/O	MPG	-	-	-	1	-
	Compare Trigger	-	-	-	2	-
	Position Latch	-	-	-	2	-
I/O Evpanaios	Remote I/O		10	024-CH DI and 1024-CH D	0	
I/O Expansion	riemote I/O			128-CH AI and 128-CH AC		
Connectors		2 x RJ-45, D-sub 15	2 x RJ-45	2 x RJ-45	2 x RJ-45, D-sub 26	1 x RJ-45





EtherCAT Motion Controllers

AMAX-300 Series





Model AMAX-357-32AE AMAX-357-00AE AMAX-354-32AE SDK/IDE MotionNavi API MotionNavi De Software Software MotionNavi API MotionNavi De	ed		
AMAX-357-32AE AMAX-357-00AE AMAX-354-32AE SDK/IDE MotionNavi API MotionNavi De Software Language C/C++, C#, LabVIEW, VB.Net Advantech B/	ARM-Based		
Software Language C/C++, C#, LabVIEW, VB.Net Advantech B/	AMAX-354-00AE		
Language C/C++, C#, LabVIEW, VB.Net Advantech B/	esigner		
CPU Atom®x6413E, 4C, 1.5GHz Cortex As	Advantech BASIC		
	49		
USB 2 -	-		
Serial	-		
System - 1			
Ethernet LAN 2 x RJ-45 1 x RJ-45	1 x RJ-45		
Display 1 x HDMI -	-		
Port 1			
EtherCAT Axis 32 - 32	-		
I/O 1024-CH DI and 1024-CH DO, 128-CH AI and 128-CH AO	DO, 128-CH AI and 128-CH AO		
Local Expansion I/O Slice I/O AMAX-5000 Series I/O (Up to 8pcs)	ries I/O (Up to 8pcs)		
Dimensions W x H x D (mm) 48 x 100 x 70 34 x 100 x	< 70		





Infrastructure Modules











Model Description	AMAX-5001 2-ch Power Input with 4-ch Digital Input EtherCAT Slice I/O Module 24 V _{bc} ± 20%	AMAX-5074 EtherCAT Coupler with ID Switch Slice I/O Module	AMAX-5070 Modbus TCP Coupler with ID	AMAX-5072	AMAX-5079			
,	Digital Input EtherCAT Slice I/O Module		Modbus TCP Coupler with ID	EthanNet/ID Coupley with ID				
D D	24 V _{DC} ± 20%		Switch Slice I/O Module	Switch Slice I/O Module	EtherCAT Extension Slice I/O Module			
Power Requirement		$24 V_{DC} \pm 20\%$	$24~V_{DC}\pm20\%$	$24 V_{DC} \pm 20\%$				
Dual Power Input	Supported	Supported	Supported	Supported				
Max Current on Bus	(provid		2A AI/O modules or 20pcs DI/O mo	dules)	-			
Diagnosis Function			age for input 1&2 output on bus					
Input Channels	4-ch. (Digital Input)							
Rating	Wet Contact Rated voltage: 24 V _{DC} Logic level 1: 10~30 V _{DC} and Logic level 1: -30~-10 V _{DC} Logic level 0: -3~3 V _{DC}	-	-	-	-			
Input/Output Delay	From logic level 0 to 1: 4 ms From logic level 1 to 0: 4 ms							
Digital Filter	3 ms							
Function		Coupling EtherCAT I/O modules to 100 BASETX EtherCAT network	Coupling EtherCAT I/O modules to Modbus TCP network	Coupling EtherCAT I/O modules to EtherNet/IP network	-			
Cable	_							
Distance Between Stations			Max. 100 m (100BASETX)				
Bus Interface		2 x RJ-45 (1 x Input, 1 x Output)	2 x RJ-45 (1 x Input, 1 x Output)	2 x RJ-45 (1 x Input, 1 x Output)	1 x RJ-45			
LED Indicator		PWR, RUN / ERROR,	, Power Diagnosis LED		-			
Interface	100Mbps	EtherCAT	Modbus TCP	EtherNet/IP	100Mbps EtherCAT			
Power Consumption	2W @ 24Vpc	2.5W @ 24V _{DC}	3W @ 24V _{DC}	3W @ 24V _{DC}	No power from bus			
Isolation	2,000 V _{DC}		LAN Port	1,500 V _{DC}				
Weight (Net)	Approx. 84 g	Approx. 97 g	Approx. 167 g	Approx. 167 g	Approx. 71 g			
Dimensions (W x H x D)	12 x 106 x 95 mm	27 x 106 x 95 mm	29 x 106 x 95 mm	29 x 106 x 95 mm	27 x 106 x 95 mm			
Certification			CE, FCC class A, cTUVus					
Operating Temperature			-25 ~ 60°C (-14 ~ 140°F)					
Storage Temperature	3		-40 ~ 85°C (-40 ~ 185 °F)					
Relative Humidity		95% RH @ 40°C, non-condensing						





EtherCAT Digital I/O Modules















Model	AMAX-5051	AMAX-5052	AMAX-5056	AMAX-5057	AMAX-5056S0	AMAX-5057S0	AMAX-5060
Description	8-ch Digital Input EtherCAT Slice I/O Module	16-ch Digital Input EtherCAT Slice I/O Module	8-ch Sink-type Digital Output EtherCAT Slice I/O Module	16-ch Sink-type Digital Output EtherCAT Slice I/O Module	8-ch Source-type Digital Output EtherCAT Slice I/O Module	16-ch Source- type Digital Output EtherCAT Slice I/O Module	4-ch Relay with 2-ch Digital Input EtherCAT Slice I/O Module
Input Channels	8-ch	16-ch	-	-	-	-	2-ch
Output Channels	-	-	8-ch	16-ch	8-ch	16-ch	4-ch (Relay)
Rating	Dry Contact Logic level 1: close to Iso.GND Logic level 0: open Wet Contact Rated voltage: 24 Vpc Logic level 1: 10~30 Vpc and -30~-10 Vpc Logic level 0: -3~3 Vpc Typical Input Current Logic level 1: 1.3mA~4.3mA (10V~30V)		10~30 V _{DC}		Rated Voltage 10~30 V _{DC} Rated Current Output Logic level 1: 0.5 A Logic level 0: 10 μ (leakage current)	Relay Type: Form A (SPST) Contact Rating: 250 VAC @ 5 A, 30 V _{DC} @ 5 A Breakdown Voltage: 500 VAC (50/60 Hz) Wet contact Rated Voltage: 24 V _{DC} Logic level 1: 10~30 V _{DC} Logic level 0: 0~3 V _{DC}	
Input/Output Delay	From logic level 0 to 1: 4 ms From logic level 1 to 0: 4 ms		From logic level 0 to 1: 10 µs From logic level 1 to 0: 100 µs		From logic level 0 to 1: 150 µs From logic level 1 to 0: 2 ms		Relay Turn on delay: 6 ms Turn off delay: 3.5 ms Switch delay: 9.5 ms Digital Input Logic level from 0 to 1: 6 µs Logic level from 1 to 0: 45 µs
Digital Filter	3 ms	3 ms	-	-	-	-	Selectable
LED Indicator			PWR	, RUN, ERROR, DI/O	status		
Interface				100Mbps EtherCAT			
Power Consumption	2W @ 24V _{DC}	2W @ 24V _{DC}	2W @ 24V _{DC}	2.5W @ 24V _{DC}	2W @ 24V _{DC}	2.5W @ 24V _{DC}	2.5W @ 24V _{DC}
Isolation				2,000 Vpc			
Weight (Net)	Approx. 81 g	Approx. 80 g	Approx. 80 g	Approx. 80 g	Approx. 80 g	Approx. 81 g	Approx. 92 g
Dimensions (W x H x D)	12 x 106 x 95 mm	12 x 106 x 95 mm	12 x 106 x 95 mm	12 x 106 x 95 mm	12 x 106 x 95 mm	12 x 106 x 95 mm	12 x 106 x 95 mm
Certification	CE, FCC class A, cTUVus						
Operating Temperature							-20 ~ 55°C (-4 ~ 131°F)
Storage Temperature	-40 ~ 85°C (-40 ~ 185 °F)						
Relative Humidity	95% RH @ 40°C, non-condensing						





EtherCAT Analog and Temperature I/O Modules













	No.	gar.	(Special Control of Co	Name.	See.	Sea.	
		Analog	Module		Temperati	ıre Module	
Model	AMAX-5017C	AMAX-5017V	AMAX-5017H	AMAX-5024	AMAX-5015	AMAX-5018	
Description	6-ch Current Analog Input EtherCAT Slice I/O Module	6-ch Voltage Analog Input EtherCAT Slice I/O Module	4-ch High Speed Analog Input EtherCAT Slice I/O Module	4-ch Analog Output EtherCAT Slice I/O Module	4-ch RTD Input EtherCAT Slice I/O Module	6-ch Thermocouple Input EtherCAT Slice I/O Module	
Input Channels	6-ch. (Differential)	6-ch. (Differential)	4-ch. (Differential)	-	4-ch. (2 or 3 wire)	6-ch.	
Output Channels	-	-	-	4-ch.	-	-	
Input Type	mA	V, mV	V, mA	V, mA	-	V, mV	
Input/Output Range	±20 mA, 0 ~ 20 mA, 4 ~ 20 mA	±150 mV, ±500 mV, ±1 V, ±5 V, ±10 V	±10 V, 0~10 V 0~20 mA	0~5 V, 0~10 V, ±5 V, ±10 V, 4~20 mA, 0~20 mA	0 ~ 65535 (Pt 100, Pt 1000, Balco 500, Ni 518)	±50 mV, ±100 mV, ±500 mV, ±1 V, ±2.5 V, 0 ~ 65535 (Type J 0~760°C, Type K 0~1370°C, Type T -100~400°C, Type B 500~1750°C, Type B 500~1750°C, Type B 500~1750°C, Type B 500~1800°C, Type N -200~1300°C)	
Input Impedance	>120 Ω	>1 MΩ	800 K Ω (V) 500 Ω (mA)	-	>10 MΩ	>2 MΩ	
Resolution	16-bit ±0.2% FSR accuracy @25°C	16-bit ±0.1% FSR accuracy @25°C	Voltage: 16-bit ±0.1% FSR accuracy @25°C Current: 16-bit ±0.2% FSR accuracy @25°C	16-bit ±0.01% FSR accuracy @25°C	16-bit ±0.1% FSR accuracy @25°C	16-bit ±0.1% FSR accuracy @25°C	
Sample Rate	100 sample/s (per channel)	100 sample/s (per channel)	10k sample/s (per channel)	-	100 sample/s (per channel)	100 sample/s (per channel)	
Burn-Out Detection	Supported	-	-	Supported	Supported	Supported	
Slew Rate	-	-	-	Selectable	-	-	
Current Load Resistor	-	-	-	Max. 500 Ω	-	-	
Voltage Load Resistor	-	-	-	Min. 1 KΩ	-	-	
LED Indicator			PWR, RUN	N, ERROR			
Interface			100Mbps	EtherCAT			
Power Consumption	2W @ 24Vpc	2W @ 24Vpc	2.5W @ 24Vpc	3.5W @ 24Vpc	2W @ 24Vpc	2W @ 24Vpc	
Isolation			2,000) V _{DC}			
Weight (Net)	Approx. 82 g	Approx. 82 g	Approx. 87 g	Approx. 86 g	Approx. 82 g	Approx. 87 g	
Dimensions (W x H x D)			12 x 106	x 95 mm			
Certification			CE, FCC clas	s A, cTUVus			
Operating Temperature			-25 ~ 60°C (-	-14 ~ 140°F)			
Storage Temperature			-40 ~ 85°C (-	-40 ~ 185°F)			
Relative Humidity			95% RH @ 40°C,	non-condensing			





EtherCAT Timestamped Digital Input and Output I/O Modules





Model	AMAX	-5051T	AMAX-5056T			
Description	8-ch Digital Input (2-ch Timesta EtherCAT Slic	ump & 6-ch without Timestamp) ce IO Module	2-ch Sink-type Digital Output Timestamp EtherCAT Slice IO Module			
Input Channels	2-ch. (Timestamp)	6-ch.	-			
Output Channels	-	-	2-ch. (Timestamp)			
Rating	Wet Contact Logic level 1: 11~30 V _{DC} Logic level 0: -3~5 V _{DC} (similar to EN 61131-2, type 3)	Dry Contact Logic level 1: Close GND Logic level 0: Open Wet Contact Logic level 1: 11~30 Vpc Logic level 0: -3~5 Vpc (similar to EN 61131-2, type 3)	Rated Voltage 10~30 Vpc Rated Current Output Logic level 1: 0.3 A per channel Logic level 0: 25 μA per channel (leakage current)			
Input/Output Delay	< 0.5 µs < 10 µs		< 0.5 µs			
Resolution Timestamp	1 ns -		1 ns			
DI Latch / DO Sync	Rising Edge & Falling Edge DI Latch	N/A	DO Sync.			
LED Indicator	PWR, RUN, EF	RROR, DI status	PWR, RUN, ERROR, DO status			
Interface		100Mbps	EtherCAT			
Power Consumption		2W @	24V _{DC}			
Isolation		2,000	0 V _{DC}			
Weight (Net)	Appro:	x. 80 g	Approx. 79 g			
Dimensions (W x H x D)	12 x 106 x 95 mm					
Certification	CE, FCC class A, cTUVus					
Operating Temperature	-25 ~ 60°C (-14 ~ 140°F)					
Storage Temperature	-40 ~ 85°C (-40 ~ 185°F)					
Relative Humidity	95% RH @ 40°C, non-condensing					





EtherCAT Counter, Encoder, PWM, and Serial Communication I/O Modules











	J##				
Model	AMAX-5080	AMAX-5081	AMAX-5082	AMAX-5086	AMAX-5090
Description	2-ch 24V HTL Incremental Encoder/Counter EtherCAT Slice I/O Module	1-ch TTL/RS-422 Incre- mental Encoder/Counter EtherCAT Slice I/O Module	1-ch SSI Absolute Encoder EtherCAT Slice I/O Module	2-ch PWM with 2-ch Digital Input EtherCAT Slice I/O Module	1-port Isolated RS- 232/422/485 Communication EtherCAT Slice I/O Module
Encoder Type	Incremental	Incremental	Absolute	-	-
Input/ Output Channels	2-ch.	1-ch.	1-ch.	2-ch PWM Output, 2-ch DI Input	1-ch Serial Port
Counting Range	32-bits	32-bits	ST: 0~16-bits, MT: 0~16-bits	-	-
Function	Encoder x4 Pulse/ Dir. Features: Overflow/underflow detection and reload counter Latch counter value Reset counter value Set counter value Counter frequency measurement Input Filter	Position Measure - Pulse/Dir. Position Measure - CW/CCW Position Measure - Pulse/Gate	Counter Mode SSI signal with Binary or Gray code Features Latch Counter Value Compare trigger Output *2	PWM Maximum Output Current 0.5 A Duty Cycle 0 ~ 100% Load Type Ohmic, Inductive, Lamp Load Resolution Up to 300 Hz: 15 bits Up to 600 Hz: 14 bits Up to 600 Hz: 13 bits Up to 1.2 kHz: 13 bits Up to 2.4 kHz: 12 bits Up to 4.8 kHz: 11 bits Up to 9.6 kHz: 10 bits Up to 19.2 kHz: 9 bits	RTU Data Transfer Channels
Auxiliary I/O	-	Digital Input (Latch) x 1 Digital Output (Pulse) x 1, 5V TTL	Digital Input (Latch) x 1 Digital Output (Source) x 2, 10 ~ 30V _{DC} , 0.3A	Digital Input x 2 Wet contact Rated Load Voltage: 24 V _{DC} Logic level 1: 10~30 V _{DC} Logic level 0: 0~3 V _{DC} Input Delay From logic level 0 to 1: 25 µs From logic level 1 to 0: 45 µs	-
Encoder Power Supply	-	5 V, 100 mA	+12 V, 80 mA	24 V _{DC} , 1A (Require External Power Input)	-
Signal Input	Logic level 0: $0~5~V_{DC}$ Logic level 1: $11~30~V_{DC}$	5V single-ended RS-422 differential	RS-422 Differential	-	RS-232/422/485, Modbus RTU
Input/Output Frequency	1 MHz x 4	10 MHz x 4	2 MHz (Selectable)	Output 1 ~ 125KHz	1,200 ~ 115,200 bps
LED Indicator	PWR, RUN / ERROR, A+, A-, B+, B-, Z+, Z-, L+, L-	PWR, RUN / ERROR, A, B, Z, IN, OUT	PWR, RUN/ERROR, CLK, Data, DO0, DO1, L	PWR, RUN/ERROR PWM1, PWM2, DI1, DI2	PWR, RUN/ERROR TxD, RxD
Interface			100Mbps EtherCAT		
Power Consumption	2W @ 24V _{DC}	3W @ 24V _{DC}	3W @ 24V _{DC}	3W @ 24V _{DC}	2W @ 24V _{DC}
Isolation			2,000 V _{DC}		
Weight (Net)	Approx. 78 g	Approx. 92 g	Approx. 92 g	Approx. 80 g	Approx. 80 g
Dimensions (W x H x D)	12 x 106 x 95 mm	12 x 106 x 95 mm	12 x 106 x 95 mm	12 x 106 x 95 mm	12 x 106 x 95 mm
Certification			CE, FCC class A, cTUVus		
Operating Temperature	-25 ~ 60°C (-14 ~ 140°F)	-25 ~ 45°C (-14 ~ 113°F)	-25 ~ 55°C (-14 ~ 131°F)	-25 ~ 60°C (-14 ~ 140°F)
Storage Temperature			-40 ~ 85°C (-40 ~ 185°F)		
Relative Humidity		98	5% RH @ 40°C, non-condensi	ng	





PCle Expansion Modules

AMAX-5000 Series













						0		
Model	AMAX-5400E	AMAX-5410	AMAX-5410P	AMAX-5490	AMAX-5495	AMAX-5493M		
Description	Mini PCIe Card Expansion Module	2-port GigE Vision Frame Grabber Module	2-port PoE Vision Frame Grabber Module	2-port Isolated RS-232/422/485 Communication Module	2-Port CAN Module	1-port PROFIBUS DP Master Module		
Communication	Mini PCI Card Interface Full size mini PCI express 2.0 SIM card slot Nano SIM card Antenna 2x SMA hole on the top and bottom	IEEE 802.3u, IEEE 802.3ab, IEEE 802.3x, IEEE 802.3af Speed 10/100/1000 Mbps No. of Ports 2 Gigabit Ethernet Media Access Control (MAC)	Ethernet Compatibility IEEE 802.3, IEEE 802.3u, IEEE 802.3ab, IEEE 802.3af Speed 10/100/1000 Mbps No. of Ports 2 Gigabit Ethernet Media Access Control (MAC) and physical layer (PHY) ports. Input Voltage 24 Voc direct from AMAX-5000 controller Output PoE Power 48 Voc PoE Power output, 15.4W per port, total Max. 20W	RS-422: Tx+, Tx-, Rx+, RX	CAN Protocol CAN2.0 AB Max. Speed 1Mbit/s Signal Support CAN_H, CAN_L	PROFIBUS DP Controller Hilscher netX100 Protocol PROFIBUS DP V1 Signal interface Iso. RS-485, RxD/TxD-P, RxD/TxD-N Speed 9.6 kbps ~ 12 Mbps		
LED Indicator		PWR, Standby		PWR, Standby, T	X1, RX1, TX2, RX2	PWR, Standby		
Enclosure			Aluminum A	Alloy housing				
Interface	PCle x1	-	-	PCle x1	-	PCle x1		
Power Consumption	0.5W@24V _{DC}	2.5W@24V _{DC}	2.5W@24V _{DC}	2W@24V _{DC}	3W@24V _{DC}	3W@24V _{DC}		
Isolation				-				
Weight (Net)	Approx. 189 g	Approx. 195 g	Approx. 235 g	Approx. 200 g	Approx. 199 g	Approx. 199 g		
Certification	CE, FCC class A							
Operating Temperature		-10 ~ 60°C (14 ~ 140°F)						
Storage Temperature				85°C 185°F)				
Relative Humidity			95% RH @ 40°C	, non-condensing				





AMAX-4800 Remote I/O Modules

Digital I/O Modules











IV	Model AMAX-4830		AMAX-4830S0	AMAX-4833	AMAX-4834	AMAX-4856		
Description		16-ch Isolated Digital Input and 16-ch Isolated Digital Output (Sink) EtherCAT Remote I/O Module	16-ch Isolated Digital Input and 16-ch Isolated Digital Output (Source) EtherCAT Remote I/O Module	32-ch Isolated Digital Input EtherCAT Remote I/O Module	32-ch Isolated Digital Output (Sink) EtherCAT Remote I/O Module	32-ch Isolated Digital Input and 32-ch Isolated Digital Output (Sink) EtherCAT Remote I/O Module		
	Input Channels	16-	ch.	32-ch.	-	32-ch.		
	Output Channels	16-	ch.	-	32-ch.	32-ch.		
I/O	Digital Input	Input Voltage Logic 0: 3 Vpc max. Logic 1: 10 ~ 30 Vpc Load Voltage 5 ~ 40 Vpc Load Current 350 mA/ch (sink) @ 25°C 250 mA/ch (sink) @ 60°C Opto-Isolator Response Time 100 µs		Input Voltage Logic 0: 3 V _{DC} max. Logic 1: 10 ~ 30 V _{DC}	-	Input Voltage Logic 0: 3 Vpc max. Logic 1: 10 ~ 30 Vpc		
	Digital Output			-	Load Voltage 5 ~ 40 V _{DC} Load Current 350 mA/ch (sink) @ 25°C 250 mA/ch (sink) @ 60°C Opto-Isolator Response Time 100 µs			
	LED Indicator							
	Interface			100Mbps EtherCAT	therCAT			
	Power			85 mA @ 24 Vpc (Typical)				
	Consumption		110 mA @ 2	` ′		130 mA @ 24 Vpc (Max)		
General	Isolation			2,500 V _{DC} (IO)				
	Weight (Net)		Approx	250 g	Approx. 350 g			
	Dimensions (W x H x D)		120 x 120) x 40 mm	168 x 120 x 40 mm			
	Certification	CE, FCC Class A						
	Operating Temperature	-20 ~ 60°C (-4 ~ 140°F)						
Environment	Storage Temperature			-40 ~ 70°C (-40 ~ 158 °F)				
	Relative Humidity		5-	~ 95% RH @ 40°C, non-condensin	g			

Digital Input + Relay Output Modules



IV	lodel	AMAX-4862
Des	cription	16-ch IDI & 16-ch Relay EtherCAT Remote I/O module
	Input Channels	16-ch.
	Output Channels	16-ch.
I/O	Digital Output	Relay Type Form A Contact Rating (resistive) 2A @ 250 VAC, 2A @ 30 Voc Max. Switching Power 500VAC, 60W Max. Switching Voltage 270 VAC, 125 Voc Resistance 30mC max. Operating Time Max. 10 ms Releasing Time Max. 5 ms Life Expectancy Mechanical 2 x 107 ops. at no load. Electrical 3 x 104 ops. @2A/250VAC
	LED Indicator	PWR, RUN, ERROR
	Interface	100Mbps EtherCAT
	Power	85 mA @ 24 V _{DC} (Typical)
	Consumption	130 mA @ 24 Vpc (Max)
General	Isolation	2,500 V₀c (I/O)
	Weight (Net)	Approx. 350 g
	Dimensions (W x H x D)	168 x 120 x 40 mm
	Certification	CE, FCC class A
	Operating Temperature	-20 ~ 60°C (-4 ~ 140°F)
Environment	Storage Temperature	-40 ~ 70°C (-40 ~ 158°F)
	Relative Humidity	5~ 95% RH @ 40°C, non-condensing





AMAX-4800 Remote I/O Modules

Analog I/O Modules





	Model	AMAX-4817	AMAX-4820			
Description		8-ch, 16-bit Isolated Analog Input EtherCAT Remote I/O Module	4-ch, 16-bit Isolated Analog Output EtherCAT Remote I/O Module			
VO	Input Channels	8-ch.	-			
	Output Channels	-	4-ch.			
	Input/Output Type	V	V, mA			
	Input Impedance	120 Ω	-			
	Common Voltage Range	±275V	-			
	Input/Output Range	±10 V, 0~10 V	0~5 V, 0~10 V, ±5 V, ±10 V, 4~20 mA, 0~20 mA			
		16-bit with ±0.1%	16-bit with ±0.1%			
	Resolution	FSR accuracy @25°C	FSR accuracy @25°C			
	Sample Rate	10k sample/s (per channel)	10k sample/s (per channel)			
	Bandwidth (-3dB)	1.375 kHz/ch	1.375 kHz/ch			
	Current Load Resistor	-	< 625 Ω			
	Voltage Load Resistor	-	> 1 kΩ			
	LED Indicator	PWR, RUN, ERROR				
General	Interface	100Mbps EtherCAT				
	Davis Organization	160 mA @ 24 V _{DC} (Typical)	160 mA @ 24 V _{bc} (Typical)			
	Power Consumption	190 mA @ 24 Vpc (Max)	190 mA @ 24 Vpc (Max)			
	Isolation	2,500 V	/ _{DC} (I/O)			
	Weight (Net)	Approx. 250 g	Approx. 350 g			
	Dimensions (W x H x D)	120 x 120 x 40 mm				
	Certification	CE, FCC class A				
Environment	Operating Temperature	-20 ~ 60°C (-4 ~ 140°F)				
	Storage Temperature	-40 ~ 70°C (-40 ~ 158°F)				
	Relative Humidity	5~ 95% RH @ 40°C, non-condensing				

Infrastructure Modules



Model		AMAX-4870			
Description		6-port EtherCAT Junction Module			
EtherCAT Junction	Ports	1 x Inport, 5 x Outports			
	Cable	Ethernet CAT 5E			
General	LED Indicator	PWR, RUN, ERROR			
	Interface	100Mbps EtherCAT			
	Power Consumption	140 mA @ 24 Voc (Typical)			
General		190 mA @ 24 V _{oc} (Max)			
	Weight (Net)	Approx. 250 g			
	Dimensions (W x H x D)	120 x 120 x 40 mm			
Environment	Certification	-20 ~ 60°C (-4 ~ 140°F)			
	Storage Temperature	-40 ~ 70°C (-40 ~ 158°F)			
	Relative Humidity	5~ 95% RH @ 40°C, non-condensing			





EtherCAT Control I/O Solutions Enhance the Performance and Efficiency of Wire Winding Machines

Advantech's EtherCAT Control I/O Solution brings excellent performance and flexibility to electric wire winding machines. With efficient positioning control, remote I/O management, and convenient diagnostic tools, this solution enables wire winding machines to easily adapt to various application scenarios, improving production efficiency while ensuring product quality and stability.

Project Requirements

In modern industry, electric wire winding machines play a critical role, primarily used for winding in the manufacturing of electrical motors, transformers, inductors, and reactors, among other equipment. These winding machines are also widely employed in various wire winding, welding, and bonding processes. **To enhance production efficiency and ensure product quality, customers require an efficient and precise positioning control system**.

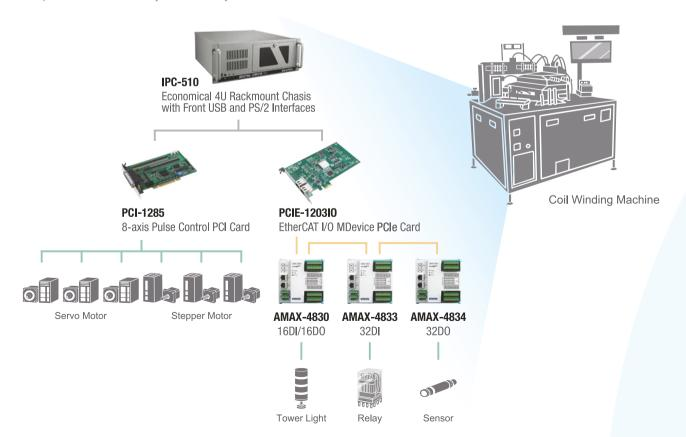
System Description

For precise positioning control, we integrated the **PCI-1285 8-axis motion control card**, connecting the winding machine to pulse-type servo/stepper motors. Traditional I/O control methods consume space and complicate troubleshooting. Thus, we sought a **remote I/O control solution** for strategic device distribution, reducing wiring complexity and improving equipment maintenance.

Solution Description

To meet customer needs, Advantech offers an efficient EtherCAT control I/O solution known for high-speed transmission and real-time performance. This advanced protocol ensures synchronized data exchange for precise winding machine control during high-speed movements, enhancing production efficiency.

The PCIE-1203IO EtherCAT I/O MDevice PCIe card facilitates remote I/O control, strategically placing I/O devices on the winding machine through the EtherCAT network. This saves space, reduces wiring complexity, and includes diagnostic tools for EtherCAT communication monitoring. This streamlines issue identification, cuts troubleshooting time, boosts equipment throughput, and enhances production line stability and reliability.







High-Performance Solution with EtherCAT System Improves Precision and Efficiency in EDM Machines

Advantech's EtherCAT technology solution provides robust support for the upgrade and transformation of EDM (Electrical Discharge Machining) machines. By offering **high-performance real-time transmission**, **low latency features**, **and flexible topology configurations**, this advanced system ensures accuracy, efficiency, and reliability in the machining process. It helps manufacturers maintain a competitive edge in a highly competitive market.

Project Requirements

Electrical Discharge Machining (EDM) is a non-traditional metal manufacturing process that involves shaping materials using sparks generated by electrical discharges. This technology is widely used for cutting, drilling, and engraving metal workpieces and other products. For mechanical manufacturers, transforming and upgrading equipment is a necessary step to improve manufacturing precision and optimize equipment structures.

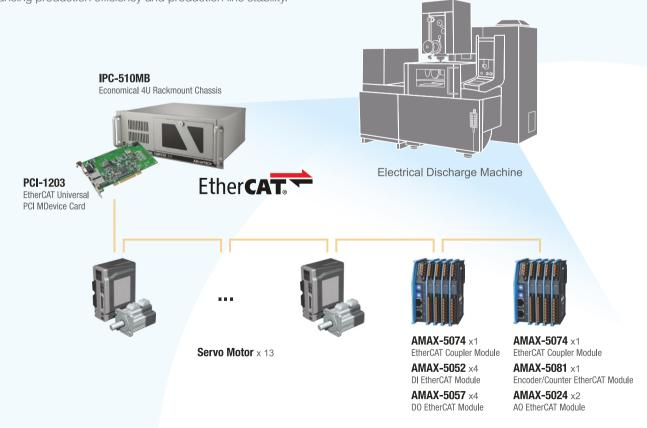
System Description

To meet this requirement, Advantech provides a high-performance industrial fieldbus system based on EtherCAT technology. The system includes the PCI-1203 MDevice card and the AMAX-5000 Slice I/O modules. EtherCAT's real-time transmission and low latency capabilities ensure that the output signals match the machining trajectory perfectly. Additionally, its topological flexibility accelerates the deployment of wiring and speeds up on-site troubleshooting.

Solution Description

Advantech's EtherCAT solution provides a range of advantages for electrical discharge machining (EDM) machines. Firstly, **EtherCAT's high-performance real-time transmission ensures fast feedback of control signals, guaranteeing precision and stability in the machining process**. This is crucial for precise cutting and engraving of metal materials, leading to improved product quality and reduced manufacturing defects.

Secondly, the use of the PCI-1203 I/O MDevice card and AMAX-5000 Slice I/O modules gives the entire system exceptional topological flexibility. The ability to configure and wire various I/O devices flexibly saves space and simplifies equipment construction. Simultaneously, on-site troubleshooting becomes more efficient, reducing maintenance and repair times significantly and further enhancing production efficiency and production line stability.







EtherCAT Solution Boosts Precise Control and Efficiency in High-Speed LED Sorting Processes

In this case, **the torque limit table significantly reduces the equipment's motion cycle time** (0.15 seconds per chip, achieving up to 24,000 chips per hour). PT/PVT functionality allows user-defined S-curve profiles based on machine characteristics and vibration suppression. Additionally, **PCI-1203 supports synchronized control of up to 13 axes**. Advantech's **SoftMotion API** enables efficient development of all machine behaviors, ensuring robust control, precision, and efficiency in high-speed dispensing processes.

Project Requirements

In the later LED sorting stage, blue tape removal from the LED chip bottoms is essential. The bottom pins need repositioning onto the top film for upper nozzle removal. High-speed motion can cause excessive upper pin force, risking LED chip damage. **To expedite the process, the swing arm must move rapidly, including quick acceleration and deceleration**. Many machines lower speed to withstand these vibrations, but this extends the picking cycle time.

System Description

In such high-speed applications, to ensure that the rapid sorting process does not damage the LED chips, **the PCI-1203 provides a torque limit table feature**. The preconfigured torque limit table provides the maximum torque parameters for each position, and the maximum torque value is sent to the servo drive for each cycle. Additionally, the PCI-1203 also offers **PT/PVT** functionality, which provides smooth and continuous motion trajectories and acceleration.

Solution Description

Designing precision machining machines requires selecting the right components. The PCI-1203 is a 2-port EtherCAT PCI universal card, serving as a plug-and-play EtherCAT development platform for PC-based industrial automation. It offers extremely short cycle times for motion and I/O applications, supporting up to 32 servo motors. **The PCI-1203 ensures real-time, high-precision capabilities**.

Advantech's motion controllers share a common Motion API framework, offering a unified user interface and graphical development tools. The AMAX-4833/34 is an industrial EtherCAT SubDevice with 32 digital inputs and outputs, compact design, DIN Rail mounting, European terminal blocks, and LED indicators for easy maintenance. All digital input channels are protected with 2500 V_{DC} isolation.







Integration of EtherCAT Solution for High-Performance and High-Precision IC Packaging Machines

Advantech's EtherCAT technology solution provides robust support for the upgrade and transformation of EDM (Electrical Discharge Machining) machines. By offering **high-performance real-time transmission**, **low latency features**, **and flexible topology configurations**, this advanced system ensures accuracy, efficiency, and reliability in the machining process. It helps manufacturers maintain a competitive edge in a highly competitive market.

Project Requirements

In this scenario, the PCI-1203 achieves synchronized control for 31 motors, including 2-axis gantry control, alongside dependable I/O control. The AMAX-3285IO connects the EtherCAT master device to pulse-type servo/stepper motors, delivering high-speed compare triggering and position latching. Advantech provides a powerful SoftMotion API, versatile visual products, and efficient computing platforms to meet rapid development needs.

System Description


With semiconductor product diversity, back-end processing must consolidate tasks into single machines, reducing equipment variety and shortening production cycles. Integrated machines require higher speeds and optical inspections for error reduction and cost savings. **Space constraints necessitate efficient control setup, impacting setup time, costs, and maintenance**. Multi-axis synchronized motion control with optical inspection enables integrated applications in semiconductor manufacturing, from laser marking to inspection and packaging.

Solution Description

In precision machining equipment design, component choice is critical. **The PCI-1203**, a **2-port EtherCAT PCI card**, **offers a plug-and-play solution for PC-based industrial automation**. It autonomously executes the EtherCAT protocol, handling two EtherCAT networks with short cycle times, suitable for motion and pure I/O applications. EtherCAT motion ports feature sub-500 µs cycle times, connecting up to 32 servo motors, while fast I/O ports support sub-250 µs cycle times for real-time, high-precision capabilities.

The AMAX-3285IO, an 8-axis EtherCAT motion SubDevice module, connects to pulse-type servo/stepper motors, providing high-speed comparison triggering and position latch functions. It integrates seamlessly into an EtherCAT network under Advantech's EtherCAT master PCI-1203 control. With a horizontally mounted open design and on-board interface connectors, it conveniently connects to Mitsubishi J3/J4, Yaskawa Sigma V/7, and Panasonic A4/A5 servo motors via transmission cables to the servo drives.

AMAX-4856 is a compact 32DI/32DO industrial EtherCAT SubDevice module with the EtherCAT protocol. Its small size and DIN rail mounting kit simplify installation in control cabinets. Featuring European terminal blocks and LED indicator lights for maintenance and system setup, all digital input channels are safeguarded with 2500 V_{DC} isolation. Advantech designs and tests its EtherCAT devices for noise immunity, making AMAX-4856 an excellent choice for industrial automation setups, providing fast, precise data transmission and effortless remote configuration.







Comprehensive EtherCAT Control Solution Enhances Precision Printing Quality and Efficiency

Advantech provides a complete control solution for screen printing machine manufacturers, implementing a phased approach for the migration process. The first step involves replacing the EtherCAT I/O system, with compatibility testing to ensure it works alongside the customer's existing XFC system. The AMAX-5000 series from Advantech not only seamlessly integrates with the customer's control system but also offers superior performance compared to the previous solution. The robust technical support provided to customers plays a key role in the successful transition.

Project Requirements

The customer is a prominent Taiwanese screen printing machine manufacturer, specializing in high-speed automatic cylindrical screen printing equipment. They sought a dependable EtherCAT I/O system to replace their existing setup, aiming for compatibility with Beckhoff's XFC architecture. The customer opted for Advantech due to **the suitability of the AMAX-5000 series, featuring timestamp and encoder modules**, and the robust technical support provided.

System Description

The customer's screen printing machine requires **precise control**, **accurate positioning**, **and the seamless integration of the I/O system with various components** such as doctor blades, paper sensors, and encoders to improve print quality and productivity. Since a complete control system replacement is time-consuming, the initial focus was on upgrading the existing I/O system. Advantech successfully integrated the AMAX-5000 I/O system to meet these requirements.

Solution Description

In a control system based on EtherCAT distributed architecture, various motors and sensors are interconnected via EtherCAT for precise position data and control output through EtherCAT I/O. To ensure printing precision, Advantech integrated the **AMAX-5051T timestamp DI module**, which accurately determines paper feeding timing and converts it to positional data. This information is then utilized by the **AMAX-5081 encoder module** to precisely trigger the doctor blade. Ink distribution is initiated through the **AMAX-5056T timestamp DO module**. The system's remarkable 1 ns-level precise timestamping guarantees fast and accurate machine control, resulting in high-quality printing. The addition of a 10 MHz encoder reading further enhances response times, maximizing machine productivity and efficiency.

The AMAX-5000 series, serving as standard EtherCAT SubDevices, smoothly integrated into the customer's existing EtherCAT master system with the assistance of Advantech's technical support. These EtherCAT slice I/O modules feature a compact form factor similar to the previous I/O solution. Following customer testing, the AMAX-5000 system effectively replaced the original solution, resulting in enhanced print quality.







Smart Factory Control Solution Facilitates Smart Manufacturing Transformation for Zinc Alloy Faucet Manufacturer

A global leader in zinc alloy faucet component manufacturing achieved a successful transformation into intelligent manufacturing using Advantech's AMAX-5000 control system. This solution offered a flexible control architecture that seamlessly integrated with existing controllers and robotic arms, delivering real-time execution status feedback and substantially enhancing production efficiency. Besides space savings, the solution provided significant competitive advantages in intelligent manufacturing, supported by effective training and assistance.

Project Requirements

In recent years, one of the world's largest manufacturers of zinc alloy faucet components invested significantly to establish an intelligent factory in Taichung, Taiwan, marking a transition from an OEM to an ODM service provider. They sought a flexible control system that seamlessly integrated with existing controllers and robotic arms, offered real-time feedback to the management system, and fit within space constraints. To meet these needs, they selected Advantech's AMAX-5000 controller.

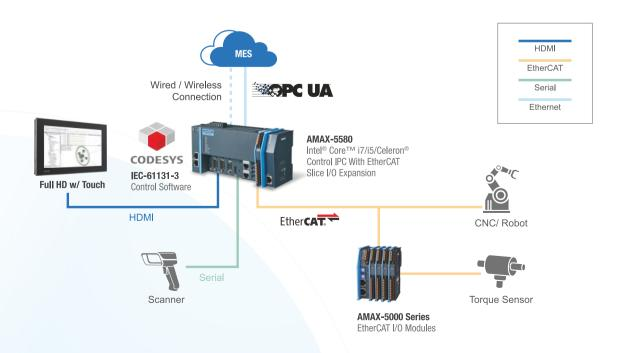
System Description

In traditional manufacturing, industrial PCs were space-intensive and lacked flexibility. Standard controllers couldn't meet the data and bandwidth requirements of smart factories. To overcome these challenges, the customer sought a new integrated control system that combined the advantages of PCs with flexible I/O expansion while seamlessly integrating with existing controllers. **This new architecture incorporated open-standard communication protocols like Fieldbus and EtherCAT, used the IEC-61131-3 Softlogic standard for control, and adopted open protocols like ODBC or OPC UA for upper-level communication.** This approach ensured independence from specific manufacturers and retained control of essential technologies.

Solution Description

The core controller in this system is the AMAX-5580, based on an EtherCAT distributed architecture with CODESYS Softlogic. It collects production data and communicates it to the central controller through local HMI and a web interface. The CODESYS RTE, the primary real-time control software, is embedded in the AMAX-5580.

Advantech provides additional software components for upstream communication and uses the AMAX-5000 EtherCAT slice I/O series for remote I/O expansion, which includes AMAX-5001, AMAX-5052, and AMAX-5056. Their extensive support ensures a smooth transition for the customer. Advantech offers comprehensive training for customers to quickly master CODESYS (IEC-61131-3 standard Softlogic) and provides sample solutions for testing, along with exclusive CODESYS training courses. The AMAX-5580 simplifies maintenance with its easy installation, plug-in terminal design, slide-in mechanism, and convenient component upgrades. It's also designed for future expandability, featuring PoE/USB 3.0 interfaces for potential optical vision inspection system upgrades.







Intelligent Logistics Control Solution: Optimizing AGV Forklift System Efficiency and Stability

As land and labor become more costly, enterprises are facing challenges for the development and profitability of warehousing and logistics management. Smart logistics systems are increasingly becoming the choice of large enterprises. **One of the key components of an AGV (Automated Guided Vehicle) logistics system is the stability of its control system and its connection with other key systems**, which is a crucial component to the efficiency, security, and stability of the overall logistics solution.

Project Requirements

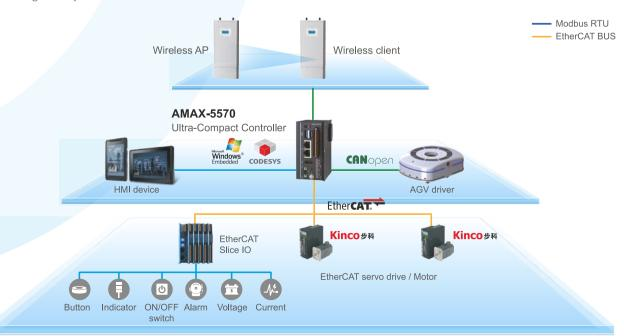
- The AGV forklift system needed EtherCAT bus to connect to the servo drives to control the extension of the forklift arm, and it also needed to support CAN bus to connect to the vehicle's power system. It also needed to connect to a wireless client through the serial port.
- The AGV system needed a powerful processing capability and an operating system for processing and computing the scheduling system path instructions, and a 3D interface display capability.
- The controller needed a compact low-voltage DC power supply and low power consumption to meet the body size and battery requirements.

System Description

- Controller: Integrated CODESYS-enabled controller AMAX-5570
- I/O Modules: AMAX-5000 EtherCAT plug-in I/O modules
- Control Software: CODESYS V3.5
- Operating System: Windows 7 64-bit

Solution Description

- AMAX-5570 supports EtherCAT, CAN bus, Modbus TCP, and serial interfaces, providing all necessary peripherals for AGV forklifts.
- It is compatible with both Windows environments and SoftPLC CODESYS real-time core, and its x86 processor enables various data and display functions.
- With dimensions of only 48.8 x 100 x 70 mm and a power supply range of 10-36VDC, it meets the requirements of AGV forklifts.
- Its embedded fanless design and rail mounting ensure stable, long-term system operation, enhancing the stability and efficiency of the overall logistics system.







3C Inspection Solution Integrating Motion Control, Machine Vision, and MES

The customer is a domestic company that specializes in AOI filter inspection algorithms, who, with the increase in market automation and intelligentization, needs a comprehensive AOI solution that includes materials storage, collection, inspection, sorting, and information which must be uploaded to a database and integrated with an MES.

Project Requirements

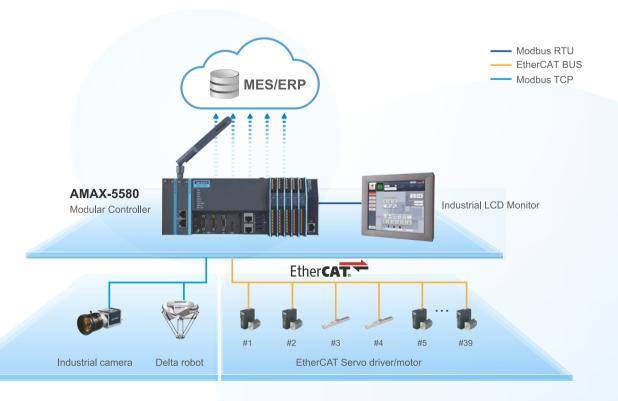
Currently, manufacturers in this market face a range of problems. Since multiple key processes such as motion control, visual inspection, and databases are involved, the realization of a filter inspection and control system requires industrial control computers and multiple PLCs. Programmers knowledgeable in two different programming languages are also necessary. Projects face delays due to due to time spent on integrating multiple systems. When there's a significant amount of communication between the controllers, it is necessary to sacrifice a portion of the equipment processing efficiency. At the same time, multiple controllers and large data transmission volumes also present hidden dangers that may reduce system stability and inspection accuracy.

System Description

- Hardware: As the main control system, AMAX-5580 controls the 39 servos and electric cylinders on site through EtherCAT, and the field sensor signals are accessed through distributed I/O;
- Software: CODESYS implements the motion control function and seamlessly connects with the C# program developed by the customer through shared memory, both of which run on the AMAX-5580;

Solution Description

- The split-core and sub-system architecture integrates the Windows core and the CODESYS real-time core while keeping each CPU independent of each other so that the Windows core does not affect the immediacy of the PLC core.
- The shared memory connects IT and OT seamlessly.
- The CODESYS programming method is flexible, making it suitable for PLC programmers and high-level language programmers. The whole system uses CODESYS and C# programming flexibly.
- Decentralized I/O and multiple communication interfaces are suitable for production lines and large equipment.



Regional Service & Customization Centers

China Kunshan 86-512-5777-5666

Taiwan

Taipei 886-2-7732-3399

Netherlands Eindhover

31-40-267-7000

Poland

Warsaw 00800-2426-8080

USA | Milpitas, CA 1-408-519-3800

Worldwide Offices

Λ	0	in	P	2	_	i	£	0
Н	5	Id	Г	d	C	1	"	C

Taiwan Toll Free 0800-777-111 886-2-7732-3399 Taipei 886-4-2372-5058 Taichung 886-7-392-3600 Kaohsiung

China

Toll Free 800-810-0345 86-10-6298-4346 Beijing Shanghai 86-21-3632-1616 86-755-8212-4222 Shenzhen Kunshan 86-512-5777-5666 Hong Kong 852-2720-5118

Asia Pacific

Japan Toll Free 0800-500-1055 Tokyo 81-3-6802-1021 81-6-6267-1887 Osaka 81-0800-500-1055 Nagoya 81-949-22-2890 Nogata

Korea

Toll Free 080-363-9494/5 Seoul 080-363-9494/5

Singapore

65-6442-1000 Singapore

Malaysia

Kuala Lumpur 60-3-7725-4188 60-4-537-9188 Penang

Thailand

Bangkok 66-02-2488306-9

Vietnam

Hanoi 84-24-3399-1155 Hochiminh 84-28-3836-5856

Indonesia

62-21-751-1939 Jakarta

Australia

Toll Free 1300-308-531 Melbourne 61-3-9797-0100

India

Bangalore 1-800-425-5070 Pune 91-94-2260-2349

Europe

Netherlands Eindhoven 31-40-267-7000 Breda 31-76-523-3100

Germany

Americas

United States

Toll Free 1-888-576-9668 Cincinnati 1-513-742-8895 1-408-519-3800 Milpitas 1-949-420-2500 Irvine

Vertrieb durch

AMC – Analytik & Messtechnik GmbH Chemnitz

Heinrich-Lorenz-Str. 55 09120 Chemnitz

E-Mail: info@amc-systeme.de

Tel.: +49/371/38388-0

Fax: +49/371/38388-99

Web: www.amc-systeme.de

Madrid 34-91-668-86-76 Sweden Stockholm 46-0-864-60-500

Poland

Warsaw 48-22-31-51-100

Russia

7-495-783-80-02 Moscow St. Petersburg 7-812-332-57-27

Czech Republic Ústí nad Orlicí

Ireland

Galway 353-91-792444

420-465-524-421

Middle East and Africa

Israel

Kadima-Zoran 072-2410527

Turkiye

90-212-222-0422 Istanbul Bursa 90-850-840-3995



AD\ANTECH | ÍAutomation Premier Partner





Please verify specifications before quoting. This guide is intended for reference purposes only.

All product specifications are subject to change without notice.

No part of this publication may be reproduced in any form or by any means, electronic, photocopying, recording or otherwise, without prior written permission of the publisher.

All brand and product names are trademarks or registered trademarks of their respective companies.

Advantech Co., Ltd. 2023

